University of Montana

ScholarWorks at University of Montana

Lady Griz Volleyball Programs, 1980-1993

Intercollegiate Athletics

10-19-1984

Lady Griz Volleyball Program, October 19-20, 1984

University of Montana (Missoula, Mont. : 1965-1994). Athletics Department

Follow this and additional works at: https://scholarworks.umt.edu/ladygrizvolleyball_programs Let us know how access to this document benefits you.

Recommended Citation

University of Montana (Missoula, Mont. : 1965-1994). Athletics Department, "Lady Griz Volleyball Program, October 19-20, 1984" (1984). *Lady Griz Volleyball Programs, 1980-1993*. 9. https://scholarworks.umt.edu/ladygrizvolleyball_programs/9

This Program is brought to you for free and open access by the Intercollegiate Athletics at ScholarWorks at University of Montana. It has been accepted for inclusion in Lady Griz Volleyball Programs, 1980-1993 by an authorized administrator of ScholarWorks at University of Montana. For more information, please contact scholarworks@mso.umt.edu.

1984 Glacier Invitational Volleyball Tournament

Friday, October 19 Saturday, October 20

University of Montana

Missoula, Montar Dahlberg Arena 25 c

FORMAT

POOL PLAY:

Teams	Time	Scores
Calgary vs. Montana	1 p.m., Friday	
Montana Tech vs. Santa Clara	3:30 p.m. Friday	
Calgary vs. Montana Tech	6:00 p.m., Friday	
Montana vs. Santa Clara	8:30 p.m., Friday	
Calgary vs. Santa Clara	10:30 a.m., Saturday	
Montana vs. Montana Tech	1:00 p.m., Saturday	

TEAM RESULTS IN POOL PLAY:

Team	W	L
Calgary		
Montana		
Montana Tech		
Santa Clara		

All matches best of 3 of 5.

International Tie-Breaking System.

(Third Place Team)

Consolation 6:00 p.m., Saturday

(Fourth Place Team)

(First Place Team)

Championship 8:30 p.m., Saturday

(Second Place Team)

University of Calgary

No.	Name	Pos.	Ht.	Yr.	Hometown
1	Reta Lichtenegger	S	5-6	Sr.	Calgary, Alta
2	Mona Foisie	H	5-10	Fr.	Calgary, Alta.
3	Karen Bergmann	S	5-7	So.	Calgary, Alta.
4	Maureen Gillette	H	5-11	Jr.	Calgary, Alta.
5	Christina Nezic	H	5-11	Fr.	Calgary, Alta
6	Karen Tourigny	H	5-10	So.	Calgary, Alta.
8	Bonnie McRae	H	5-11	Sr.	Calgary, Alta.
9	Kathleen Davis	H	5-9	So.	Calgary, Alta.
10	Lou Thomson	H	5-7	Sr.	Calgary, Alta
11	Candice Olson	H	5-11	Jr.	Calgary, Alta.
12	Christa Nicholson	Н	5-9	So.	Calgary, Alta.

S—Setter; H—Hitter Head Coach: Brad Kilb; Assistant Coach: Jack Cohen.

University of Montana

No.	Name	Pos.	Ht.	Yr.	Hometown
1	Kelly Price	S	5-3	Fr.	Missoula, Mont.
2	Cheryl Hanson	ОН-МН	5-9	Fr.	Spokane, Wash.
3	Nan Kuenzel	MH	5-10	Jr.	Missoula, Mont.
4	Allison Yarnell	ОН-МН	5-91/2	Fr.	Spokane, Wash.
5	Mary Pederson	S	5-7	Sr.	Medical Lake, Wash.
6	Jodene Kyle	ОН-МН	6-1	Jr.	Missoula, Mont.
7	Vicki Opstad	S	5-8	Jr.	San Luis Obispo, Calif.
8	Jan Dempsey	S	5-8	Fr.	Spanaway, Wash.
9	Mary Beth Dungan		5-10	Sr.	Kent, Wash.
10	Cindy Pitzinger	ОН	5-8	Fr.	Puyallup, Wash.
11	Debbie Carter	ОН	5-8	So.	Missoula, Mont.
12	Tina Holmberg	МН	5-11	Fr.	Seattle, Wash
13	Laura Slanec	MH	6-2	Jr.	North Riverside, Ill.
14	Mary McManigal	ОН	5-9	Fr.	Yakima, Wash.
15	Carol Ziemba		5-8	Sr.	Ashland, Ore.

OH-Outside Hitter; MH-Middle Hitter; S-Setter.

Head Coach: Dick Scott; Assistant Coach: Pat Benson.

Montana Tech

No.	Name	Pos.	Ht.	Yr.	Hometown
1	Shelly Davis	MH	5-11	Jr.	Richmond, Minn.
3	Jamie Connell	S	5-4	Sr.	Eagle, Idaho
5	Leslie Kland	MH	5-9	Jr.	San Luis Obispo, Calif.
7	Toni Reed	ОН	5-6	Jr.	Casper, Wyo.
9	Robin Roehl	MH	5-9	Sr.	Kalispell, Mont.
11	Cindy Holmes	S	5-6	Fr.	Worland, Wyo.
15	Tracy Davis	ОН	5-8	So.	Longview, Wash.
17	Catherine Milligan	S	5-4	Sr.	Santa Paula, Calif.
19	Dawn Dockstader		5-8	So.	Worland, Wyo.
21	Michelle Smith	ОН	5-8	Jr.	Redondo Beach, Calif.
27	Kelly Sax	MH	5-11	So.	Missoula, Mont

S-Setter; OH-Outside Hitter; MH-Middle Hitter.


Head Coach: Linda Schoenstedt; Assistants: Jo Buysse, Carey Corum.

University of Santa Clara

No.	Name	Pos.	Ht.	Yr.	Hometown
1	Ann Skelley	S	5-9	Sr.	Torrance, Calif.
2	Sharon Silveri		5-10	Jr.	Napa, Calif.
3	Siobhan Saunders	ОН	5-10	So.	Belmont, Calif.
8	Laura Hollis	ОН	5-91/2	Jr.	Portland, Ore.
9	Mary Baldner	Н	6-0	So.	Santa Barbara, Calif.
10	Linda Hollis	Н	5-10	Jr.	Portland, Ore.
13	Lisa Filkowski	OH	5-8	Sr.	Sunnyvale, Calif.
20	Mona Hrapkowicz	H	5-11	So.	Gladstone, Ore.
21	Betsy Roemer	DS	5-8	So.	Daly City, Calif.
22	Julie Regan	MB	6-0	Sr.	Santa Clara, Calif.
23	Margie Roemer		6-0	So.	Daly City, Calif.

S–Setter; OH–Outside Hitter; RSH–Right Side Hitter; MB–Middle Blocker; DS–Defensive Specialist. **Head Coach:** Mary Ellen Murchison; **Assistant Coach:** Julie Sandoual.

UNDERSTANDING VOLLEYBALL




Spike: An aggressive attack by the hitter, swinging the arm directly over the shoulder and contacting the heel of the hand and aggressively snapping the wrist over the top of the ball. The tipping motion, a soft contact of the ball, is also considered a spike.



Block: The first line of defense in volleyball. Blocking is an attempt to intercept a spiked ball on the opponent's side of the net. The blocker is allowed to reach as far over the net as possible without touching the net. The block must occur after the spiker has contacted the ball.




Pass: This is normally the first contact after the ball passes the net on an opponent's serve. The object is to get the ball to the setter in order to set one of the hitters. The ideal position is to have a stable platform with the forearms together. The ball should recoil off the platform, hitting both arms simultaneously. A dig is similar in form to a pass, but is usually the return of a spiked ball.



Dive: One of the recovery skills. This is basically a gymnastics maneuver to save the body after the ball has been contacted. The players catch themselves with their hands and slide to dissipate the force of the fall. The dive is used in emergency situations when the player can't get the ball up from the normal platform stance.



Serve: The method with which the ball is put into play. The team can only score after it has served the ball so this is a crucial offensive weapon. The most common serve in power volleyball is the knuckleball. The ball moves in an unpredictable path, making it hard to receive and pass to the setter. The ideal motion is to toss the ball high in front of the contacting shoulder and contact the ball with the heel of the hand and recoil off the ball. It is important not to snap the wrist on the serve.



Set: An overhead pass which is put above the net for the spiker to attack. The ball is set simultaneously from the finger pads of both hands. The ball can never rest on the palms and the followthrough is directly towards the area where the ball was set.

Official Hand Signals

POINT OR SIDE OUT	BALL IN BOUNDS OR LINE VIOLATION	BALL IN	BALL OUT	BALL OUT
1	2	3	4	5
BALL CONTACTED BY A PLAYER	BALL TOUCHING OBJECT	OUTSIDE THE ANTENNA	FOUR HITS	CROSSING CENTER LINE
6	7	SERVING ERROR 8	9	10
HELD BALL THROWN BALL	DOUBLE HIT	BALL CONTACTED BELOW THE WAIST	END OF GAME OR MATCH	TIME OUT
LIFTED BALL CARRIED BALL	12	13	14	15
SUBSTITUTION	BALL NOT RELEASED AT TIME OF SERVICE	DELAY OF SERVICE	BALL IN THE NET AT TIME OF SERVICE	DOUBLE FOUL OR PLAY OVER
16	17	18	PLAYER TOUCHING	20
BACK LINE BLOCK OR SCREEN	OUT OF POSITION	OVER THE NET	BACK LINE SPIKER (ATTACKER)	WARNING-PENALTY-EXCLUSION DISQUALIFICATION
21	22	23	24	25


EXPLANATIONS

(Number refers to corresponding diagram)

- 1. This signal indicates which team possesses the ball after it has been blown dead.
- This signal normally occurs when players at the net are blocking the spike attempt. It indicates that the blocker did touch the spike attempt.
- The ball must clearly pass inside the antennae on the net located directly above the sidelines. If the ball or a portion of the ball crosses the net outside the antennae, a violation occurs.
- A server must be clearly behind the end line before contacting the ball. 9. Unless the first contact is a block attempt, only three hits are allowed
- on each side of the net. A violation is called on the fourth contact. 10. A player is not allowed to cross the two-inch center line. Stepping on the line is legal.
- 11. These are all ballhandling violations.
- 12. The ball can be contacted only once in a single attempt. This call is often made during serve receptions when the ball contacts one arm and then the other arm or another part of the body.
- 13. The ball cannot legally contact any part of the body below the waist.

- 17. The ball must clearly be tossed in the air before contact is made on the serve.
- The server has five seconds to put the ball in play once the official blows the whistle.
 Description of the service to put the service to p
- 21. No player or players from the serving team can obstruct the view of the serve receiving team.
- No back row player can make a blocking attempt at the net.
- 22. Before the ball is served all players must be in proper position relative to the players directly beside them or directly behind them. This violation is often called when the back row setter releases to the front before the ball is contacted by the server.
- 23. A player cannot reach over the net to spike a ball. There must clearly be a portion of the ball on the spiker's side of the net before the attempt is legal. This is also true concerning the block attempt. A blocker cannot contact the ball before the spiker has hit the ball on her side of the net.
- 24. No back row player can jump above the plane of the net in front of the three-meter line and spike, bump or set the ball over the net.
- 25. This is the same as a technical foul in basketball.

A Special Thanks To This Tournament's Major Sponsor Glacier General Assurance Company



Acknowledgements

The University of Montana Athletic Department would also like to thank the following for their support of this tournament:

> Copper Connection Grizzly Athletic Association Delta Kappa Gamma

> > 340-LIM Printing Service