University of Montana ScholarWorks at University of Montana

Grizzly Football Yearbook, 1939-2018

Intercollegiate Athletics

9-1-1991

1991 Grizzly Football Yearbook

University of Montana—Missoula. Athletics Department

Let us know how access to this document benefits you.

Follow this and additional works at: https://scholarworks.umt.edu/grizzlyfootball yearbooks

Recommended Citation

University of Montana—Missoula. Athletics Department, "1991 Grizzly Football Yearbook" (1991). *Grizzly Football Yearbook*, 1939-2018. 39.


https://scholarworks.umt.edu/grizzlyfootball_yearbooks/39

This Yearbook is brought to you for free and open access by the Intercollegiate Athletics at ScholarWorks at University of Montana. It has been accepted for inclusion in Grizzly Football Yearbook, 1939-2018 by an authorized administrator of ScholarWorks at University of Montana. For more information, please contact scholarworks@mso.umt.edu.

1991 Grizzly Football!

The University of Montana







The game program from the Montana-BYU game, won by the Grizzlies 20-7. It was the season opener for UM, which got touchdowns from Bill Leaphart, Jack Swarthout and Ben Tyvand. The '41 team will hold a reunion at the Homecoming game with Boise State on Oct. 12.

Table of Contents

1991 Schedule	. Back cover
UM Quick Facts	
About The University of Montana	2
Academics at UM	3
UM Administration	
Athletic Personnel	5
Head Coach Don Read	6
Assistant Coaches	7-8
1991 Outlook	10
All-American Candidates	11
Honors Candidates	12-13
Grizzly Weight Room	14
The 1991 Grizzlies	
New Grizzlies	26
1991 Alphabetical Roster	28-29
Big Sky Composite Schedule	30
Opponents	32-35
Grizzly Coaching Records	
Big Sky Conference	38
1990 Big Sky Standings/Past Champions	38
1990 Individual/Team Big Sky Statistics	39
1990 Grizzly Statistics	40
Season-by-Season Results	42-44
All Opponents' Series Record	
Individual Grizzly Records	45
The Grizzly Record Book	
Grizzly 1st Team All-Big Sky/All-Americans	47
Montana All-Time Leaders	
Grizzly Awards	49
Current/Former Grizzly Pros	50
1990 Game-by-Game Results	51-54
Grizzly Football Hall of Fame	
Voice of Grizzlies/Montana Media	56

Yearbook Cost: \$5.00—(\$6 if mailed)

UM Printing Services

1991 Montana Football Yearbook

This Yearbook was prepared by Dave Guffey for the convenience of sports writers and sports broadcasters during the 1991 football season.

Permission is granted to quote in whole, or in part, any material in this Yearbook. Photographs or additional information will be sent upon request. Please let me know your needs.

All requests for press passes should be made by letter or telephone at least one week in advance.

Complete statistics are provided at each Grizzly home game. They include team and individual final stats, halftime "flash stats," quarterly play-by-play, defensive statistics, and drive charts.

Compiled, designed and edited by:

Dave Guffey Printed by:

UM Printing Services 55



Photography by: Howard Skaggs

Liz Hahn Geoffrey Sutton

ON THE COVER: Five of Montana's 1991 honors candidates and coach Don Read are featured as they enter Washington-Grizzly Stadium prior to a game, as depicted by artist Neal Wiegert. From left to right: Nels Kludt (91), Shannon Cabunoc (81), Chad Germer (61), Kirk Murphy (71), Kirk Duce (15) and Coach Read. Inside front cover: UM's Main Hall. Back cover: The 1988 Griz-Idaho game in Missoula. Photos by Howard Skaggs.

UM Quick Facts

(406 Area Code in Montana)

Location: Missoula, Montana 59812

Chartered: February 17, 1893

Enrollment: 10.048

President: Dr. George Dennison

(243 - 2311)

Athletic Director:

Bill Moos (243-5331) **Head Football Coach:**

Don Read (243-2969)

Football Staff: Mick Dennehy, Robin Pflugrad, Jerome Souers, Bruce Read, Kraig Paulson, Joe Klucewich,

David Reeves

Associate Athletic Director:

Kathy Noble (243-5331)

Athletic Trainer:

Dennis Murphy (243-6362)

Equipment Manager:

Steve Hackney (243-4351)

Stadium:

Washington-Grizzly (15,100) Stadium Phone: 243-4167

Nickname: Grizzlies

Colors: Copper, Silver and Gold

Conference: Big Sky

Commissioner: Ron Stephenson

(208) 345-5393

Big Sky Information Director:

Arnie Sgalio (208) 345-5393

Faculty Representative:

Dr. Robert Lindsay 243-5102

Sports Information Director:

Dave Guffey 243-6899, Office 728-1135, Home

243-6859, FAX Football Phone: 243-2969

In Memory Naseby Rhinehart, Sr. (1911-1991)



Thousands will remember the man we called Doc and Nase: All of those lucky lives you touched will sing your praises;

That gentle touch and charismatic smile;

The professional with his own, low-key, confident style;

Many may recall the family man, children Pete, Sid, Vodie Ann and Penny, and 57 special years with Cookie, his lovely


All of us who new him were made more complete by sharing part of his storied life;

Thanks, Nase, for half a century of service, dedication and love to your University, family and friends;

We will always see you in the halls, home and in our hearts—and again in the end... -by Dave Guffey

NOTE: Naseby Rhinehart was the athletic trainer at the University of Montana for 47 years, becoming the school's first trainer in 1935 and retiring in 1982. He was a three-sport star for the Grizzlies from 1931-35. He died June 11, 1991.

The University of Montana





The University of Montana in Missoula is located in a mountain forest setting in beautiful western Montana. It is halfway between Glacier and Yellowstone national parks.

Four wilderness areas are located near Missoula. The natural surroundings offer excellent opportunities for hunting, fishing, backpacking, river floating, camping and other outdoor recreational pursuits. Two excellent winter ski areas are located within minutes of the University. Several other ski areas are only a couple of hours away by car. UM owns and operates its own golf course adjacent to campus.

The University of Montana is one of the West's pioneers in education and was chartered February 17, 1893. The school opened in September 1895, with 50 students enrolling the first day. Located on 201 acres at the base of Mount Sentinel, UM has grown from 50 students and seven faculty members to a present enrollment of 10,048 and approximately 408 full-time faculty positions.

Throughout its history, The University of Montana has

sustained a high standard of academic excellence in teaching, research and service.

UM offers associate of arts degrees in two areas and bachelor's degrees in 58 fields. It offers master's degrees in 54 programs and doctoral degrees in 13.

The College of Arts and Sciences, which is the core of the University, includes a full range of programs and courses in the life sciences, physical sciences, social sciences and humanities. The college also offers curricula in interdisciplinary fields ranging from ethnic studies to interdepartmental studies.

The University also has Schools of Business Administration, Fine Arts, Journalism, Education, Forestry, Law, and Pharmacy and Allied Health Sciences.

The University aims to provide its students with relaxing and meaningful learning experience with the best facilities possible. The administration, faculty and staff strive for this goal.

Academics at UM Add Up To Success

The University of Montana has 25 Rhodes Scholars. UM ranks 18th of all American colleges and universities in the number of Rhodes Scholars it has produced, fifth among public universities. Students are chosen on the basis of scholarship, leadership, energy, community and political involvement, and character.

The Flathead Lake Biological Station, located about 80 miles north of Missoula, is the oldest biological station west of the Mississippi. The UM research station is one of the finest facilities in the country for ecological studies and freshwater research.

KUFM, a non-commercial, public radio station operated by the Telecommunications Center reaches an estimated 350,000 Montanans in central and western Montana.

School of Education graduates compete very successfully for jobs. A high percentage of those with bachelor's degrees and graduate degrees find teaching, administrative and other education-related positions in Montana and many other states.

The Department of Social Work is fully accredited by the Council on Social Work Education, making UM the only Montana school that prepares its graduates to apply for advanced standing in graduate schools of social work.


The Department of Drama/Dance has a professional theater group — the Montana Repertory Theatre — based on campus. The Montana Repertory Theatre, which tours throughout the Northwest, is the only professional actors equity company between Minneapolis and Seattle.

Eight University of Montana students have received Truman Scholarships. The national scholarship is given annually to students committed to a government career who have superior academic ability and leadership potential.

The Department of Anthropology has the largest collection of artifacts and records of prehistory in the region.

The School of Business is the only business school in Montana to be accredited by the American Assembly of Collegiate Schools of Business at the graduate level.

More than 55 percent of the business school's accounting graduates pass the Certified Public Accountant Exam on their first try. This is more than three



Bridget Clarke is The University of Montana's 25th Rhodes Scholar.

times the national first-time success rate of 18 percent.

The Department of Geology has a strong, nationally known program in classical geology and environmental geoscience. Because the solution to most geologic problems involves a combination of field and laboratory study, the

department offers a wide range of field and laboratory courses and encourages a broad, multidisciplinary program of study.

The Department of Geography has one of the region's best cartography laboratories, where students learn to make maps and interpret aerial photography.

The Department of Health and Physical Education is one of a handful in the country that trains students to be athletic trainers.

UM's Native American Studies program is regarded by Indian educators as one of the four most outstanding in the nation.

Montana has had four All-District 7 all-academic players the last three years in-a-row. Senior linebacker Mike McGowan was named a first team GTE Academic All-American for the third straight year in 1990, and also received a prestigious NCAA post-graduate scholarship. In 1988 the Grizzlies had four football players named to the GTE Academic All-American first or second team — the most by any Division I school.

Last season Montana had 18 players selected to the Big Sky Conference academic football team, and UM has had the most picks of any league school four of the last five years. Montana has had numerous academic All-Americans in other sports as well.



Linebacker Mike McGowan sacks Jackson State quarterback Shawn Gregory in UM's 48-7 first-round playoff win over the Tigers in 1989. McGowan was a first team GTE Academic All-American in the 1988-89-90 seasons and maintained a 3.97 GPA in History.

-Administration-


Jeorge Dennison became the 16th president of The University of Montana on August 15, 1990.

Before coming to UM Dennison was provost and vice president for academic affairs at Western Michigan University in Kalamazoo, a post he had held since

He is a former resident of Kalispell, and a UM alumnus. A history professor, he earned two degrees in that field at UM: a master's in 1963 and a bachelor's with highest honors in 1962. In 1967, he completed a doctorate in history at the University of Washington.

Before joining Western Michigan's administration, he held a number of positions at Colorado State University between 1969 and 1987. They include history professor; admissions and records director; associate academic vice president; graduate school associate dean; associate dean of the college of the arts, humanities and social sciences.

Dennison and his wife, Jane, also from Kalispell, have two children.



She was instrumental in UM's bid for a Women's Western Regional Basketball Tournament, recently granted to Montana in March of 1993.

Most recently Noble was the Assistant Director of the Department of Parks, Recreation and Public Facilities in Miami. Florida

She has 16 years of experience in college administration. She was the Associate Athletic Director at the University of Miami from 1983-86. Prior to that she was an Academic Counselor in athletics at Boise State (1982-83) and the Residence Hall Director at Washington State (1976-82)


Noble earned her B.A. degree in Social Sciences at Central Washington University in 1971. She received a Master's Degree in Counseling at Washington State in 1979 and is currently a Ph.D. candidate in Counseling at WSU.

Gary is the veteran of Montana's athletic department, and is starting his 26th year at UM. He became athletic ticket manager in 1966, and was appointed Manager of Athletics Facilities and Revenue in 1978.

He manages all scheduling in Adams Field House, Washington-Grizzly Stadium and Dornblaser Track and Field in addition to overseeing the TIC-IT-E-Z Ticketing System, all athletic revenue, concessions operations, event staffing, and various other duties.

He is a native of Ronan, Montana and graduated in accounting from Missoula Business College in 1962. He gained experience in accounting and auditing before assuming his responsibilities at Montana.

Gary and his wife, Judy, have six children: Christian Ann, Dustin, Lance, Christopher, Sara and Cary.



George Dennison President



Bill Moos Athletic Director




Kathy Noble Associate Athletic Director



Al Kempfert Executive Director, Grizzly Athletic Association



Gary Hughes Manager of Athletic Services



Robert Lindsay Faculty Representative

Bill Moos is beginning his second year as athletic director at Montana. In just a little more than a year at UM, Moos has overseen several changes, including moving the Grizzly Athletic Association to the athletic department and has been instrumental in increasing donations to

At Montana Moos oversees the entire department of intercollegiate athletics.

Last season three of Montana's four revenue sports advanced to NCAA postseason play. He hired his first coach in April of 1991, elevating assistant coach Blaine Taylor to head men's basketball coach.

He has also improved facilities at UM, including the building of a new departmental weight room.

Moos came to UM from his alma mater, Washington State, where he was an associate athletic director since 1982.

He graduated from WSU in 1973 with a degree in History. As a Cougar athlete he was an all-Pac 10 and all-Pacific Coast selection in football. He capped his college career by playing in the 1972 East-West Shrine Game.

Following graduation, Moos worked for a short time in the national capital before going into private business.

Bill, and his wife, Kendra, have three children: Christa, 11, Brittany, 7, and

Al is beginning his 14th year as Executive Director of the Grizzly Athletic Association, formerly known as the Cen-

Association, iornieny anown as the curry Club.

In 1977 Century Club raised approximately \$70,000 for intercollegiate athletics. Last year the G.A.A. generated over \$550,000 in private support with emphasis primarily on athletic scholar-ships, but the G.A.A. assists in all phases

of athletic department operations.

He came to UM from California Lutheran University, where he had served as the Director of Alumni/Parent Relations from 1971 to 1977. He served in the U.S. Army from 1968-71 and in Vietnam from 1969-70, receiving many commendations. He is an alumnus of C.L.U., where he was a three-sport letterman and voted the Outstanding Senior Athlete in 1967.

Al and his wife, Chris, have three children.

Bob is beginning his fourth year as UM's faculty representative to the National College Athletic Association.

Dr. Lindsay has been a faculty member at UM since 1967. He is a professor of History and served as the department chairman from 1975-78. His specialty is Early Modern European History. Lindsay won the Distinguished Teacher Award at UM in 1985. He has Teacher Award at UM in 1985. He has taught overseas for UM in France in 1970-71 and 1981.

He previously taught at Ohio University. He earned a Ph.D. and M.A. at the University of Oregon and an M.A. at the University of Minnesota. He received his B.A. at Nevada-Reno in 1953.


As the NCAA Representative, he will determine eligibility for UM athletes, make NCAA rulings at the institutional level and is UM's representative to the NCAA. He has served on UM's University Athletic Committee for numerous years and was once chairman of the committee as well.

Bob and his wife, Joyce, have four children.




Athletic Personnel





Steve Hackney Equipment Manager




Dennis Murphy *Athletic Trainer*



Carol SharkeyDirector of
Marketing and Promotions



Chuck Maes Assistant to the Athletic Director, Business Affairs



Bruce Wallwork Strength Coach



Linda McCarthyAssistant Sports
Information Director



Rob Stack Assistant Equipment Manager



Chris FryAssociate
Athletic Trainer



Cathy Tvedt
Department Secretary



Jane Felstet Administrative Secretary



Loren Flynn Assistant Manager, Athletic Services





Rae Proctor Administrative Assistant



Head Coach-







Don Read

Since taking over The University of Montana football program in 1986, Don Read's teams have not had a losing season, going 6-4, 6-5, 8-4, 11-3 and 7-4. During those seasons the Grizzlies have been 26-14 in Big Sky Conference games.

The Grizzlies reached new heights in the 1989 season. Montana won a school-record $11\,\mathrm{games}$ and advanced to the NCAA Division I-AA semifinal game, and was ranked sixth in the nation.

Read was recognized for that success in '89, as he was named the Big Sky Conference's Coach of the Year. He was the second Montana coach so-honored, and the first since Jack Swarthout received the award in 1969 and 1970. He is the 7th winningest coach in Big Sky history, with a winning percentage of .666.

His record at Montana is 38-20, and his 38 victories are the third most in school history. He trails only Doug Fessenden (46 wins in 10 seasons), and Swarthout (51 victories in 9 seasons).

His winning percentage of .655 is the best of any Montana coach with more than three years tenure.

In Montana's 94-year-old football history, the Grizzlies have won six or more games 17 times, and Read's teams have accomplished that all five of his seasons at UM.

Read, 57, came to Montana from Portland State, where he was head coach from 1981 to 1985, and 1968-71. Between his PSU stays were head jobs at the University of Oregon (1974-76), and Oregon Tech (1977-80). His Oregon Tech teams were ranked 9th in the nation in 1979, and 7th in 1980.

In 1984 he led PSU to an 8-3 record and was named the Division II Coach of the Year after his Viking team won the Western Conference championship.

Read's overall coaching record, at all levels, is 140-118-1. He has been in the coaching profession 32 years, beginning in 1959 as an assistant at Placer High School in Auburn, California. His first head coaching job was

at Petaluma High School in California in 1962.

He lives and coaches by many personal philosophies. Some of these include: "Success is a by-product of hard work; expect players to make a commitment to football and other aspects of school life; football shapes character; and a team must always play with emotion and intensity."

Read has written a book, *The Complete Passing Game*, worked football camps in several states, and written almost 100 articles for athletic and coaching magazines.

While coaching at Oregon, he worked with former All-Pro Dan Fouts of the Dan Diego Chargers. At PSU he worked with former pro QB June Jones. During his tenure at Montana he worked with QB Brent Pease, now with Birmingham of the World League, and Grady Bennett, the school's all-time career passing leader.


He earned his undergraduate degree in Social Science in 1960 at Sacramento State, and his master's degree in Health and Physical Education there in 1962.

Don and his wife, Lois, have a daughter, Beth, and a son, Bruce. Bruce has served as Montana's special teams coach the past four seasons.



Assistant Coaches-





Mick Dennehy Offensive Coordinator/O-line

 ${f M}$ ick returned to his alma mater in the spring of 1990, and brings 18 years of coaching experience, including five at the college level. He was most recently the head coach at Western Montana College in Dillon.

Dennehy serves as Montana's offensive coordinator, and also coaches the of-

fensive linemen.

A native of Butte, the 40-year-old Dennehy had been the head coach at Western the previous three seasons, and coached the Bulldogs to a 5-3 record in 1990, and was named the Frontier Conference Coach of the Year. This is the second time he has coached in the Big Sky Conference, as he was an assistant under Sonny Lubick at Montana State in 1980-81.


He is a 1973 graduate of Montana, with a B.A. degree in Education. He earned a M.Ed. in Educational Administration at Washington State in 1977. He was a standout safety for the Grizzlies in 1971-72. He is second in single-season league history with 10 interceptions in 1972, when he led the Big Sky. That year he was named first team all-conference. He is ranked fourth (tie) in conference history with 16 career interceptions.

ference history with 16 career interceptions.

Dennehy began his coaching career at Colton High School in Washington, where his teams won state championships in 1975 and 1976, and he compiled a four-year record of 40-4. He then moved on to Helena High School, and was head grid coach there for three seasons, before serving the two-year stint at MSU.

He was head football coach at Campbell County High School in Gillette, Wyoming, from 1983 to 1987, before he took the head job at Western. At Campbell High he was Coach of the Year in 1983 and had a 29-25 record.

High he was Coach of the Year in 1983 and had a 29-25 record. In his prep coaching career he had an 88-60 overall record, was named coach of the year four times, and twice selected to be a Shrine Game coach. Mick and his wife, Sheila, have two sons: Jake, 16, and Mark, 13. "Offensively, our style of play at The University of Montana will not change. We will be a free-wheeling, wide open, multiple formation team, that will put the ball in the air. We will use the pass to set up our running game, and try to keep our opponents off-halance by doing so." our opponents off-balance by doing so.



Kraig Paulson Defensive Line

Kraig begins his fourth season as a full-time Grizzly assistant, and his first as the defensive line coach. Since 1988 he has worked with the linebackers. In 1987 he was a graduate assistant coach at UM, working with the secondary and special

He was a four-year letterman for the Grizzlies, from 1982-86.

His sophomore season at UM he was named the Outstanding Sophomore. As a prep at Plentywood High School, he was a two-time all-state pick in football and lettered four times in football and track.

lettered four times in football and track.


Three brothers, Kevin, Kerry and Keith, all ran track for the Grizzlies, and another brother, Kent, ran track at Western Montana College. Kent is the current head boy's basketball coach at C.M. Russell High in Great Falls.

He is a 1987 graduate of UM, earning a B.A. in Education.

Kraig, 27, married the former Jody Johnson last summer.

"We are excited about the upcoming season. We will try to rise to the challenge that each will be used to be upcome."

that each week will bring this fall. This will be very important in order to have success in the Big Sky Conference.



Jerome Souers

Defensive Coordinator/Secondary

flack his is the third season Souers (pronounced sow-ers) will serve as Montana's

defensive coordinator, and his sixth as secondary coach.


Last year the Grizzlies were ranked fourth in the nation against the rush, allowing just 86.1 yards a game. Two seasons ago UM led the nation in rush defense (allowing 70.2 yards a game). In 1988 Montana led the Big Sky Conference in pass defense and overall defense for the first time in school history, and tied a Grizzly

pass defense and overall defense for the first time in school history, and tied a Grizzly record with 28 interceptions.

Before coming to UM, Souers, 33, was the secondary coach at Portland State for two seasons and served in a similar position at Western Washington for a season prior to the PSU job. He coached at "AAA" prep level for eight years at North Eugene and Willamette High schools. His father, Dwight, was a successful, well-known coach in Eugene. Jerome earned a B.A. in Physical Education at Oregon in 1983 and earned his master's in P.E. at PSU in 1985.

He and his wife, Paula, have two daughters: Anna, 3, and Alaina, 1.

"We believe in playing aggressive, hard-nosed defense. We keep it simple, work hard at technique, and keep the emphasis on execution of our coverage responsibility."



Robin Pflugrad Asst. Head Coach/QBs, WRs

Besides coaching the quarterbacks and receivers, Robin Pflugrad (pronounced Flew-Grad) is involved in several administrative areas relating to Grizzly football. He oversees the budget, compliance rules for the NCAA and the Big Sky Conference, and also has other administrative duties. He was elevated to assistant head coach last spring.

During his five-year tenure he has coached seven of Montana's top 14 career receivers, including Mike Trevathan, the Grizzlies' all-time leader, and number three ranked Matt Clark. Both now play for the B.C. Lions. Also known for his recruiting ability, Pflugrad's recruiting areas are Oregon, and he also assists with California junior colleges.

junior colleges.

He was a standout wide receiver at Portland State, and was team captain and an Academic All-American in 1979. Before coming to Montana he was wide receiver coach and director of football promotions at PSU for three years. He began his coaching career in 1981 at South Eugene High School, where he was receiver and secondary coach, as well as a counselor in football camps. His Mt. Hood Junior College teams went 20-2 in 1976-77, and was ranked first in the nation in 1977, when he was named all-conference. Pflugrad, 33, earned his B.S. degree at PSU in Business Administration in 1980, and his Oregon Teachers Certificate in Business Education in 1984.

and his Oregon Teachers Certificate in Business Education in 1984. Rob, and his wife, Marlene, have a daughter, Amanda, 4, and a son,

"We believe in a positive approach to coaching football. I believe the players should still have fun while playing college football. I hope this is an experience that each player will cherish the rest of their lives. I want them to look back at The University of Montana as a very rewarding experience, both academically and athletically."



-Assistant Coaches-





David Reeves

Linebackers

David is no stranger to the Grizzly football program, or to the Montana coaching staff. He has been a graduate assistant coach at UM the past three seasons, working with the secondary and linebackers. This year he begins his first season as a full-time assistant, working with the linebackers.

He was a four-year letterman at strong safety for the Grizzlies from 1984-87. He started as a junior and senior, and was one of the leading tacklers and interceptors both seasons with 97 tackle and six interceptions. His junior year in 1986 he had four interceptions, ranking him eighth (tie) in the Big Sky Conference.


He was the recipient of the 1987 Pat Norwood Award, given annually to the Most Inspirational Player.

Reeves, 25, came to UM from Sedro Wooley High School in Washington, where he was an all-state selection on offense and defense as a senior. He was all-conference as a junior and senior. He was captain of the 1983 team which went 12-1 and was runner-up in the state.

He recently earned a B.A. degree from Montana in History.

He is single.

"We feel like we have a good mix of seasoned veterans with game experience, as well as some up-and-coming young talent at linebacker, and are excited about the 1991 season."



Bruce Read Special Teams

Bruce is beginning his fourth season as a special teams coach at Montana and his sixth overall. He served as a part-time assistant coach at UM in 1986-87 and was a graduate assistant in 1985 at Portland State, working with the special teams.

He graduated from PSU with a B.S. degree in Social Science. As a player at Henley High school in Klamath Falls, Oregon, he was an honorable mention all-state wide receiver/punter, captain of the football team, team MVP and led the state in punting as a senior.

He is also an accomplished photographer and was a free lancer at PSU and for the Portland Breakers of the United States Football League.

The Grizzlies have excelled in special teams three of the last four seasons. In 1988 they were ranked first in the nation in net punting (39.8 yards) and were second in 1989 (38.6 avg.). In 1988 and 1989 the Grizzlies had 13 blocked kicks. In 1987 UM set a Big Sky record with four blocks in a game against intra-state rival. Montana State

Bruce and his wife Christina have a four-year-old son, Justin.

"There is no other phase of the game more exciting or big-play oriented than special teams," Read said. "Our players know this, and we place a lot of emphasis on the kicking game."



Joe Klucewich

Running Backs

rormer Grizzly football standout Joe Klucewich begins his third season as a fulltime assistant coach this year, and his fourth overall. This will be his first season working with the running backs, as he has been the defensive line coach the previous two years. In 1989 the Grizzlies led the nation in defense, allowing 70.2 yards a game.

"Kluey" began his coaching career at Rocky Mountain College, where he served as secondary coach from 1985-87.

He lettered for the Grizzlies from 1980-84 and played fullback. He rushed for 619 yards and nine touchdowns in his career, and caught 40 passes for three TDs.

He earned a B.A. in Health & Physical Education at Montana in 1985. He earned his Master's in Education at UM in 1988.

His brothers, Josh and Jim, were star football players at local Big Sky High and Missoula Sentinel High Schools. Josh lettered in football for the Grizzlies in 1983 and 1984.

Joe, 30, is single.

"We have a good nucleus of running backs returning this year, led by juniors Marc Monestime and Tony Rice. I enjoyed the past two years that I worked with the defensive line, but I'm looking forward to coaching the position I played in high school and here at the University of Montana."

Graduate Assistants



Galen Lawton



Rick Erps




Keith Pebley




Bryan Tripp




Craig Whitney











-1991 Grizzly Football Outlook—




he 1991 season for the University of Montana will be an "acid test" for the Grizzlies, as they try to replace the school's all-time passer and receiver.

The early-season schedule will also answer some questions quick, as Montana travels to the Bayou country to play at Division I-A Louisiana Tech, along with McNeese State in Louisiana. UM opens the year at home against Humboldt State, Sept. 7.

Sixth-year coach Don Read returns $13\,1/2$ starters from a 7-4 team, which went 4-4 in the Big Sky Conference, placing fourth. Montana was ranked as high as second in the nation last year, but ended the season out of the top 20.

Record-setting quarterback Grady Bennett has graduated and moved on



Linebacker Paul LeProwse.

to the professional ranks. He passed for a school-record 7,778 yards and 55 touchdowns. Also gone is his favorite target, All-American Mike Trevathan. Trevathan, UM's all-time receiver, had 1,969 career receiving yards. He was ranked second in the nation in 1990, with 71 catches for 1,006 yards and 7 TDs.

"Really, we have kind of a no-name team this year," said Read, who has a 38-20 record at UM. "There is no Tim Hauck or Mike Rankin, no Grady Bennett or Mike Trevathan, and no Brent Pease or Mike Rice."

For the Grizzlies to return to I-AA's elite top 20, as they were in 1988 and 1989, they will look for leadership from the defense, Read said.

"Overall spring ball was excellent, especially the defense," Read said. "They really improved and evolved from a good defensive team that we had in 1990, to an even better one. There's experience at almost every position, depth at every position, and more importantly, there's good talent at every position."

Montana returns 7 starters on a defense that was fourth in the country against the rush (86.1 ypg), and third overall in the conference, allowing 352.8 yards a game. The "D" is led by junior All-American candidate Sean Dorris at safety, along with honors candidates Kirk Murphy and Nels Kludt, on the defensive line. Other returning defensive starters are end/tackle Gregg Smerker, half-time starters Dethrick Slocum and Darrin Stringer at cornerback, and Gary Kaiser at safety.

The Grizzlies have several other talented lettermen back on the defensive front. They include Chuck Mason, Thad Huse, Lance Allen, Sam Davidson, Shawn Merz, Kelly McCallum, as well as redshirt freshman Keith Jones, and JC transfer Charlie Hawkins.

At linebacker the "Butte Connection" of Paul LeProwse, Chad Lembke and Kyle Mirich emerged as starters after spring drills. Add senior Tony Goulet and promising redshirt freshmen Eric Lono, Dan Downs, Garrett Venters and Denpis Scates to that group, and it will be a very solid position.

Lettermen Greg Ferguson and Kaiser are veterans at the safety positions. JC transfers Stacy Edwards, Carl Franks and Quentin Burns could be factors at cornerback.

"We have a lot of intensity, and a great feeling of pride and unity on our defense," Read said. I look for the 1991 defense to make their mark in a very impressive way."

Last season Montana was ranked 7th in the nation in total offense (441.8 ypg), 3rd in passing (316.5 ypg) and 7th in scoring (33.8 ppg).

Senior kicker Kirk Duce, Montana's all-time scorer and placekicker is also back. He has scored a school-record 224 points and kicked a record 39 field goals, and is a honors candidate.

"To be successful you need the proper chemistry, and that's one thing I think (junior quarterback) Brad Lebo will give us," said Read. "He has a ton of talent, and is popular and highly respected by his teammates and coaches." Lebo is backed up by redshirt freshman Bert Wilberger, a former state MVP from Ashland, Oregon.

"We made some strides on offense in the spring, although the progress was slower," Read said. "We moved some players around, and phased a new offensive coordinator (Mick Dennehy) into our system."

Montana potentially has an outstanding offensive line, returning All-American candidate Chad Germer at center, honors candidates Steve Premock at tackle, and Damon Gilbreth at guard. Senior All-American guard Rick Erps had to forgo his final season because of a chronic neck injury, and is a graduate assistant coach at UM this year. Germer, Premock and Erps were All-Big Sky picks last season.

Sophomore Frank Garrett will start at left guard, while versatile senior letterman Scott McCoy has been moved to right tackle. Redshirt freshmen Scott Gragg and Dan Ortt, letterman Joe Martin, and a couple of JC transfers will also vye for playing time on the O-line.

The Grizzlies return their top two running backs in juniors Marc Monestime and Tony Rice, who combined for 818 yards and 7 TDs. Junior Mark DeBourg came on strong last season, but was held out of contact drills in the spring because of an injury.


Trevathan and Matt Clark are now playing together in the Canadian Football League for the British Columbia Lions (along with Bennett). Clark is the Grizzlies' No. 3 ranked career receiver with 1,639 yards.

"The receiver core was weakened by graduation, but Shannon Cabunoc (49-573-5 TDs) and Bill Cockhill (23-389-6 TDs) will provide quickness and are big-play players," Read said.

Seniors Tony Roberts and Marvin Turk will see considerable action at receiver, as will JC redshirt Mike Guevara, and redshirt frosh Scott Gurnsey. There are three top-notch JC transfers at receiver, as well as three talented freshmen.

After their three-game, non-league schedule, the Grizzlies begin their Big Sky season Sept. 28 hosting Idaho State.

"Our schedule is really tough from the standpoint of who we play on the road. Louisiana Tech is traditionally a tremendous program, coming off a great season (8-3-1, tying Maryland 34-all in the Independence Bowl). McNeese gave us a tougher game in Missoula than the score (45-22, UM) indicates. Idaho wound up playing very well at the end of the season, as did Nevada—and they both have their starting quarterback returning.




Quarterback Brad Lebo.

"Boise State also was in the playoffs, (as was Idaho and Nevada), and they have a lot of talent. Idaho State has a week off to prepare for us. And I think Montana State, Weber State, Northern Arizona and Eastern Washington will all be much-improved. That's the type of league it looks like in 1991!"



All-American Candidates





SEAN DORRIS, 2V 6-3, 201, SAFETY, JUNIOR from COUER D'ALENE, IDAHO

An extremely versatile player, Sean has played both safety positions, along with corner-back since he was called into action as a "true" freshman three seasons ago.

He is Montana's leading returning tackler this season. Last year he was second on the team (behind linebacker Mike McGowan) in tackles with 83. He had a team-leading (tie) three interceptions.

He started in all 11 games last year, and had a career-high 12 tackles in games against Eastern Washington, Boise State, Weber State and Montana State.

Dorris was recognized for his play last season, as he was named Montana's "Outstanding Sophomore."

"Sean is truly an outstanding all-around football player, equally good against the run and pass," said Montana head coach Don Read. "He has tremendous instincts, and a nose for the football. He is a very intelligent, highly competitive player.

"He loves to win, and is extremely committed to getting better," Read continued. "He's the first guy on the field, and the last guy off. That's the kind of attitude he has. He inherited the nickname Tim Hauck had—"hitter," which is really well-earned, and shows how his teammates feel about him."

A three-time all-conference defensive back at Couer d'Alene High School, Sean was all-state as a junior and senior, and conference Defensive Player of the Year in 1988. He also lettered in basketball and track.

His prep grid coach was Larry Schwenke, father of UM's all-conference volleyball player, Ann.

An Elementary Education major, he was an All-Big Sky academic team selection, maintaining a 3.04 GPA.

YEAR	G-S	UT	AT	TT	FF	FR	PD	INT.	
1989	6-0	4	5	9	0	0	0	0	
1990	11-11	38	45	83	0	0	7	3	
TOTALS	17-11	42	50	92	0	0	7	3	

CHAD GERMER, 3V 6-6 1/2, 282, 0-LINE, SENIOR from THREE FORKS, MONTANA

One of the main reasons for Montana's offensive success the past two seasons has been Germer, who has the ability to play any position on the line, and is a deep snapper as well.

In 1990 the Grizzlies were third in the nation in passing, averaging 316.5 yards a game, and seventh in overall offense, averaging 441.8 yards a game. UM was also among (seventh) the national leaders in scoring, averaging 33.8 points a game. In 1989 Montana was 15th in Division I-AA in offense, averaging 412.1 yards a game.

He was a second team All-Big Sky Conference selection last season, and was an honorable mention pick as a sophomore. A durable player, he has started in 25 straight games, dating back to the regular-season opener in 1989. He was named Montana's Outstanding Sophomore of the Year in 1989, sharing the award with defensive end Kirk Murphy.

"Chad is a very physical player, who is extremely intelligent," Read said. "His experience should make him a dominant player in the Big Sky Conference. His greatest asset is his ability to run. I definitely feel he is a pro prospect. He not only has experience, but he is also our leader on the offense.


"He is very coachable and improves all the time because of his outstanding work habits," Read continued. "He is one of the best centers I have had a chance to coach."

"The thing about Chad is that he is probably too tall to be a center, but he's our leader and we'd lose too much if we moved him outside," said Mick Dennehy, UM's offensive coordinator and offensive line coach. "He's really approaching his senior season with a great attitude. He feels he could have had a better year last season, and he's looking to his senior year to go out in style.

"He has the kind of feet that will interest a lot of people at the next level," Dennehy said. "He still has a tremendous amount of potential. He has a great mentality for the game, and down the road, I wouldn't be surprised to see him become a very good football coach. Techniquewise he is as good as we have. He is a very well-rounded player."

An outstanding athlete at Three Forks High School, he was all-state in football and basketball, and also lettered twice in track. His high school football coach was Dan Rask.

He is a Business major.





-Honors Candidates-





SHANNON CABUNOC, 3V 5-5, 155, WR/KOR Senior from Waipahu, Hawaii

One of the top all-purpose yardage leaders in the I-AA ranks last season, Shannon has 2,120 career yards entering his senior season. He has been a Big Sky Conference honorable mention pick the past two seasons as a kickoff returner. Shannon was fifth in the Big Sky in kickoff returns last season, averaging 21.5 yards per return. He was also among the

Big Sky leaders in receiving with 49 catches for 4.4 a game, ranking him 10th.

"Shannon is an extremely quick, agile player with exceptional hands," said head coach Don Read. "Pound-for-pound he's probably the toughest guy on our team. He doesn't make mistakes and has great acceleration off the line of scrimmage.

"He's a guy who has played a lot of football for us since his freshman year, and has the ability to go deep or short, with good results," Read said. "He is a clutch player who has made a lot of big plays for us, and we expect him to make more of those plays his senior year."

His 778 receiving yards rank him 17th career-wise at UM. His 573 yards last year rank him 10th in single-season receiving yards. He had school records of 33 kickoff returns for 709 yards in 1990.

He had a career-high 99 yards receiving in the win over Montana State last season, while his career best for receptions was nine the following week in a road loss at Nevada. Against UNR he had a career-high 254 all-purpose yards.

He was a star athlete at St. Louis High in Honolulu, and was named that cities' Athlete of the Year in 1987. He was twice all-state in football and baseball. His prep football coach was Calvin Lee, brother of former Grizzly offensive coordinator Tommy Lee, now with San Antonio in the World League.

Business major.

PRONOUNCED: CAW-BOO-NOCK

Year 1988 1989 1990	G-S 6-0 10-0 11-11	RecYdsAvg. 2-18-9.0 23-187-8.1 49-573-11.7	PR-YdsAvg. 11-79-7.2 14-131-9.4 6-31-5.2	KOR-YdsAvg. 1-21-21.0 17-371- 21.8 33-709- 21.5	Total Yds. 118 689 1313	Yds. PG 16.7 68.9 119.4
TOTALS	27-11	74-778-10.5	31-241-7.8	51-1101- 21.6	2120	78.5

KIRK DUCE, 3V 5-10, 175, Kicker Senior from Missoula, Montana

Montana's all-time scorer with 224 points, Kirk also holds the school record for field goals with 39, and the single-season mark for field goals with 18 in 1988. His freshman season he scored 84 points, tying Greg Iseman's (1982) record. In 1989 he scored 73 points—fourth on the single-season list, and his 67 points last season ties him for sixth in single-season points.

He was one of the top kick-scorers in the nation as a freshman and sophomore. In 1988 he was eighth in the nation in field goals with 1.63 a game, and 24th in scoring with 7.6 points a game. In '89 he was also ranked in the top 25 in both categories. He started his college career in a big way, tying a school record with four field goals in a 35-6 home win over Eastern New

Mexico, Sept. 3, 1988. Five games later he just missed a school record, kicking a career-long 51-yard field goal at Nevada. "Kirk has steadily got better, improving not only his field goals and PATs, but also the length and placement of his kickoffs," Read said. "He works extremely hard in the off-season. He has lots of confidence, and reacts good in pressure situations,


and likes to be in pressure situations.

"He is a very good athlete, and can react in a situation because of that ability," Read said. "He can run, pass and punt for us, and has proved he's a good tackler when he's had to be."


He was a perfect 41 of 41 in PATs last year, and has made 46 in-a-row. His last miss was at Montana State, in a game played in gusting winds. In the 1989 I-AA playoffs he was a perfect six-of-six in field goals, and had four field goals in a 25-19 victory over Eastern Illinois.

He was a standout at Hellgate High School, where he was an all-state punter and kicker, and also played quarterback for coach Van Troxel. He was a starting guard on Hellgate's top-ranked basketball team. As a senior he had an 82-yard punt.

1989 1990 TOTALS	11-11 11-11 33-33	37x42 40x40	12x22 9x14
IOIALS	33-33	107x114 (93.9%)	39x64 (60.9%)



POINTS-Avg.	
84-7.6	
73-6.6	
67-6.1	
224-6.8	



DAMON GILBRETH, 2V 6-5, 288, Guard Senior from Kirkland, Washington

A sometimes overlooked facet of Montana's talented offensive line, Damon started all 11 games at left tackle last season, and has since been moved to left guard, where he will once again get a starting nod. He was named UM's Outstanding Junior last year.

The Grizzlies were among the national leaders in passing and total offense last season, thanks in large part to Gilbreth. In 1990 Montana was third in the nation in passing (316.5 yards a game), and seventh in total offense (441.8 yards a game). He is a two-year letterman at UM, and was a key player in 1989 when UM advanced to the semi-finals of the national playoffs. That season UM was ranked 15th in the country in total offense, averaging 412.1 yards a game.

"Damon is as tough of a football player as we have on our team," Read said. "He is an outstanding drive blocker, and has improved his pass-blocking ability to the point where he is one of the best we have.

"He has excellent speed, is very durable and hard-working, and has a positive attitude and just loves to win," Read said.
"He is a veteran on the offensive line, and we moved him from tackle to guard which will utilize his abilities to a greater extent.
He played guard in the junior college ranks, and his ability to pull will help us on traps, screens and our passing game. He is a very good blocker in the open field.

"He was one of our dominant players in 1990, and we expect him to be the same type of player for us this year," Read said. "He constantly grades out high, and played almost every snap for us last year."

As a freshman at Wenatchee Junior College he was an all-conference player for coach Sandy Cooprider.

He prepped at Lake Washington High School, where he lettered twice in football, wrestling and track. He was All-Divisional and all-conference as a senior in football.

He is a business major.





-Honors Candidates-



NELS KLUDT, 3V 6-5, 262, D-TACKLE Senior from Orofino, Idaho

 $m N_{els}$ has started in 24 straight games, and played in 32 regular-season games since his freshman year, as well as the four playoff games the Grizzlies played in 1988 and 1989.

He started his junior year in a big way with three tackles and three pass deflections in a road win at Oregon State. He has started at tackle the last two seasons, but is also quick enough to play end.

The third leading tackler returning from a defensive line that has led the league in rush defense the last two years in-a-row, he had 27 tackles and three sacks last season. Last year the Grizzlies were fourth in the nation against the rush, allowing 86.1 yards a game.

"Nels plays the run about as well as anyone I've been around," Read said. "He is very strong, and instinctively reads blocking schemes very well. He has the ability to get off blocks very well, and fills lanes just like he's coached.

"He's very highly thought of by our players and coaches," Read said. "He's a two-year starter among probably the strongest element on our team — the defensive line. He's very durable, intense, and plays with emotion. He has demonstrated the ability to be a big-play guy at critical times.

"He is also a very good student, an all-conference academic guy, which also speaks highly of him and as student and a football player," Read said.

The last two seasons Nels has been an All-District 7 Academic pick, maintaining a 3.60 GPA in Business. He has been an All-Big Sky all-academic selection the past three seasons. He was UM's Scholar-Athlete award co-winner in 1989, along with Mike McGowan.

His freshman year, in 1987, he was named UM's MVP on the defensive scout team.

At Orofino High School he was first team all-state in football, and all-conference in basketball and track. His prep grid coach was Jim Johnston.

PRONOUNCED: KLOODT.

YEAR 1988	G-S 10-1	UT 7	AT 11	TT 18	SACKS	TL/YDS . 1/-8	FF 2	FR 0	PD 0	BLK 0
1989	11-11	13	17	30	2	4/-13	0	1	1	0
1990	11-11	6	21	27	3	1/-4	0	0	4	0
TOTALS	32-23	26	49	75	6	6/- 25	2	1	5	0

KIRK MURPHY, 3V 6-3, 255, D-END Senior from Polson, Montana

Another veteran on the depth-filled defensive line, Kirk will be starting for the third straight season in 1991. He is the fifth (tie) leading returning tackler from a year ago with 31 stops. He also had three tackles for losses and two forced fumbles in '90. He had an outstanding sophomore season, with 31 tackles, three sacks, two forced fumbles, four fumble recoveries, a blocked kick, and returned an interception 18 yards for a touchdown.


"Murph has been a two-year starter for us and played a lot as a freshman, and improves game-by-game" Read said. "He has excellent quickness for his size, and has cut his weight down from last year, which will make him even faster.


"He works hard on his pass rush technique, and should be one of the better pass rushers in the Big Sky Conference this season," Read said. "He probably plays the most minutes of any player on our team, since he is on most of our special teams, and he has proven to be durable. He is one of our senior leaders."

Kirk had a career-high seven tackles in a game against Eastern Washington last season. He was named Montana's Sophomore of the Year in 1989, sharing the award with All-American candidate Chad Germer.

He played at Polson High as a senior and Ronan High School as a sophomore and junior. He was an all-state as a junior and senior, and all-conference in football, basketball and track. He was all-state at tight end and defensive end for coach Jerry McCullough as a senior.

YEAR	G-S	UT	AT	TT	SACKS	TL/YDS.	FF	FR	PD	BLK	INT.
1988	10-0	11	11	22	1	0/0	0	0	0	0	0
1989	11-8	11	20	31	3	2/-12	2	4	1	1	1 (TD)
1990	10-10	12	19	31	1	3/-4	2	0	0	0	0
TOTALS	31-18	34	50	84	5	5/-16	4	4	1	1	1





STEVE PREMOCK, 1V 6-4, 296, O-TACKLE Senior from Roseville, California

A second team All-Big Sky Conference selection last season, "Premo" was another key element to the Grizzlies' nationally ranked offense and passing game. He started all 11 games last year at Montana.

The Grizzlies were third in the nation in passing, averaging 316.5 yards a game, and seventh in overall offense with 441.8 yards a game in 1990.

"Steve has tremendous feet for a big guy, and has the ability to maintain a block for a long time," Read said. "He is a powerful blocker. With his experience he has gained more confidence, and is a very team-oriented individual. "He also has excellent work habits and has pro potential, probably as a guard," Read said. "His 5.0 speed in the 40 makes

"He also has excellent work habits and has pro potential, probably as a guard," Read said. "His 5.0 speed in the 40 makes him one of the fastest offensive linemen in the conference. He blocks equally well against the pass and run, and could play either tackle position, or either guard position — he's that versatile."

He came to Montana from Sierra Junior College, where he was an all-conference player for coach Rex Chappell in 1988. He redshirted at Montana in 1989.

At Roosevelt High School he was an all-conference football player as a junior and senior.


His major is Business.

PRONOUNCED: PREE-MOCK.



Grizzly Weight Room-







M ontana's new weight room was completed in the winter of 1991 at a cost of an estimated \$220,000, with all of the funding provided by private donors. It covers approximately 4,000 square feet.


The Grizzly power weight room is divided into three separate areas of apparatus:

AREA 1: This phase of the weight room emphasizes free weight training. It has nine benches for bench press, and incline and decline bench pressing. It also has five squat and power racks, three lifting platforms, three squat and leap machines, a calf machine, four-way neck machines, and assorted benches.












AREA 2: Combines all the dumbbells and racks with pairs starting at 15 pounds to 100 pounds, and another set which ranges from 15 pounds to 120 pounds. It also has assorted benches, prone and decline for dumbbell exercising. It includes three overhead cable lat pulls, and a custom cross-over cable apparatus. Two dip bars, a T-bar, bent over incline and row machines are also located here.

AREA 3: Eight Nautilus and eight universal machines are located here. There are also hip sleds, leg press machines, sit-up boards and ladder combinations.

Bruce Wallwork is the Grizzly strength coach.













Lance Allen 6-2, 235 DT, So., 1V Butte, MT

A steadily improving player, Lance is waiting in the wings behind Montana's depth-filled defensive line to see more action.....last season he had 9 tackles, including two for losses of 12 yards, and also forced a fumble...listed at the number three spot at left tackle on the depth chart...at Butte Senior High School he was an All-State selection and participated in the East-West Shrine Game . . . also an outstanding student as a prep with a 3.1 GPA...high school coach was Jon McElroy...

Business major.



Jason Barker 6-6, 290 OT, Sr., 1V Layton, UT

Jason saw a lot of action last season, but had shoulder surgery in the spring, and his status this fall is a question mark...listed as the backup at left tackle, behind Scott McCoy...from Dixie Junior College, first team All-Western State Conference for a 10-1 team that won the Rotary Bowl...first team All-State and Utah Lineman of the Year in 1987 at Layton High School...second team Academic All-American as a prep with 3.4 GPA...played football at Great Falls High as a sophomore...All-Big Sky academic team last year with 3.45 GPA... Business major.



Dan Anderson 6-0, 196 SS, Jr., JC Marysville, CA

Dan played cornerback and safety in junior college, and will be a safety at UM playing the "Griz" position...his progress was slowed in spring drills because of a knee injury...from Yuba Junior College, where he was a two-year letterman in football and track...as a sophomore he was first team allconference and honorable mention All-State for coach Carey Laine...a four-year letterman in football at Marysville High School, team captain as a junior and senior, and allconference twice...also lettered in track and golf..


Health & Physical Education major.



Warren Arledge 6-3, 273 OT, Fr., +RS Bozeman, MT

Warren has steadily improved since joining the Grizzly program a year ago, and is listed as No. 2 at left guard behind honors candidate Damon Gilbreth...at Bozeman Senior High School he was honorable mention All-State and second team allconference for coach Bruce Jacobsen as a senior...lettered three times in football and once in wrestling...

Business Management major.



Frenchtown, MT Mike had a good spring and adds depth to the UM wide receiver core...redshirted last season...at Frenchtown High School he was all-conference three times in football and basketball, and four times in track...team captain in basketball and track as a sophomore, junior and senior...placed in the state track meet three times, and was All-State in track twice...prep grid coach was Tim Raciot...

Mike Botsford

6-2, 178 WR, Fr., + RS


Education major.



Sean Brickley 6-3½, 245 DE, Jr., 2V Pocatello, ID

A quality player with good size and hitting ability, Sean saw limited action last year, but had a very good spring which should add up to more playing time...has three quarterback sacks so far in his career...has adjusted well to the defensive line, as he was moved there from linebacker two seasons ago...listed at third on the depth chart at left end...all-conference in football, and lettered in basketball, baseball and track at Pocatello High School...prep football coach was Jerry Bird

Business major.




64

Scott Brown 6-5, 225 DE, Fr., + RS Missoula, MT

Scott played just one season of high school football...that year he was All-State and all-conference and participated in the Shrine Game...a starter on Hellgate High School's "AA" state basketball championship team in 1990...All-State in basketball and track, and the Most Valuable Field Athlete in track and Most Inspirational in basketball...third in the state in the discus and fourth in the shot put in '90...lettered four times in track, twice in basketball and once in football...prep grid coach was former Grizzly QB, Van Troxel..

General Studies major.




95

Sam Davidson 6-6, 249 DT, Jr., 2V Mercer Island, WA

The fifth (tie) leading returning tackler from last season, Sam had 31 tackles, three sacks and a forced fumble last year...had a very good spring and is listed as the backup right tackle, where he plays behind senior honors candidate Nels Kludt. . . all-conference defensive end and tight end at Mercer Island High School...Most Inspirational Player in football and basketball as a senior and team captain in both sports...also lettered in track...prep grid coach was Dick Nicole . . .

Business major.



87

Gary Burton 5-11, 165 WR, So., 1V Missoula, MT

A solid receiver with good hands, Gary is a back-up at one of the wide receiver slots behind senior honors candidate Shannon Cabunoc...made the travel squad last year as a frosh...lettered four times in track, and twice in football and basketball at Sentinel High School...first team All-State and all-conference receiver in 1988 for coach Tim Kerr, a former quarterback at Montana...first team All-State in track in 1988 and 1989...his school's Athlete of the Year as a senior...Spartans' offensive MVP as a senior...team captain in track...

Pre-Pharmacy major.




20

Mark DeBourg 5-8, 175 RB, Jr., 2V Billings, MT

Mark came on strong last season, rushing for 86 yards, and he started in one contest...was kept out of contact in spring drills because of a neck injury, and his status is unknown for the 1991 season...first team All-State defensive back at Billings Skyview High School for former Grizzly standout lineman Ron Lebsock...All-State as running back and kickoff returner...lettered three times in football and twice in track...football captain as senior...played in the Montans Shrine Game in 1987...All-Big Sky academic team pick with 3.41 GPA last year...

Business Administration major.



8

Bill Cockhill 5-9, 160 WR, So., 1V Helena, MT

Bill was named Montana's Freshman of the Year in 1990...UM's fifth leading receiver with 23 catches for 389 yards and a team-leading 16.9 yards a catch...3rd in the Big Sky and 13th in the nation, averaging 10.6 yards per punt return...all-league academic choice with 3.34 GPA...from Helena Captial High, he led "AA" in scoring as a junior in 1987 with 74 points, and was second as a senior with 78 points...All-State in 1988 and played in the Shrine Game...State Offensive Player of the Year as a senior...state record 426 all-purpose yards against C.M.R. High in '88...prep coach was Bill Tuss...

Business major.




34

Jason De Hoyos 6-1, 190 RB, So., SQ Chugiak, AK

One of the fastest players on the Grizzly team, Jason is listed fourth at halfback after spring drills...lettered in track at UM in 1990...first team All-State and all-conference as well as team MVP at Chugiak High School...as a senior rushed for 714 yards and 15 touchdowns in nine games and had 23 catches for 397 yards...coached by ex-Grizzly player Tom Huffer...prep football team was 13-0 in 1988...ran a 49.8 in the 400 meters in high school...

Science major.





55

Dan Downs 6-4, 219 LB, Fr., + RS Helena, MT

An outstanding prospect at linebacker, Dan will battle for the back-up spot at the "Mack" position in Montana's defensive scheme with fellow freshman Eric Lono...All-American, All-State and all-conference as a senior at Helena High School for coaches Gary Johnson and Tom Huddleston...MVP of his conference...participated in Montana East-West Shrine Game and also the All-American Classic...team captain in football as a senior...earned two letters in football, basketball and baseball...

General Studies major.



60

John Emmerson 6-3, 249 OG, So., SQ Polson, MT

John's scholastic and athletic plans were put on hold for a few months, as he was called to active duty when the United States became involved in Operation Desert Storm...is a promising prospect at guard...first team All-State as senior, and second team as a junior at Polson High School...placed fourth in the state in wrestling as a heavyweight and was third as a senior...all-conference at offensive tackle and linebacker two seasons...state discus champion as a senior and fifth as a junior...prep grid coach was Darren Gunlock...graduated with honors...

General Studies major.




79

Robb Dundas 6-4, 238 OT, Fr., + RS Billings, MT

Robb is an up-and-coming lineman in the Grizzly program, and is listed third at left tackle after spring drills...All-State in football and basketball at Billings West High School, and team captain in both sports...Bobby Dodd Award for Lineman of the Year in Montana....Male Athlete of the year at Billings West in 1990...McDonald's All-America honorable mention in basketball as a senior...as a junior his grid team was state runner-up in football...earned four letters in basketball, three in football, and two in track...prep grid coach was Paul Klaboe...

Business major.



37

Todd Ericson 6-2, 185 FS/Hol., So., 1V Butte, MT

Todd emerged as the starter at free safety after spring drills...one of UM's top returning tacklers with 21 stops in 1990...had an interception against McNeese State. . . as a prep at Butte Senior High he was All-State in football and played in the Shrine Game...also a very good student, with a 3.7 GPA in high school...all-conference in basketball...

Business Administration major.



45

Doak Dyer 5-10, 195 LB, So., SQ Redmond, WA

A redshirt two seasons ago, Doak is vying for playing time at the "Mike" linebacker position, and as a deep snapper...made Dean's list winter quarter with a 3.38 GPA...at Redmond High School he was an all-league center as a senior...lettered twice in football and once in wrestling...his 1988 football team advanced to the state playoffs for the first time in school history...his grid coach was Jim Sampson...

Sociology major.




94

Brian Feeley 5-11, 165 K, So., SQ Sidney, MT

A walk-on, Brian is vying for playing time at placekicker...at Sidney Senior High School he was a honorable mention all-conference kicker as a senior and a two-year letterman...as a junior his prep team won the state "A" football championship...coach was Mike Gear...also lettered three times in wrestling...

Business Administration major.






23

Greg Ferguson 5-11, 190 SS, Sr., 3V Tigard, OR

Greg is Montana's seventh leading returning tackler with 30 stops in 1990...had 10 unassisted tackles, a sack and a fumble recovery last year...listed second at strong safety behind All-American candidate Sean Dorris...Big Sky Conference All-Academic choice in 1989 and 1990 with a 3.29 GPA, and an All-District 7 academic choice last year...All-State, all-league and team MVP at Tigard High School...a sprinter in track, where he earned three letters...scholarathlete as a prep...high school football coach was Craig Hastin...
Business major.



69

Britt Fred 6-5, 235 TE/DE, Jr., 2V Helena, MT

A quality player with very good quickness for his size, Britt plays both linebacker and tight end, and should see plenty of action this season...last year had 8 tackles, and had 14 as a freshman...a 1989 and 1990 All-Big Sky Conference academic pick with a 3.20 GPA...at Helena High School he was an all-conference football player as a senior...three-year letterman in track...high school football coach was Gary Johnson...

Business major.



67

Frank Garrett 6-3, 274 OG, So., 1V Missoula, MT

Frank had a great spring and played very well as a freshman last year, and is expected to be a star in the near-future on the offensive line...was moved from defensive tackle to offensive guard as a freshman...will start at right guard...an All-State and all-conference football player at Big Sky High School...one of the top heavyweight wrestlers in the state as a senior...prep coach was Bob Eustance...

Journalism major.




12

Mike Gocioehia 6-0, 185 SS, Fr., + RS Stevensville, MT

Hard work and dedication will add up to playing time for Mike, who plays strong safety...one of three players named Defensive Scout Team award winner last year at UM...at Stevensville High School he lettered four times in football and basketball...All-State in football and basketball...played in Montana's East-West Shrine Game...prep coach was George Wasser...

Health, Physical Education major. PRONOUNCED: GO-KIH-CHEE-AH



49

Tony Goulet 6-2, 225 ILB, Sr., 1V Fullerton, CA

Tony played tight end in Montana's goal-line offense and had three catches for 3 TDs last season...from Fullerton Junior College, where he was coached by former Grizzly great Hal Sherbeck...in JC he was All-South Coast Conference and team captain as a sophomore...prepped at Valencia High School, where he was a three-year letterman in football...in one game he scored 5 TDs and rushed for 176 yards on 12 carries...all-league as a junior...senior year his team was runner-up in state...also lettered in track three times...

Business Administration major.



74

Scott Gragg 6-8, 295 OT, Fr., + RS Silverton, OR

Tremendous potential, and make that a capital T, is the best way to describe Scott's future... listed as the back-up at right tackle, and should see plenty of action as a redshir freshman this season...one of three players named MVP of Montana's Offensive Scout Team...all-conference offensive and defensive lineman at Silverton Union High School...All-American and all-conference in basketball...lettered three times in football, twice in basketball and once in track...team captain in football and basketball...prep football coach was Jim Brueneker...

Wildlife Biology major.






Mike Guevara
5-11, 175
WR, Jr., JC + RS
Clovis, CA

Mike earned a starting berth at wide receiver, but was hampered with an ankle injury in spring drills...a redshirt at UM last year and was moved from running back...from Fresno City College, where he was a two-year letterman in football and track...All-Central Valley Conference as a sophomore for coach John Volek, when he rushed for 902 yards and 7 TDs...at Clovis West High School he was All-Valley and alleague in football and track (pole vault), and team MVP in both sports...team captain in football as a senior...lettered four times in track and three times in football...

Liberal Arts major.




65

Thad Huse 6-3, 258 DT, Sr., 3V Missoula, MT

One of the top tacklers on the defensive line the past two seasons with 46 stops...had six tackles for losses as a sophomore... missed first part of the 1990 season with an (jaw) injury...had an outstanding spring and is battling Chuck Mason for the starting berth at left tackle...All-District 7 and All-Big Sky academic pick the last two years with 3.36 GPA...has two interceptions in his career...All-State selection at linebacker for coach Bob Eustance, a former UM football letterman, at Big Sky High School...all-conference in football and basketball...

Political Science major with plans to pursue a law degree.



21

Scott Gurnsey 5-11, 180 WR, Fr., +RS Tumwater, WA

Scott showed great promise as a freshman last year...will see plenty of action this year, and is competing for UM punting job...his Tumwater High School football teams won state titles in 1987 and 1989...league MVP in football in 1988 and 1989...All-State defensive back three times and All-State at receiver once...played in All-State games in football and baseball...also All-State in baseball, and all-league twice in basketball...earned nine letters a prep, including three in football and basketball...team captain in football and basketball...team captain in football coach was Sid Otton...

Business major.



63

Keith Jones 6-4, 235 DE, Fr., + RS Portland, OR

Extremely fast, Keith opened some eyes when he had five sacks in Montana's spring game...should get a lot of playing time at right end...all-conference in football at Benjamin Franklin High School...named Most Valuable Defensive Lineman in league as a senior...Shrine Game selection...team captain in football...also lettered in basketball and track...prep grid coach was Frank Geske...

General Studies major.



18

Erik Hendrickson 6-2, 180 DB, Sr., 2V Missoula, MT

A hard-working player, Erik adds good depth to the secondary, and to UM's special teams...two-year letterman for the Grizzlies...was named to the Big Sky's all-academic team last year with 3.12 GPA...football and track letterman at Sentinel High School...team captain in track as a senior...named one of UM's Outstanding Scout Team Players of the Year on defense in 1988...prep grid coach was Tim Dennison...

Business major.




42

Gary Kaiser 6-0, 185 FS, Jr., 1V Boise, ID

Gary started three games last season...is the fourth leading returning tackler at UM...last year he had 35 tackles, two of which were for losses, one forced fumble, and one fumble recovery...listed as the backup at free safety, and can also play strong safety...three-sport letterman at Boise High School...second team All-State in football in 1987, and All-Metro that year...All-State honorable mention as a junior...All-Southern Idaho as a senior...lettered twice in football and basketball and once in track...high school coach was Rich Gagnon...

Business Administration major.





3

Brad Lebo 6-4, 210 QB, Jr., 2V Post Falls, ID

Brad has played in 13 career games, going 53x103-4 for 51.5 percent for 687 yards and 3 TDs...he and former QB Grady Bennett combined for 20 of 24 passes (Lebo was 8x11) to set a school record of 83.3 percent against Thomas More College last season...at Lewistown High School he passed for 2,254 yards and 24 TDs, completing a school record 67 percent of his passes as a senior...All-State in football, basketball and baseball...in 1987 was Idaho's Back of the Year, and a USA Today All-American...prep coach was Nick Menegas...

Business major. PRONOUNCED: LEE-BOE.



MONTANA

48

Eric Lono 6-2, 225 ILB, Fr., + RS Waimanalo, HI

A redshirt at UM last year, Eric is listed as the back-up at "Mack" linebacker, along with another promising freshman, Dan Downs...All-State, All-Oahu, all-conference at St. Louis High School in Honolulu...played for Calvin Lee, brother of former Montana offensive coordinator Tommy Lee...prepped at same school as senior receiver/returner Shannon Cabunoc...lettered three times in football...St. Louis High was Oahu Prep Bowl and Interscholastic League of Hawaii champions in 1987-88-89...

Business major. PRONOUNCED: LOW-NO



46

Chad Lembke 6-0, 230 ILB, Jr., 2V Butte, MT

Montana's second-leading returning tackler, Chad will start at the "Mike" linebacker position...last year had 41 tackles, 22 of which were unassisted, along with two sacks and three tackles for losses...also a key member of the special teams...All-State and all-conference at Butte High School...one of four Butte products who could start for the Griz...1988 Shrine Game participant...coached by Jon McElroy...one of stronger players on the team with 365-pound bench press...

Business major.




28

Cleve Malmstrom 6-0, 204 RB, Fr., + RS Helena, MT

Walked on from Helena High School where he was a standout in football and track...unanimous first team all-conference pick in football...team MVP on offense...rushed for a school-record 259 yards in a game...also set a school record with a 4.41 time in the 40...high point man on the track team as a junior and senior...team captain in track two seasons, and his team was division champion in 1990...lettered three times in track and twice in football...head coach was Gary Johnson...

Business major and plans to pursue a career in computers.



35

Paul LeProwse 6-0, 220 ILB, Sr., 3V Butte, MT

Paul will start at "Mack" linebacker...UM's No. 3 returning tackler with 37 stops last season, and also had four tackles for losses...was the Big Sky's Defensive Player of the Week for his game vs. Eastern New Mexico, UM's opener in 1989...in that game he had seven tackles 2 sacks, a forced fumble, and returned a kickoff 86 yards for a TD...has 23 career games (the '89 ENM game was the only one he played in that year)...has 58 career tackles, three sacks, and six tackles for losses...All-State and all-conference at Butte High School for coach Jon McElroy...also lettered in wrestling and track...

Business major.




70

Joe Martin 6-5, 265 OC, So., 1V Anchorage, AK

Joe has worked hard in the weight room and the practice field, and has steadily improved...is the heir-apparent to All-American candidate Chad Germer's center position in the future...played a lot last year after redshirting in 1989...All-State in football as a senior...all-conference on offense and defense as a junior and senior at Bartlett High School...also all-conference basketball player...team captain in football as a senior...prep coach was Gary Beller...nominated for appointment at the United States Military Academy...

Business major.





89

Chuck Mason 6-5, 271 DT, So., 1V Bigfork, MT

Chuck emerged as the starter at left tackle after spring drills, and has all of the tools to be a great player at Montana...had five tackles and a pass deflection last year...moved from tight end to defensive end, and could play several positions because of his outstanding strength and speed...Montana Gatorade Player of the Year as a senior at Big Fork High School...played in Montana's East-West Shrine Game...Scholastic Coach Magazine Montana Player of the Year...also all-conference in basketball and track...had offers from Washington, Cal and Wyoming...

Business major.




92

Shawn Merz 6-5, 228 DE, So., 1V Longview, WA

Another up-and-coming young player on the Grizzly defensive line, Shawn makes up for his lack of bulk with good quickness...had 7 tackles and two sacks last season...listed number two at right end after spring drills...a two-time all-conference tight end at Mark Morris High School...named his high school's Offensive Player of the Year as a senior...also twice all-conference in basketball...an outstanding rodeo athlete, he was the state champion roper in Washington in 1988...prep football coach was John Sapinsky.

Forestry major. PRONOUNCED: MURRZ.



98

Kelly McCallum 6-5, 244 DE, Jr., 2V Bend, OR

Kelly's speed makes him an excellent pass rusher, and he should get plenty of chances to show his stuff this season...had 9 tackles, a sack, and a tackle for a loss last season...overcame a leg injury two seasons ago, suffered against Nevada...listed as the back-up at left end behind honors candidate Kirk Murphy...a redshirt at UM in 1988...two times an All-State selection at Bend High School...Oregon Shrine Game participant....twice all-conference in football and basketball...football coach was Gary Mires...scholar-athlete as a prep with 3.2 GPA...

General Studies major.



41

Kyle Mirich 6-0, 195 OLB, Sr., 3V Butte, MT

Kyle is a veteran player at UM, playing in 22 straight games and will start at "Hero," or outside linebacker in 1991...had 10 tackles in '90, and 21 the previous season, starting once...named to Big Sky's all-academic team the past two years with a 3.34 GPA...second team All-State linebacker at Butte High School for coach Jon McElroy...played in East-West Shrine Game...recipient of Milan Lazetich Award as a prep...member of the National Honor Society with 3.77 GPA in high school...

Business Management major. PRONOUNCED: MEAR-ICH.



51

Scott McCoy 6-5, 261 OT, Sr., 3V Shelton, WA

One of the most versatile linemen at Montana, Scott will start at left tackle this season...has started at guard in his career, played center, and moved to tackle this past spring...has been an All-Big Sky academic team pick the last two years with a 3.05 GPA, and was one of 18 UM players sohonored last year...a three-year letterman at Shelton High School...all-league twice in football...lettered three times in basket ball...grid coach was Jack Stark...an honors student in high school with a 3.50 GPA...

Geology major




33

Marc Monestime 5-11, 193 RB, Jr., 1V Thousand Oaks, CA

Montana's leading rusher last season with 460 yards...had a career-high 80 yards rushing in road win at Weber...originally signed with the Grizzlies in 1988...played one season at Moorpark College, where he started...at Thousand Oaks High School he rushed for 4,381 yards and 31 TDs...Ventura County Player of the Year in 1987...played in the prestigious "Super 60" North-South Game...his Bob Richardscoached teams won league titles his junior and senior seasons, and the C.I.F. championship in 1987...

Communications major.
PRONOUNCED: MONN-ESS-TEAM.






68

Dan Ortt 6-3, 230 OG, Fr., + RS Billings, MT

A promising young player, Dan is the back-up at right guard and is a talented underclassman...at Billings West High School he was honorable mention All-State at tight end as a senior...all-conference pick at tight end and defensive end...All-City tight end...team captain as a senior...Montana East-West Shrine Game participant...two-year letterman in football for coach Paul Klaboe...also lettered in basketball...

General Studies major



59

Bryan Payne 6-5, 282 OG, Jr., 2V Greenacres, WA

Bryan is a quality young lineman who has seen lots of action the past two seasons...he is behind senior honors candidate Steve Premock at right tackle...an All-State selection and Washington Shrine Game participant at University High School in Spokane...first team all-league and All-Valley in 1987...an outstanding track man as a prep with best of 175 feet in the discus and 55 feet in the shot put...also lettered in basketball...high school football coach was Bob Bartlett...

Communications major.



14

Tony Rice 5-10, 175 RB, Jr., 2V North Bend, OR

The Grizzlies' second leading rusher last year, Tony had 366 yards on just 64 carries for a 5.6-yard average...had a careerhigh 112 yards rushing in final game at Idaho State last year...had a career-high 3 touchdowns at Northern Arizona in 1989...was UM's leading return rusher last year with 353 yards...voted UM's Outstanding Freshman in '89...All-State at North Bend High School and played in the Oregon Shrine Game...an all-conference baseball player as a prep...high school coach was former Grizzly Howard Johnson...

General Studies major.



5

Tony Roberts 5-9, 177 WR, Sr., 2V Vancouver, WA

Tony emerged as a starter after spring drills...had 8 receptions for 102 yards last season...lettered in track at UM last year...led Yakima Junior College in kickoff returns and receiving yards in 1988, and was team captain and all-conference as a freshman...originally started his college football career at Eastern Washington University...was one of the top sprinters in the state for Columbia River High School, where he was track MVP and captain as a junior and senior...two-year letterman in football...has run a 10.5 in the 100 and 21.8 in the 200...

Business Administration major.



52

Dennis Scates 6-3, 234 ILB, Fr., + RS Spokane, WA

One of four talented redshirt freshmen linebackers (along with Downs, Lono and Garrett Venters), Dennis is vying for playing time at the "Mike" linebacker position...one of three players named MVP of UM's Defensive Scout Team...All-State, all-conference, team captain and team MVP in football at Rogers High School...earned three letters in football, basketball and track...Greater Spokane League Player of the Year in 1989...played in state all-star game...team captain in basketball as well...

General Studies major.



39

Kurt Schilling 6-0, 200 OLB, Fr., + RS Shelby, MT

Kurt is a promising young player, and was moved from running back to outside linebacker in spring drills...is listed as the back-up at "Hero" behind senior Kyle Mirich...also named MVP of the Grizzlies' Defensive Scout Team...earned 11 letters as a star athlete at Shelby High School...All-State in football four times...all-conference in football and basketball...earned four letters in football and basketball, two in track and one in golf...prep team was state champion in 1988 in football...team captain in football and basketball...football coach was Clayton Davis...

General Studies major.





96

Mike See 6-2, 216 WR, Sr., 2V Great Falls, MT

Mike has steadily improved his pass-catching ability and speed and had an excellent spring...he will be a go-to player this season...All-Big Sky academic team selection with a 3.0 GPA...at Great Falls High School he was first team All-State and a Montana Shrine Game participant...team captain as a senior... team MVP on offense...lettered twice in basketball and three times in track...the Bison finished second in the state in football his junior season...grid coach was Dale Pohle...

Business Management major.



78

Kurt Sheperd 6-3, 287 OT, Fr., + RS Missoula, MT

Continued hard work could add up to playing time for Kurt, a walk-on, who is vying for playing time at right tackle...prepped at Sentinel High School where he lettered twice in football and track, and once in wrestling...his coach was former Grizzly quarterback Tim Kerr...received Wayne Howard Memorial Award (student-athlete) in '89...attending Montana on UM Presidential Leadership Scholarship...Dean's list last year with 3.87 GPA...

Secondary Education major.



16

Dethrick Slocum 5-11, 188 CB, Sr., 1V Fresno, CA

Dethrick will more-than-likely start at right corner for the Grizzlies...emerged as the starter after spring drills...started three games last season and had 16 tackles and forced two fumbles...came to UM from Fresno City College...JC team's Defensive Player of the Year as a sophomore...honorable mention All-State...All-Central Valley Conference first team pick...had 3 interceptions and a blocked punt at FCC in 1989...played junior college ball with Grizzly receiver Mike Guevara...

Business major.



Gregg Smerker 6-3, 249 DT/DE, Sr., 3V Great Falls, MT

Gregg was an honorable mention All-Big Sky Conference choice last year...last year he had 24 tackles...in 1989 had 35 tackles, two sacks, and a fumble recovery...will start for the second straight season at right end...had 12 tackles as a redshirt freshman in '88...lettered in track at UM in 1990...at C.M. Russell High School he was All-State and all-conference for Rustler coach Jack Johnson...standout baseball player and a two-year letterman in track...

Business Administration major.



Darrin Stringer
5-8, 173
CB/KOR, Sr., 1V
Vacaville, CA

Darrin had an excellent spring and will start at left cornerback...9th leading returning tackler with 26 stops, and also had 11 pass deflections and 3 interceptions...fifth in the Big Sky 100 meters in 1991, running a 10.31...from Solano Junior College where he was an all-conference football player and track athlete...JC coach was Ron Beverly...lettered in football and track at Vacaville High School, where he was MVP in both sports as a senior...state 100-meter champion in 1988...his 1987 football team was conference champion, as was his 1989 JC team...

Sports Studies major.



31

Brent Swenson 6-2, 202 SS, Fr., +RS Glasgow, MT

A redshirt last season, Brent is vying for playing time at "Fox" or free safety at UM...listed third on the depth chart there after spring drills...first team All-State at safety, receiver and returner in 1989...first team all-conference in football and basketball, and team captain in both sports as a senior...eight letters at Glasgow High School, earning three each in football and basketball and two in track...

Secondary Education major.





Marvin Turk 6-1, 193 WR, Sr., 1V Sacramento, CA

Marvin is UM's fourth leading returning receiver...last year he had 11 catches for 131 yards...vying for starting job...from American River Junior College...JC team went 11-1 his sophomore year...coach was Larry Ghilardi...named team MVP and first team All-Camino Norte League twice...first team All-Northern California and second team All-State in 1989...at Kennedy High School he was All-Metro in football and basketball three times...All-Northern California in football in 1987...Grid-Hoop All-American in 1988...played in the Northern California All-Star game...

Psychology major.



Mark Von Appen

Mark has very good hands and runs solid pass route, and just needs more consistency to see playing time...ranked third at one of the receiver positions after spring drills...All-San Francisco Bay Area and allconference as a senior at Saint Francis High School in San Francisco...his prep teams won the Central Coast Section championship in 1989 and was second the year before...earned two letters in football and three in track...high school grid coach was Ron Calcagno...

General Studies major.



Jay Turner 6-4, 235 DE, Fr., + RS Marysville, WA

With more experience Jay will be a valuable asset on the defensive line...vying for playing time at left end...All-State as a senior at Marysville High School...All-Area and all-conference his junior and senior seasons...earned three letters in football, three in basketball and one in track...team captain in football and basketball...prep coach was Scott Stokes...

Math major.



Garrett Venters 6-3, 232 ILB, Fr., + RS Richland, WA

An outstanding young prospect, Garrett is vying for playing time at the "Mike" linebacker slot...All-State and All-Big Nine Conference first team pick...co-Defensive MVP of the conference as a senior...first team all-conference in 1988 and 1989...team captain in football in '89...three letters in football and two in track...won league grid championships in 1987-88-89...high school football coach was Lonnie Pierson...prep nickname was "Dr. Doom"...

General Studies major.




6-0, 180 WR, Fr., + RS Cupertino, CA



Bert Wilburger 6-3, 188 QB, Fr., + RS Ashland, OR

The Offensive Player of the Year in the state of Oregon as a senior, Bert is not only an outstanding passer, but has excellent feet as well...is the back-up signal caller behind junior Brad Lebo...first team All-State in football as a senior...all-conference in football, basketball and baseball...earned nine letters at Ashland High School, three each in football, basketball and baseball...team captain in football and baseball in 1989 and 1990...teams won conference grid championships in 1988 and 1990, and the state title in '90...prep football coach was Jim

General Studies major.



Chad Wilson 6-1, 190 WR, So., SQ Billings, MT

Has steadily improved his pass-catching ability, and had two grabs for 54 yards last year, including a 50-yard TD catch against Thomas More College...hampered in spring drills with a severe leg injury, and status for 1991 is unknown... has very good speed and lettered on the Grizzly track team the past two seasons...instrumental in Skyview High School's 1988 State "AA" Track Championship...three times All-State in track...All-State wide receiver in 1987...lettered three times in football and track...prep coach was Ron Lebsock... Business major.



-New Grizzlies-

MATT WELLS - WR-Quick and elusive, 4.5 in the 40, 5-5, 170, Ashland High School

HIGH SCHOOL

Coach: Jim Nagel Field of study: Business GPA 3.8

All-State, All-Conference, Shrine Game, Captain 69 catches - 1,365 yards - 16 touchdowns

COREY FALLS - WR-Fast and great hands, 4.5 in the 40, 6-1, 202, South Medford High School

Coach: Larry Walker

Field of study: Law Enforcement All-State, All-Conference, Shrine Game, Captain, League's MVP, Captain 215 carries - 1,250 rushing, 14 touchdowns - 2,160 all-purpose yards

JEFF MCELROY - WR—Gets open, smart and tough, 4.6 in the 40, 6-0, 180, CMR High School

Coach: Jack Johnson Field of Study: Business

All-State, All-Conference, Shrine Game

Caught 88 passes in 1990 for 1,600 yards and 25 touchdowns.

Holds CMR receiving records, most receptions in game—12, most receptions in season—88, and most receptions in career-128

JAMER BARTELL - DB-4.6 in the 40, 5-11, 180, CMR High School

Coach: Jack Johnson Academic interest: Business All-State, All-Conference, Shrine Game Blocked 3 punts and had 3 interceptions

DAVE DICKENSON - QB—Leader, talented, good arm, 84 passing and rushing TDs in high school, 4.7 in the 40, 5-10, 165, CMR High School Coach: Jack Johnson

Field of Study: Math or Science, high school GPA 4.0

24 - 0 record as quarterback

Holds all CMR's passing records
All-State, Shrine game, All-American, MVP Award, Captain, USA Today's Player of the Year

SCOTT SPRAGGINS - RB—Scott was second leading rusher in state. He had seven games with over 100 yards and one over 200 yards. 4.5 in the 40, 5-10, 185, Great Falls High School Academic interest: Physical Therapy, high school GPA 3.4

Coach: Dale Poble

All-State, All-Conference, Shrine Game

All-time season leading rusher at Great Falls. Most valuable offensive player Total offense—1,496 yards, 15 touchdowns, 7.5 yards per carry

JOE DOLL - DB-Quick & great athlete, 4.5 in the 40, 5-9, 160, Great Falls High School

Coach: Dale Pohle Academic interest: Business, high school GPA 3.3

All-Conference, Shrine Game

48 tackles, 10 assisted tackles, 4 interceptions

Led state in punt returns - averaged 24.2 per return

ERIC SIMONSON - OL-Aggressive, good all-around athlete, 4.9 in the 40, 6-5, 244, Plen-

tuwood High School Coach: Ron Smith

Field of study: Math, high school GPA 3.3

All-State, All-Conference, Shrine Game

JIM MIRES - PUNTER-Strong leg, 5.0 in the 40, 6-2, 220, Glasgow High School

Coach: Pat Petrino

Academic interest: Business, high school GPA 3.0

All three years of punting at Glasgow, Jim averaged over 40 yards a kick All-State, All-Conference, Shrine Game

BILL WHITE - OL/DL-Hard-nosed and quick, 4.9 in the 40, 6-4, 245, East Valley H.S., Spokane WA

Coach: Ray Stookey Academic interest: Math, high school GPA 3.3

All-State, All-Conference, Shrine Game

KELLY STENSRUD - RB—Balance, acceleration and power, led state in rushing 1577 yards last season, averaging 8.0 yards per carry. Had one game of 303 yards rushing. 4.7 in the 40, 5-11, 175, Hellgate High School

Coach: Van Troxel

Academic interest - Business

All-State, Shrine Game, MVP Award, Montana Offensive Player of the Year

MIKE KOWALSKI - DB/RB-Tough and competitive, 4.8 in the 40, 5-10, 175, Cutbank High

Coach: Ron Kowalski (his father)

Scored 33 touchdowns and 54 PATS, rushed for 1,985 yards for an average of 8.1. Averaged 165.4

yards a game rushing.

Career touchdowns—51, career yards—3,591

Field of study: Business, high school GPA 3.4

All-State, Shrine Game, Team Captain

YOHANSE MANZANAREZ - LB-Talented with great ability, 4.7 in the 40, 6-3, 220, Great

Falls High School Coach: Dale Pohle

Led his team in tackles and assists

Field of study: Physical Therapy, high school GPA 3.2 All-State, Shrine Game, Captain

103 tackles, 51 assists, 3 sacks

Most Valuable Defensive Player at G.H.S

TROY LUCAS - OL-Quick and strong, 4.9 in the 40, 6-3, 245, Canby High School, Oregon

Coach: Erv Garrison Field of study: Undecided, high school GPA 3.2

All-State, Shrine Game

RICH GOCKLEY - DL-Tremendous athlete, 4.9 in the 40, 6-4, 245, Mead High School,

Spokane, WA Coach: Mike McLaughlin Field of study: Math All-State, Shrine Game

BOB FENTON - OL—good run and pass blocker, 5.2 in the 40, 6-4, 241, South Medford High

School, Oregon Coach: Rod Rumrey

Field of study: Undecided All-State, Shrine Game

SHALON BAKER - WR-Fast and talented 4.3 in the 40, 5-7, 185, Evergreen High School,

Vancouver, Washington Coach: Jon Eagle

Academic interest: Business

All-State, All-Conference, Shrine Game, MVP 81 career catches for 17.8 yards per catch and 1,442 yards

Averaged 27.0 yards per kickoff return and 14.5 on punt returns

JOHN DANIELS - WR-Fast and talented, 4.5 in the 40, 6-0, 175, Mead High School, Spokane WA

Coach: Mike McLaughlin

Academic interest: Education/Business All-State, Shrine Game

JUNIOR COLLEGE

DAN BISE - OL-Good feet and quickness, 5.0 in the 40, 6-5, 275, Redwood JC Coach: Fred Whitmire All-Conference

Bob Seaman, Line coach at Redwood JC says, "Dan is one of the best offensive lineman in all of the California JC ranks. His size and quickness allow him a consistent dominance over opponents

MIKE CARLSON - WR-Super hands and feet, 4.5 in the 40, 6-0, 180, Santa Rosa JC Coach: Marv Mays Mike caught 79 passes and averaged 18 yards a catch in 1990 First Team All-State, MVP

Marv Mays states, "Mike is the best receiver in the league and one of the top receivers in all junior college football.

JEFF HORTSCH - WR—Fast with a 4.4 in the 40, 5-10, 175, Santa Rosa JC Jeff caught 67 passes in 1990 and averaged 16 yards per catch Coach: Mary Mays

Major: Health/Physical Education

All-Conference

Coach Mays quotes on Jeff, "Jeff is competitive, plus will catch any ball near him. He is one of the best ever to play at Santa Rosa JC.

CHAD NELSON - OL-Good pass blocker, 5.1 in the 40, 6-6, 280, Merced JC

Coach: Tony Lewis All-Conference

Coach Lewis says of Chad, "He is a fine blocker, a strong young man and truly a leader. Chad will be a dominant player for Montana.

JASON KLOHS - OT-Pass Blocker, big, strong & solid, 5.3 in the 40, 6-5, 298, College of the Redwoods

Coach: Fred Whitmire Field of study: Education

All-State

Coach Whitmire says, "He is the best lineman ever to come out of Redwood JC. This athlete has the potential to play in the NFL if he continues to develop as he should.

CARL FRANKS - CORNER-Fast, great corner guy, 4.4 in the 40, 5-10, 175, Delta JC Coach: Jack Jordon

Field of study: Criminal Justice

All-Conference

9 interceptions

Coach Jordon, "Outstanding player, intelligent and talented. He can run, has good hands and in addition, Carl will get after you

JAMES CATON - WR-Fast, super hands, 4.5 in the 40, 5-9, 170, American River JC Coach: Larry Ghilardi

All-Conference

Caught 50 passes and returned punts for average of 11.5 yards

Coach Ghilardi says, "James can truly run and is a very good receiver. He is one of the best in all
of the California junior colleges. Among his assets are soft hands, good acceleration, peripheral vision and a sense of timing

QUENTIN BURNS - CORNERBACK—Very fast with 4.5 speed in the 40, 5-10, 175, Laney JC Coach: Stan Peters

Academic interest: Health and Physical Education

All-Conference

7 interceptions

Tilletrepions Coach Peters says, "He will be an impact player in any program because he has no weaknesses. Maybe his finest quality is his ability to make big plays against both the run and pass."

STACY EDWARDS - CORNERBACK-4.5 in the 40, 5-10, 175, Walla Walla JC


Coach: Mike Levens

Academic interest: Rusiness

All-Conference, Most Valuable Defensive Player


Coach Levens says, "Stacy is a super athlete that can do it all. His obvious attributes are jumping ability, reaction time, quickness and natural instincts.

NOTE: Recruited junior college players included in sketches, pages 16-25, if they participated in spring practice.











—1991 Grizzly Alphabetical Roster—



No Name	Pos.	Ht.	Wt.	Year	Exp.	Hometown (School)
90 - Lance Allen	DE	6-2	243	So.	1V	Butte, MT (Butte Senior HS)
- Dave Amick	OL	6-2	250	So.	HS/RS	Missoula, MT (Hellgate HS)
7 - Dan Anderson	SS	6-0	196	Jr.	JC	Yuba, CA (Yuba HC)
66 - Warren Arledge	OT	6-3	255	Fr.	HS/RS	Bozeman, MT (Bozeman HS)
- Shalon Baker	WR	5-7	185	Fr.	HS	Vancouver, WA (Evergreen HS)
75 - Jason Barker	OT	6-6	290	Sr.	1V	Layton, UT (Dixie JC)
- Jamer Bartell	DB	5-11	180	Fr.	HS	Great Falls, MT (C.M. Russell HS)
- Dan Bise	OT	6-5	275	Jr.	JC	Newberg, OR (Col. of Redwoods)
25 - Mike Botsford	WR	6-2	178	Fr.	HS/RS	Frenchtown, MT (Frenchtown HS)
- Garrett Bretz	DT	5-8	215	Fr.	HS/RS	Orofino, ID (Orofino HS)
99 - Sean Brickley	DE	6-31/2	245	Jr.	2V	Pocatello, ID (Pocatello HS)
64 - Scott Brown	DE	6-5	235	Fr.	HS/RS	Missoula, MT (Hellgate HS)
24 - Duane Bull	RB	5-9	200	Fr.	HS/RS	Calgary, Alberta (Foothills HS)
- Quentin Burns	CB	5-10	175	Jr.	JC	Hayward, CA (Laney JC)
87 - Gary Burton	WR	5-11	165	So.	1V	Missoula, MT (Sentinel HS)
81 - Shannon Cabunoc	WR/KOR	5-5 6-0	155	Sr.	3V JC	Waipahu, HI (St. Louis HS)
- Mike Carlson	WR WR	5-9	180 170	Jr.	JC	Ukiah, CA (Santa Rosa JC)
- James Caton 8 - Bill Cockhill	WR/PR	5-9 5-9	160	Jr. So.	JC 1V	Sacramento, CA (American River JC) Helena, MT (Helena Capital HS)
10 - Guy Croy	WR	5-10	170	Fr.	HS/RS	Ennis, MT (Ennis HS)
- John Daniels	WR	6-0	170	Fr.	HS HS	Spokane, WA (Mead HS)
95 - Sam Davidson	DT	6-6	249	Jr.	2V	Mercer Island, WA (Mercer Island HS)
20 - Mark DeBourg	RB	5-8	175	Jr.	2V	Billings, MT (Skyview HS)
34 - Jason De Hoyos	RB	6-1	190	So.	SQ	Chugiak, AK (Chugiak HS)
- Dave Dickenson	QB	5-10	165	Fr.	HS	Great Falls, MT (C.M. Russell HS)
- Joe Doll	DB	5-9	160	Fr.	HS	Great Falls, MT (Great Falls HS)
9 - Sean Dorris	FS/SS	6-3	202	Jr.	2V	Couer d'Alene, ID (Couer d'Alene HS)
55 - Dan Downs	LB	6-4	219	Fr.	HS/RS	Helena, MT (Helena HS)
15 - Kirk Duce	K/P	5-10	175	Sr.	3V	Missoula, MT (Hellgate HS)
79 - Robb Dundas	OT	6-4	238	Fr.	HS/RS	Billings, MT (Billings West HS)
45 - Doak Dyer	LB	5-10	205	So.	SQ	Redmond, WA (Redmond HS)
- Stacy Edwards	CB	5-10	175	Jr.	JC	Pasco, WA (Walla Walla JC)
60 - John Emmerson	OG	6-3	249	So.	SQ	Polson, MT (Polson HS)
37 - Todd Ericson	FS/Hol.	6-2	185	So.	1V	Butte, MT (Butte HS)
83 - Todd Evinrude	DL	5-9	225	Fr.	HS/RS	Glendive, MT (Glendive HS)
- Corey Falls	WR	6-1	202	Fr.	HS	Medford, OR (S. Medford HS)
94 - Brian Feeley	K	5-11	165	So.	SQ	Sidney, MT (Sidney HS)
- Bob Fenton	OL	6-4	241	Fr.	HS	Medford, OR (S. Medford HS)
23 - Greg Ferguson	SS	5-11	190	Sr.	3V	Tigard, OR (Tigard HS)
- Carl Franks	CB TE/LB	5-10 6-5	175 249	Jr.	JC 1V	Stockton, CA (Delta JC)
69 - Britt Fred 67 - Frank Garrett	OG	6-3	274	So. So.	1V 1V	Helena, MT (Helena HS)
61 - Chad Germer	OC OC	$6-6^{1/2}$	282	Sr.	3V	Missoula, MT (Big Sky HS) Three Forks, MT (Three Forks HS)
73 - Damon Gilbreth	OG	6-5	288	Sr.	2V	Kirkland, WA (Wenatchee JC)
- Rich Gockley	DL	6-4	245	Fr.	HS	Spokane, WA (Mead HS)
12 - Mike Gocioehia	FS	6-0	185	Fr.	HS/RS	Stevensville, MT (Stevensville HS)
49 - Tony Goulet	ILB	6-2	225	Sr.	1V	Fullerton, CA (Fullerton JC)
74 - Scott Gragg	OT	6-8	295	Fr.	HS/RS	Silverton, OR (Silverton HS)
1 - Mike Guevara	WR	5-11	175	Jr.	JC/RS	Clovis, CA (Fresno CC)
21 - Scott Gurnsey	WR	5-11	180	Fr.	HS/RS	Tumwater, WA (Tumwater HS)
- Charlie Hakwins	DT	6-3	282	Jr.	JC	Anderson, CA (Shasta JC)
18 - Erik Hendrickson	FS	6-2	180	Sr.	2V	Missoula, MT (Sentinel HS)



-1991 Grizzly Alphabetical Roster—



- 33						
No. Name	Pos.	Ht.	Wt.	Class	Exp.	Hometown (School)
65 - Thad Huse	DT	6-3	258	Sr.	3V	Missoula, MT (Big Sky HS)
63 - Keith Jones	DE	6-4	235	Fr.	HS/RS	Portland, OR (Jackson HS)
86 - Gary Johnson	DL	6-4	230	Jr.	TR/RS	Big Timber, MT (Dickinson St.)
42 - Gary Kaiser	SS	6-0	185	Jr.	1V	Boise, ID (Santa Clara)
- Jason Klohs	OT	6-5	298	Jr.	JC	Greshmam, OR (Col. of Redwoods)
91 - Nels Kludt	DT	6-5	262	Sr.	3V	Orofino, ID (Orofino HS)
- Mike Kowalski	DB/RB	5-10	175	Fr.	HS	Cut Bank, MT (Cut Bank HS)
3 - Brad Lebo	QB	6-4	210	Jr.	2V	Post Falls, ID (Lewiston HS)
46 - Chad Lembke	ILB	6-0	230	Jr.	2V	Butte, MT (Butte HS)
35 - Paul LeProwse	ILB	6-0	220	Sr.	3V	Butte, MT (Butte HS)
48 - Eric Lono	LB	6-2	225	Fr.	HS/RS	Honolulu, HI (St. Louis HS)
- Troy Lucas	OL	6-3	245	Fr.	HS	Canby, OR (Canby HS)
28 - Cleve Malmstrom	RB	6-1	200	Fr.	HS/RS	Helena, MT (Helena HS)
- Yohanse Manzanarez	LB	6-3	220	Fr.	HS	Great Falls, MT (Great Falls HS)
70 - Joe Martin	OC	6-5	265	So.	1V	Anchorage, AK (Bartlett HS)
89 - Chuck Mason	DT	6-5	271	So.	1V	Bigfork, MT (Bigfork HS)
98 - Kelly McCallum	DE	6-5	244	Jr.	2V	Bend, OR (Bend HS)
51 - Scott McCoy	OT	6-5	261	Sr.	3V	Shelton, WA (Shelton HS)
- Jeff McElroy	WR	6-0	180	Fr.	HS	Great Falls, MT (C.M. Russell HS)
92 - Shawn Merz	DT	6-5	228	So.	1V	Longview, WA (Mark Morris HS)
- Jim Mires	P	6-2	220	Fr.	HS	Glasgow, MT (Glasgow HS)
41 - Kyle Mirich	OLB	6-0	195	Sr.	3V	Butte, MT (Butte HS)
85 - Mike Miura	WR	6-0	180	Fr.	HS/RS	Waikoloa, HI (Hawaii Prep HS)
33 - Marc Monestime	RB	5-11	193	Jr.	1V	Thousand Oaks, CA (Moorpark Col.)
71 - Kirk Murphy	DE	6-3	255	Sr.	3V	Polson, MT (Polson HS)
- Chad Nelson	OL	6-6	280	Jr.	JC	Chowchilla, CA (Merced JC)
53 - Tom Nybo	DB	6-0	185	So.	HS/RS	Helena, MT (Helena HS)
68 - Dan Ortt	DE	6-3	229	Fr.	HS/RS	Billings, MT (Billings West HS)
59 - Bryan Payne	OT	6-5	282	Jr.	2V	Greenacres, WA (University HS)
62 - Steve Premock	OT	$6-4^{1/2}$	296	Sr.	1V	Roseville, CA (Sierra JC)
14 - Tony Rice	RB	5-10	175	Jr.	2V	North Bend, OR (North Bend HS)
5 - Tony Roberts	WR	5-9	177	Sr.	2V	Vancouver, WA (Yakima JC)
52 - Dennis Scates	ILB	6-3	234	Fr.	HS/RS	Spokane, WA (Rogers HS)
39 - Kurt Schilling	OLB	5-11	200	Fr.	HS/RS	Shelby, MT (Shelby HS)
96 - Mike See	WR	6-2	216	Sr.	2V	Great Falls, MT (Great Falls HS)
27 - Jarrod Shew		5-11	180	Fr.	HS/RS	Helena, MT (Helena HS)
78 - Kurt Sheperd	OT	6-3	287	Fr.	HS/RS	Missoula, MT (Sentinel HS)
- Eric Simonson	OL	6-5	244	Fr.	HS HS	Plentywood, MT (Plentywood HS)
16 - Dethrick Slocum	CB	5-11	188	Sr.	1V	Fresno, CA (Fresno CC)
77 - Gregg Smerker	DT/DE	6-3	249	Sr.	3V	Great Falls, MT (C.M. Russell HS)
- Scott Spraggins	RB	5-10	185	Fr.	HS	Great Falls, MT (Great Falls HS)
- Kelly Stensrud	RB	5-10	175	Fr.	HS	Missoula, MT (Hellgate HS)
17 - Darrin Stringer	CB/KOR	5-8	173	Sr.	1V	The state of the s
31 - Brent Swenson	SS S	6-3	202	Fr.	HS/RS	Vacaville, CA (Solano CC)
11 - Marvin Turk	WR	6-2	193	Sr.	1V	Glasgow, MT (Glasgow HS)
93 - Jay Turner	DE	6-4	229			Sacramento, CA (American River CC)
50 - Garrett Venters	ILB	6-3	232	Fr.	HS/RS	Marysville, WA (Marysville HS)
				Fr.	HS/RS	Richland, WA (Richland HS)
84 - Mark Von Appen	WR	6-0 5-5	180	Fr.	HS/RS	Cupertino, CA (St. Francis HS)
- Matt Wells	WR	5-5 6-4	170	Fr.	HS	Ashland, OR (Ashland HS)
- Bill White	OL/DL	6-4	245	Fr.	HS HS/BS	Spokane, WA (East Valley HS)
6 - Bert Wilburger	QB	6-3	188	Fr.	HS/RS	Ashland, OR (Ashland HS)
80 - Chad Wilson	WR	6-1	190	So.	SQ	Billings, MT (Skyview HS)
v - vareiti lettere mon: Il - lunio	r , allogo, HS Hi	an school. D	- Wadahin	· · · · · · · · · · · · · · · · · · ·	ad mannahan	bas pot lottopod




Composite Schedule-






Kelly McCallum



Frank Garrett



Britt Fred

August 31 Minnesota-Duluth @ Montana State (1:05 p.m. MDT)
Eastern New Mexico @ Northern Arizona (6:05 p.m. MST)
Weber State @ Air Force (1:00 p.m. MDT)

September 7

September 7
Liberty University @ Boise State (7:05 p.m. MDT)
Cal-State Northridge @ Eastern Washington (1:05 p.m. PDT)
Sonoma State @ Idaho (6:05 p.m. PST)
Mesa State @ Idaho State (6:35 p.m. MDT)
Humboldt State @ Montana (1:35 p.m. MDT)
Sam Houston State @ Montana State (1:05 p.m. MDT)
Nevada-Las Vegas @ Nevada (1:05 p.m. PDT)
New Mexico Highlands @ Northern Arizona (6:05 p.m. MST)
Southern Utah State @ Weber State (6:05 p.m. MDT)

September 14 Northern Arizona @ Weber State* (6:05 p.m. MDT)
Long Beach State @ Boise State (7:05 p.m. MDT)
Eastern Washington @ Eastern Illinois (6:30 p.m. CDT)
Southwest Texas State @ Idaho (6:05 p.m. PDT)
Idaho State @ Kansas State (6:30 p.m. CDT) Montana @ Louisiana Tech (7:00 p.m. CDT)
Sacramento State @ Montana State (1:05 p.m. MDT)
Northwestern State @ Nevada (1:05 p.m. PDT)

September 21 Eastern Washington @ Boise State* (7:05 p.m. MDT)
Idaho @ Montana State* (1:05 p.m. MDT)
Montana @ McNeese State (7:00 p.m. CDT) North Texas @ Nevada (1:05 p.m. PDT)

September 28 September 28
Eastern Washington @ Weber State* (6:05 p.m. MDT)
Idaho State @ Montana* (1:35 p.m. MDT)
Montana State @ Nevada* (1:05 p.m. PDT)
Stephen F. Austin @ Boise State (7:05 p.m. MDT)
Northern Iowa @ Idaho (6:05 p.m. PDT)
Northern Arizona @ Akron (1:00 p.m. EDT)

October 5 Montana @ Eastern Washington* (1:05 p.m. PDT)
Nevada @ Idaho* (1:05 p.m. PDT)
Northern Arizona @ Idaho State* (6:35 p.m. MDT)
Weber State @ Montana State* (2:05 p.m. MDT)

October 12 Boise State @ Montana* (1:35 p.m. MDT)
Idaho @ Weber State* (6:05 p.m. MDT)
Idaho State @ Nevada* (1:05 p.m. PDT)
Montana State @ Northern Arizona* (6:05 p.m. MST) Portland State @ Eastern Washington (1:05 p.m. PDT)

October 19 Northern Arizona @ Boise State* (6:05 p.m. MDT) Nevada @ Eastern Washington* (1:05 p.m. PDT) Idaho @ Idaho State* (6:35 p.m. MDT) Weber State @ Montana* (1:35 p.m. MDT)

October 26 Boise State @ Nevada* (1:05 p.m. PDT)
Eastern Washington @ Idaho* (1:05 p.m. PDT)
Montana State @ Idaho State* (6:35 p.m. MDT)
Montana @ Northern Arizona* (6:05 p.m. MST)

November 2 Idaho State @ Boise State* (1:05 p.m. MST)
Northern Arizona @ Eastern Washington* (1:05 p.m. PST)
Montana @ Montana State* (1:05 p.m. MST)
Weber State @ Nevada* (1:05 p.m. PST)

November 9 Montana State @ Boise State* (1:05 p.m. MST)
Idaho State @ Eastern Washington* (12:35 p.m. PST)
Idaho @ Northern Arizona* (6:05 p.m. MST)
Nevada @ Montana* (12:05 p.m. MST)
New Mexico Highlands @ Weber State (1:05 p.m. MST)

November 16 November 16

Boyse State @ Weber State* (1:05 p.m. MST)

Eastern Washington @ Montana State* (1:05 p.m. MST)

Montana @ Idaho* (1:05 p.m. PST)

Nevada @ Northern Arizona* (6:05 p.m. MST)

Idaho State @ Southern Utah (1:00 p.m. PST)

November 23 Boise State @ Idaho* (1:05 p.m. PST) Weber State @ Idaho State* (6:35 p.m. MST) November 30

NCAA Division 1-AA First-Round Games (at institutional sites to be determined) December 7

NCAA Division 1-AA Quarterfinal Round Games (at institutional sites to be determined) December 14


NCAA Division 1-Aa Semifinal Round Games (at institutional sites to be determined) NCAA Division 1-AA Championship Game (CBS-TV)

*Indicates Big Sky Conference Game All Times listed are LOCAL START TIMES


(Statesboro, Georgia)



Scott McCoy




Damon Gilbreth




Brad Lebo


















The Grizzly football team drew a record 72,824 fans for six home games, averaging 12,137 per game in 1990. Montana had record crowds of 15,000-plus for games against Eastern Washington and Montana State.



Mark DeBourg

Game 1

President: Dr. Alistair W. McCrone Location: Arcata, CA Population: 13,500 Enrollment: 7,600

School Colors: Green & Gold Stadium: Redwood Bowl (7,000) Athletic Director: Chuck Lindemenn Head Coach: Fred Whitmire Alma Mater: Humboldt State (1964)

Phone: 707-826-5947

Time To Call: M-F, 9 a.m.-noon

Assistant Coaches: Mike Mitchell, Off. Coord.;
Ron Flowers, Def. Coord.; Scott Ricardo, Off.

Athletic Trainer: Dave Kinzer/Mike Davis

SID: Tom Trepiak **SID Phone:** 707-826-4223-W; 707-839-0590-H Conference: Northern California Athletic

1990 Record: 2-8-1 League Record/Finish: 1-4/T (4th) Starters Back: 13 (8 off., 5 def.) Lettermen Back/Lost: 45/29

Key Returnees: Ben Morgan, OT, 6-4, 280, Sr.; Freeman Baysinger, WR, 5-9, 160, Jr.; David Tullar, OG, 6-0, 265, Sr.

Last Meeting: First Meeting Series Record: 0-0

Game 2

President: Dr. Daniel Reneau Location: Ruston, LA Population: 20,000 Enrollment: 10,000 Colors: Red & Blue Colors: Red & Blue
Stadium: Joe Alliet (30,600)
Athletic Director: Jerry Stovall
Head Coach: Joe Raymond Peace
Alma Mater: Louisiana Tech (1968)
Phone: 318-257-4546
Time To Call: Mornings
Assistant Coaches: Jerry Baldwin, Asst. Head
Coach, LBs; John Thompson, Def. Coord.;
Gary Bartel, Secondary; Joe Robinson, Interior
Line; Pat Tilley, Off. Coord., WRs; Pete Perot,
O-line; Joe Ferguson, QBs; Dan Werner, RBs.
Athletic Trainer: Sam Wilkinson
SID: Keith Prince

SID: Keith Prince **SID Phone:** 318-257-3144-W; 318-255-7769-H Conference: American South

1990 Record: 8-3-1
League Record/Finish: Independent
Starters Back: 11 (6 def., 5 off.)
Lettermen Back/Lost: 43/16

Lettermen Back/Lost: 43/16
Key Returnees: Gene Johnson, QB, 6-1, 201, Sr.; Jason Davis, RB, 6-1, 202, Jr.; Chris Boniol, K, 5-11, 148, So.; Myron Baker, LB, 6-1, 212, Jr.; Lorenza Baker, LB, 5-10, 206, Sr.; Willie Roaf, OT, 6-5, 275, Jr.
Last Meeting: First Meeting
Series Record: 0-0

Humboldt State

Lumberjacks



Fred Whitmire **Head Coach**




Ben Morgan

Louisiana Tech **Bulldogs**



Joe Raymond Peace Head Coach



Lorenza Baker

1990 Results (Overall: 2-8-1/NCAC: 1-4)

Date	Team	Sc	ore
S 1	@Cal St. Hayward*	L	20-35
S 8	Chico State	L	21-45
S 22	Minnesota-Duluth	T	7-7
S 29	@Azusa Pacific	L	17-19
0 6	@Menlo College	W	33-26
O 13	UC Davis*	L	22-45
O 20	@Sonoma State*	L	0-43
O 27	Cal St. Hayward*	W	13-11
N 3	@St. Mary's	L	21-26
N 10	@S.F. State*	L	15-38
N 17	UC Santa Barbara	L	36-45

1991 Schedule

Date	Team	Time
A 31	Rocky Mountain College	7:00 p.m. PDT
S 7	@Montana	12:30 p.m. PDT
S 14	St. Mary's College	7:00 p.m. PDT
S 21	Azusa Pacific	7:00 p.m. PDT
0 5	@Santa Clara	7:00 p.m. PDT
O 12	British Columbia	7:00 p.m. PDT
0 19	@UC Davis*	7:00 p.m. PDT
O 26	Sonoma State*	2:00 p.m. PDT
	@Cal St. Hayward*	1:00 p.m. PDT
	@Chico State*	7:00 p.m. PDT
	San Francisco St.*	7:00 p.m. PDT
*North	ern California Athletic Conference	ce game

1990 Results (Overall: 8-3-1)

		Team	Sc	ore
S	1	@East Carolina	L	27-17
S	8	@McNeese State	W	51-3
S	15	@Western Michigan	L	27-21
S	22	Arkansas State	W	40-7
S	29	Southwestern Louisiana	W	24-10
0	6	@Auburn	L	16-14
0	13	Tulsa	W	35-21
0	20	S.F. Austin	W	31-22
0	27	Northeast La.	W	31-7
N	3	Akron	W	36-15
N	10	Colorado State	W	31-30
		INDEPENDENCE I	BOWI	Ĺ
		Maryland	T	34-34

1001 Schodule

1991 Schedule		
Date	Team	Time
A 31	@Houston	4:00 p.m. CDT
S 7	OPEN	
S 14	Montana	6:00 p.m. CDT
S 21	@Eastern Michigan	6:00 p.m. CDT
S 28	@Arkansas State	7:00 p.m. CDT
0 5	@Northern Illinois	6:35 p.m. CDT
O 12	@South Carolina	1:00 p.m. CDT
0 19	OPEN	
O 26	@Southwest Louisiana	7:00 p.m. CDT
N 2	Northeast Louisiana	6:00 p.m. CDT
N 9	Southern Illinois	3:00 p.m. CDT
N 16	Southern Mississippi	6:00 p.m. CDT
N 23	@Texas-El Paso	1:00 p.m. CDT

Game 3

Game 4

Game 5

President: Dr. Robert Hebert Location: Lake Charles, LA

Population: 76,000 Enrollment: 7,500 School Colors: Royal Blue & Gold Stadium: Cowboy Stadium (20,000)
Athletic Director: Bob Hayes Head Coach: Bobby Keasler **Alma Mater:** Northeast LA (1970) **Phone:** 318-475-5235

Time To Call: Mornings

Assistant Coaches: Mike Santiago, Offensive Coord.; Kirby Bruchhaus, Def. Coord.; Hubert Boales, LBs; Tommy Tate, Secondary; Paul Lanier, O-line; John Nagle, Running Backs. Athletic Trainer: Ricky Mestayer

SID: Louis Bonnette SID Phone: 318-475-5207-W; 318-475-5206-H

Conference: Southland 1990 Record: 5-6

League Record/Finish: 4-2 (2nd) Starters Back: 12 (6 off., 6 def.) Lettermen Back/Lost: 46/14

Key Returnees: Wes Watts, QB, 6-1, Sr.; Eric Roberts, PK, 6-1, 180, Sr.; Brent Ferdinand, WR, 6-2, 190, Sr.; Sam Breaux, OC, 6-1, 250, So.; Bob Lejeuene, OG, 6-2, 272, Jr.

Last Meeting: 1990 (45-22, UM)

Series Record: 1-0, UM

President: Dr. Richard L. Bowen Location: Pocatello, ID

Population: 50,000

Enrollment: 10,238 School Colors: Orange & Black Stadium: Holt Arena (12,000) Athletic Director: Randy Hoffman Head Coach: Garth Hall
Alma Mater: Utah State (1967)
Phone: 208-236-3387
Time To Call: 11 a.m.-noon, M-F

Assistant Coaches: Dave Christensen, RBs/TEs; Land Jacobsen, Def. Coord./Secondary; Tom Jones, D-line; Andy Ludwig, QBs/Receivers; Dave Nickel, Admin. Asst./O-line; Kyle Whittingham, Special Teams/LBs. Athletic Trainer: Phil Luckey

SID: Glenn Alford SID Phone: 208-236-3651-W; 208-233-7294-H

Conference: Big Sky 1990 Record: 3-8

League Record/Finish: 1-8 (9th) Starters Back: 21½ (7 def., 5½ off.) Lettermen Back/Lost: 29/22

Key Returnees: Darren Goodman, K, 6-1, 180, Sr.; Sylvester Jones, WR, 5-10, 175, Jr.; Derek Farr, OT, 6-3, 275, Sr.; Reed Payne, OG, 6-3, 285, Sr.; Lance Nazel, DE, 6-2, 230, Sr. Last Meeting: 1990 (42-23, UM)

Series Record: 22-11-0, UM

President: Dr. Marshall Drummond Location: Cheney, WA Population: 15,000 Enrollment: 8,000 Colors: Red & White
Stadium: Woodward (6,000)
Athletic Director: Dick Zornes
Head Coach: Dick Zornes

Head Coach: Dick Zornes
Alma Mater: Eastern Washington (1968)
Phone: 509-359-2463
Time To Call: 10-11 a.m., M-F
Assistant Coaches: Mike Kramer, Asst. Head
Coach/D-line; Jerry Graybeal, Def.
Coord./Secondary; J.D. Sollars, Off.
Coord./RBs; Brent Myers, LBs/Academic
Coord.; Jim McElwain, QBs/Receivers.
Athletic Trainer: Tom Embree
SID: Dave Cook

SID: Dave Cook

SID Phone: 509-359-6334-W; 509-235-7246-H

SID Phone: 509-359-6334-W; 509-235-7246-H
Conference: Big Sky
1990 Record: 5-6
League Record/Finish: 3-5 (T, 5th)
Starters Back: 18 (9 off., 9 def.)
Lettermen Back/Lost: 43/11
Key Returnees: Kurt Schulz, CB, 6-1, 208, Sr.;
Tony Lenseigne, TE, 6-4, 241, Sr.; Harold
Wright, TB, 5-9, 212, So.; Kevin Sargent, OT,
6-6, 268, Sr.
Let Meeting: 1990 (36.35, FWII)

Last Meeting: 1990 (36-35, EWU) Series Record: 11-5-1, UM

McNeese St.

Idaho State Bengals

E. Washington



Bobby Keasler **Head Coach**



Wes Watts



Garth Hall **Head Coach**



Darren Goodman



Dick Zornes **Head Coach**



Harold Wright Tailback

1990 Results (Overall: 5-6/SLC: 4-2)

Date	Team	Score
S 1	@Nicholls State	L 31-24
S 8	Louisiana Tech	L 51-3
S 15	@Eastern Illinois	W 15-7
S 22	@Montana	L 45-22
S 29	ŌPEN	
0 6	Northeast Louisiana*	W 19-14
O 13	Northwestern State*	W 38-21
O 20	@North Texas*	W 16-14
O 27	@Southwest Texas*	L 19-17
N 3	@Stephen F. Austin*	L 30-9
N 10	Sam Houston State*	W 13-6
N 17	Weber State	L 27-7

1991 Schedule		
Team	Time	
@Northern Iowa	1:30 p.m. CDT	
@Southwest Missouri	7:00 p.m. CDT	
Montana	7:00 p.m. CDT	
	7:00 p.m. CDT	
Tennessee-Martin	7:00 p.m. CDT	
	Team @Northern Iowa @Southwest Missouri	

*Southland Conference game

1990 Results (Overall: 3-8/Big Sky: 1-8)

Date	Team	Sc	ore
S 8	Southern Utah State	W	37-12
S 15	@Weber State* (2-OT)	L	38-45
S 22	Northern Iowa	L	10-44
S 29	@Northern Arizona*	L	32-35
0 6	Nevada*	L	10-17
O 13	@Idaho*	L	20-41
O 20	@Montana State*	W	23-19
O 27	Boise State*	L	16-44
N 3	East. Washington* (1-OT)	L	26-33
N 10	Mesa State	W	30-27
N 17	Montana*	L	23-42

1991 Schedule

Date	Team	Time
S 7	@Kansas State	7:30 p.m. MDT
S 21	OPEN	
S 28	@Montana*	1:00 p.m. MDT
0 5	Northern Arizona*	6:35 p.m. MDT
O 12	@Nevada*	1:05 p.m. MDT
0 19	Idaho*	6:35 p.m. MDT
O 26	Montana State*	6:35 p.m. MDT
N 2	@Boise State*	1:00 p.m. MDT
N 9	@Eastern Washington*	1:30 p.m. MDT
N 16	@Southern Utah State	1:00 p.m. MDT
N 23	Weber State*	6:35 p.m. MDT

^{*}Big Sky Conference game

1990 Results (Overall: 5-6/Big Sky: 3-5)

	(,
Date	Team	Score
S 8	Lenoir-Rhyne	W 45-6
S 15	Boise State*	W 16-10
S 22	@Northern Arizona*	L 24-31
S 29	@Montana*	W 36-35
0 6	Weber State*	L 35-36
O 13	@Nevada*	L 17-40
O 20	Idaho*	L 28-51
O 27	@Portland State	W 21-13
N 3	@Idaho State* (1-OT)	W 33-26
N 10	Montana State* (2-OT)	L 25-28
N 17	@Houston	I 21-84

1991 Schedule		
Date	Team	Time
S 7	Cal State-Northridge	1:00 p.m. PDT
S 14	@Eastern Illinois	4:30 p.m. PDT
S 21	@Boise State*	6:00 p.m. PDT
S 28	@Weber State*	5:00 p.m. PDT
0 5	Montana *	1:00 p.m. PDT
O 12	Portland State	1:00 p.m. PDT
0 19	Nevada*	1:30 p.m. PDT
O 26	@Idaho*	1:00 p.m. PDT
N 2	Northern Arizona*	12:30 p.m. PDT
N 9	Idaho State*	12:30 p.m. PDT
N 16	@Montana State*	Noon PDT

*Big Sky Conference game

Game 6

President: Dr. John Keiser Location: Boise, ID
Population: 130,198
Enrollment: 13,500
School Colors: Blue & Orange

Stadium: Bronco (22,600-Artificial Surface)

Athletic Director: Gene Bleymaier Head Coach: Skip Hall

Head Coach: Skip Hall
Alma Mater: Concordia College (1966)
Phone: 208-385-1281
Time To Call: 9:30-11:30 a.m., M-F
Assistant Coaches: John Gough, Off.
Coord./O-line; Jim Fleming, Def.
Coord./Secondary; Steve Buratto, D-line; Jay
Mills, RBs; Scott Pelluer, LBs; Jim Zorn,
QBs/Receivers.
Athletic Trainer: Gary Craner

Athletic Trainer: Gary Craner

SID: Max Corbet SID Phone: 208-385-1515-W; 208-345-2180-H

Conference: Big Sky 1990 Record: 10-4

League Record/Finish: 6-2 (T. 2nd) Starters Back: 11 (7 Off., 4 Def.) Lettermen Back/Lost: 33/19

Lettermen Back/Lost: 33/19
Key Returnees: Chris Thomas, RB, 5-9, 180, Sr.; Anthony Brown, SS, 6-0, 200, Sr.; Dave Koch, OT, 6-7, 264, Sr.; Frank Robinson, CB, 5-11, 180, Sr.; Larry Stayner, TE, 6-6, 235, Sr. Last Meeting: 1990 (41-3, BSU)
Series Record: 14-6-0, BSU

Game 7

President: Dr. Paul Thompson

Location: Ogden, UT Population: 64,400 Enrollment: 13,500

School Colors: Royal Purple & White Stadium: Wildcat (17,500-Natural Grass) Athletic Director: Richard Hannan Head Coach: Dave Arslanian
Alma Mater: Weber State (1972)
Phone: 801-626-6493
Time To Call: 11:30 a.m.-noon, M-F

Assistant Coaches: Mark Brady, Def. Coord./Secondary; Mark Gorscak, Special Teams; Robb Akey, D-line; Todd Larson, LBs; Lawrence Livingstone, O-line; Cecil Stockdale, Receivers

Athletic Trainer: George Goodridge

SID: Brad Larsen SID Phone: 801-626-6010-W; 801-776-5376-H

Conference: Big Sky 1990 Record: 5-6

League Record/Finish: 3-6 (T, 5th) Starters Back: 8 (6 Off., 2 Def.) Lettermen Back/Lost: 31/19

Key Returnees: Jamie Martin, QB, 6-4, 210, Jr.; Trevor Shaw, WR, 6-3, 200, Jr.; Bruce Covernton, OT, 6-6, 290, Sr.; Fredrick Smith,

CB, 5-11, 185, So. **Last Meeting:** 1990 (39-37, UM) **Series Record:** 20-9-0, UM

Game 8

President: Dr. Eugene Hughes Location: Flagstaff, Arizona Population: 35,000 Enrollment: 16,250 School Colors: Blue & Gold

Stadium: J. Walkup Skydome (15,250) Athletic Director: Tom Jurich

Head Coach: Steve Axman Alma Mater: C.W. Post (1969) Phone: 602-523-6784

Time To Call: 9-11 a.m./1-2 p.m., M-F Assistant Coaches: Larry Kerr, Asst. Head Coach/Def. Coord./ILBs; Bob Lopez, RBs/Recruiting Coord.; Charley Dickey, O-line; John Sladany, DBs/Special Teams; Thurmond Moore, D-line; Karl Dorrell, Off. Coord./Receivers; Steve Boadway, TEs; Mike

Freeman, O-line; Steve Kragthorpe, QBs. **Athletic Trainer:** Mike Nesbitt

SID: Wylie Smith **SID Pone:** 602-523-6791-W; 602-774-9037-H

Conference: Big Sky 1990 Record: 5-6

League Record/Finish: 3-5 (T, 5th) Starters Back: 14 (7 off., 7 def.) Lettermen Back/Lost: 33/29

Lettermen Back/Lost: 33/29
Key Returnees: John Bonds, QB, 6-4, 210, Jr.;
Hendricks Johnson, WR, 6-2, 189, Sr.; Charles
McKenzie, RB, 5-11, 198, Sr.; David
Musselman, DL, 6-4, 245, Sr.; Robert Forti,
LB, 6-0, 210, Jr.
Last Meeting: 1990 (48-14, UM)
Series Record: 14-10-0, UM

Boise State Broncos Wildcats

Weber State

N. Arizona Lumberjacks



Skip Hall Head Coach



Chris Thomas



Dave Arslanian



Jamie Martin



Steve Axman **Head Coach**



Robert Forti

1990 Results (Overall: 10-4/Big Sky: 6-2)

	Team	Sc	ore
S 1	Stephen F. Austin	W	14-10
S 1 S 8 S 15	Weber State*	W	24-14
S 15	@Eastern Washington*	L	10-16
S 22	Boston University	W	34-21
S 29	@Long Beach State	L	20-21
0 6	Montana*	W	41-3
O 13	@Northern Arizona*	W	28-20
O 27	@Idaho State*	W	44-16
N 3	@Montana State*	W	31-27
N 10	Nevada*	W	30-14
N 17	Idaho*	L	14-21
N 24	Northern Iowa#	W	20-3
D 1	Middle Tennessee State#	W	20 - 13
D 8	Nevada# (3-OT)	L	52-59
#I-AA I	Playoff game		

1001 Schodula

1991 Scheuule		
Date	Team	Time
S 7	Liberty (Va.)	7:00 p.m. MDT
S 14	Long Beach State	7:00 p.m. MDT
S 21	Eastern Washington*	7:00 p.m. MDT
S 28	Stephen F. Austin St.	7:00 p.m. MDT
0 12	@Montana*	1:30 p.m. MDT
0 19	Northern Arizona*	6:00 p.m. MDT
O 26	@Nevada*	2:00 p.m. MDT
N 2	Idaho State*	1:00 p.m. MST
N 9	Montana State*	1:00 p.m. MST
N 16	@Weber State*	1:00 p.m. MST
N 23	@Idaho*	2:00 p.m. MST
*Big Sky	Conference game	5.00

1990 Results (Overall: 5-6-0/Big Sky: 3-5)

Date	Team	Sc	ore
S 1	@Southern Utah	W	37-21
S 8	@Boise State*	L	14-24
S 15	Idaho State* (2-OT)	W	45-38
S 22	@Idaho*	L	23-37
S 29	Montana State*	W	32-20
0 6	@East. Washington*	W	36-34
O 13	Montana*	L	37-39
O 20	@Wyoming	L	12-21
O 27	Nevada*	L	7-28
N 10	@Northern Arizona*	L	35-38
N 17	@McNeese State	W	27-7

1991 Schedule

Da	ate	Team	Time
Α	31	@Air Force	Noon MDT
S	9	Southern Utah	6:00 p.m. MDT
S	14	Northern Arizona*	6:00 p.m. MDT
S	28	Eastern Washington*	6:00 p.m. MDT
0	5	@Montana State*	1:00 p.m. MDT
0	12	Idaho*	6:00 p.m. MDT
Ō	26	OPEN	
Ō	19	@Montana*	1:30 p.m. MDT
N	2	@Nevada*	2:00 p.m. MST
N	9	New Mexico Highlands	1:00 p.m. MST
N	16	Boise State*	1:00 p.m. MST
N	23	@Idaho State*	6:35 p.m. MST
*B	ig Sky	Conference game	•

1990 Results (Overall: 5-6/Big Sky: 3-5)

_	_	_	
Date	Team	Sco	re
S 1	Cal. StNorthridge	W	37-3
S 2	@Nevada*	L	55-14
S 22	Eastern Washington*	W	31-24
S 29	Idaho State*	W	35-32
0 6	@Montana State*	L	70-37
O 13	Boise State*	L	28-20
O 20	@Montana*	L	48-14
O 27	Nicholls State	W	41-34
N 3	@Idaho*	L	52-7
N 10	Weber State*	W	38-35
N 17	@Northern Iowa	L	36-16

1991 Schedule

Date	Team	Time	
A 31	E. New Mexico	6:00 p.m. MDT	
S 7	New Mexico Highlands	6:00 p.m. MDT	
S 14	@Weber State*	6:00 p.m. MDT	
S 21	OPEN		
S 28	@Akron	1:00 p.m. MDT	
0 5	@Idaho State*	6:35 p.m. MDT	
0 12	Montana State*	6:00 p.m. MDT	
0 19	@Boise State*	6:00 p.m. MDT	
0 26	Montana *	6:00 p.m. MDT	
N 3	@Eastern Washington*	1:00 p.m. MST	
N 10	Idaho*	6:00 p.m. MST	
N 17	Nevada*	6:00 p.m. MST	
* Rig Sku	Conference game		

Game 9

President: Dr. Michael Malone Location: Bozeman, Montana

Population: 25,000 Enrollment: 10,000

Colors: Blue & Gold Stadium: Reno H. Sales (15,197-Natural Grass)

Athletic Director: Doug Fullerton Head Coach: Earle Solomonson Alma Mater: Augsburg (1969) Phone: 406-994-4221 Time To Call: 8-9 a.m., M-F

Assistant Coaches: Bart Andrus, Off. Coord.; Lee Ziegler, O-line; Dave Preszler, Receivers; Tim Hermann, Def. Coord.; Greg Clough, D-line; Tom Van Voorhis, LBs; Kevin Donnally, Secondary/Special Teams.

Athletic Trainer: Chuck Karnop

SID: Bill Lamberty SID Phone: 406-994-5133-W; 406-587-5459-H

Conference: Big Sky 1990 Record: 4-7

League Record/Finish: 3-5 (T, 5th) Starters Back: 19 (9 off., 9 def., 1 kicker) Lettermen Back/Lost: 39/24

Key Returnees: Travis Annette, OT, 6-3, 262, Sr.; Clint Bryan, HB, 5-10, 168, Jr.; Todd Graves, LB, 6-3, 236, Sr.; Corey Widmer, DT, 6-3, 248, Sr. **Last Meeting:** 1990 (35-18, UM)

Series Record: 53-32-5, UM

Game 10

President: Dr. Joe Crowley Location: Reno, Nevada
Population: 100,750
Enrollment: 11,500
School Colors: Blue & Silver

Stadium: Mackay (26,000-Natural Grass)

Athletic Director: Chris Ault Head Coach: Chris Ault Alma Mater: Nevada-Reno (1968) Phone: 702-784-6891

Time To Call: Mornings, M-F
Assistant Coaches: Ken Mizell, Def. Coord.; Mike Bradeson, Secondary; Pat Rippee, O-line; Jeff Ramsey, Receivers; Ken Wilson, OLBs; Lamonte Winston, RBs; Jim House, D-line; Harry Justvig, QBs.

Athletic Trainer: Tony Marek

SID: Paul Stuart **SID Phone:** 702-784-4600-W; 702-329-4421-H

Conference: Big Sky 1990 Record: 13-2

League Record/Finish: 7-1 (1st) Starters Back: 13 (6 off., 7 def.) Lettermen Back/Lost: 38/11

Key Returnees: Matt Clafton, LB, 6-1, 210, Sr.; Mark Drahos, DE, 6-4, 240, Sr.; Fred Gatlin, QB, 6-2, 180, Jr.; Todd Frietas, OG, 6-4, 275, Sr.; Jason Frierson, RB, 5-9, 180, Jr.; Brock Marion, CB, 6-1, 180, Jr. Last Meeting: 1990 (34-27, UNR) Series Record: 9-4-0, UNR

Nevada

Game 11

President: Dr. Elisabeth Zinser Location: Moscow, Idaho Population: 16,660 Enrollment: 12,499

School Colors: Silver & Gold Stadium: Kibbie-ASUI Dome (16.000) Athletic Director: Gary Hunter Head Coach: John L. Smith

Alma Mater: Weber State (1971)
Phone: 208-885-0235
Time To Call: 11 a.m.-1 p.m., M-F
Assistant Coaches: Bob Petrino, Off.
Coord./QBs; Craig Bray, Def. Coord./DBs; Mike Cox, ILBs; Jim Senter, LBs/Recruiting

Coord.

Athletic Trainer: Barrie Steele

SID: Rance Pugmire SID Phone: 208-885-0211-W; 208-882-4592-H

SID Phone: 208-885-0211-W; 208-882-4592-H
Conference: Big Sky
1990 Record: 9-4
League Record/Finish: 6-2 (T, 2nd)
Starters Back: 13 (7 off., 6 def.)
Lettermen Back/Lost: 38/17
Key Returnees: Kasey Dunn, WR, 6-2, 202, Sr.; Devon Pearce, RB, 5-9, 190, Sr.; Jeff Robinson, DE, 6-5, 255, Jr.; Jody Schnug, OT, 6-4, 260, So.; Thayne Doyle, K, 5-10, 174, Sr.
Last Meeting: 1990 (35-14, UI)
Series Record: 51-19-2, UI

Montana State



Earle Solomonson **Head Coach**



Corey Widmer D-line

Chris Ault **Head Coach**




Matt Clafton

Idaho



John L. Smith Head Coach



Kasey Dunn Receiver

1990 Results (Overall: 4-7/Big Sky: 3-5)

Date	Team	Sc	ore
S 1	@Idaho*	W	27-24
S 8	@Colorado State	L	5-41
S 15	Western Illinois	W	38-16
S 22	Nevada*	L	14-20
S 29	@Weber State*	L	20-32
0 6	Northern Arizona*	W	70-37
O 20	Idaho State*	L	19-23
O 27	@Montana*	L	18-35
N 3	Boise State*	L	27-31
N 10	@E. Washington* (1-OT)	W	28-25
N 17	@Tulsa	L	2-20

1001 Schodule

1991 Schedule		
Date	Team	Time
A 31	Minnesota-Duluth	1:00 p.m. MDT
S 7	Sam Houston State	1:00 p.m. MDT
S 14	Sacramento State	1:00 p.m. MDT
S 21	Idaho*	1:00 p.m. MDT
S 28	@Nevada*	2:00 p.m. MDT
0 5	Weber State*	2:00 p.m. MDT
O 12	@Northern Arizona*	7:00 p.m. MDT
0 19	OPEN	
O 26	@Idaho State*	7:00 p.m. MST
N 2	Montana*	1:00 p.m. MST
N 9	@Boise State*	1:00 p.m. MST
N 16	Eastern Washington*	1:00 p.m. MST
*Big Sky	Conference game	

1990 Results (Overall: 13-2/Big Sky: 7-1)

Date	Team		ore
S 8	Northern Arizona*	W	55-14
S 15	Sacramento State	W	41-7
S 22	@Montana State*	W	20-14
S 29	Idaho* (1-OT)	W	31-28
0 6	@Idaho State*	W	17-10
O 13	Eastern Washington*	W	40-17
O 20	@UNLV	W	26-14
O 27	@Weber State*	W	28-7
N 3	Montana*		34-27
N 10	@Boise State*	L	14-30
N 17	Western Illinois	W	50-16
N 24	Northeast Louisiana#	W	27-14
D 1	Furman# (3-OT)	W	42-35
D 8	Boise State# (3-OT)	W	
D 15	@Georgia Southern#	L	13-36
#NCAA	1-AA Playoff game	_	00

1991 Schedule

1771 Schedule			
Date	Team	Time	
S 7	UNLV	1:05 p.m. PST	
S 14	Northwest. Louisiana	1:05 p.m. PST	
S 21	North Texas	1:05 p.m. PST	
S 28	Montana State*	1:05 p.m. PST	
0 5	@Idaho*	1:05 p.m. PST	
0 12	Idaho State*	1:05 p.m. PST	
0 19	@Eastern Washington*	1:00 p.m. PST	
O 26	Boise State*	1:05 p.m. PST	
N 2 N 9	Weber State*	1:05 p.m. PDT	
	@Montana*	1:05 p.m. MDT	
N 16 *Big Sky	@Northern Arizona* Conference game	6:05 p.m. MDT	
	o o mor o mor o dame		


1990 Results (Overall: 9-4/Big Sky: 6-2)

Date S 1 S 8 S 15 S 22 S 29 O 6 O 13 O 20 N 3 N 10 N 17 N 24 D 1	Team Montana State* @Southwest Texas St. @Oregon Weber State* @Nevada* Cal-State, Chico Idaho State* @Eastern Washington* Northern Arizona* @Montana* @Boise State* @SW Missouri State# @Georgia Southern#	L L W L W W W W	24-27 38-35 23-55 37-27 28-31 59-21 41-20 51-28 52-7 35-14 21-44-35 27-28
	@Georgia Southern# 1-AA Playoff game	L	27-28


1991 Schedule


Date S 7 S 14 S 21 S 28 O 5 O 12 O 19 O 26 N 9 N 16 N 23	Team Sonoma State Southwest Texas St. @Montana State* Northern Iowa Nevada* @Weber State* @Idaho State Eastern Washington* @Northern Arizona* Montana* Boise State*	Time 6:00 p.m. PDT 6:00 p.m. PDT 1:00 p.m. PDT 1:05 p.m. PDT 1:05 p.m. PDT 6:00 p.m. MDT 1:05 p.m. PDT 6:05 p.m. MDT 1:00 p.m. PDT 1:00 p.m. PST 1:00 p.m. PST 1:00 p.m. PST
*Big Sky	Conference game	p


——Coaches Through the	Years-			GRIZZLIES
Coach (alma mater) Year(s)	W	L	T *	Pct.
Fred Smith (Cornell)	1	2	3	.333
Sgt. F. B. Searight (Stanford)	3	2	0	.600
Guy Cleveland (Montana)	1	2	0	.333
Frank Bean (Wisconsin)	2	4	0	.333
Dewitt Peck (Iowa State)	0	3	0	.000
H. B. Conibear (Illinois)	5	7	0	.416
F. W. Schule (Wisconsin)	4	7	0	.363
Albion Findlay (Wisconsin)	4	1	1	.800
Roy White (Iowa)	7	2	2	.777
Robert Cary (Montana)	5	3	1	.625
Lt. W. C. Philoon (West Point)1912	4	3	0	.571
A. G. Heilman (Franklin-Marshall)	8	4	1	.666
Jerry Nissen (Washington State)	7	7	3	.500
Bernie Bierman (Minnesota)	9	9	3	.500
J. W. Stewart (Geneva)1922-23	7	8	0	.466
Earl Clark (Montana)	7	8	1	.466
Frank Milburn (West Point)	18	22	3	.450
Bernard Oakes (Illinois)	8	22	1	.266
Doug Fessenden (Illinois)	32	25	4	.561
Clyde Carpenter (Montana)1942	0	8	0	.000
George Dahlberg (Montana)1945	1	4	0	.200
Doug Fessenden (Illinois)	14	15	0	.482
Ted Shipkey (Stanford)	12	16	0	.428
Ed Chinske (Montana)	8	18	1	.307
Jerry Williams (Washington State)	6	23	0	.206
Ray Jenkins (Colorado)1958-63	14	43	0	.245
Hugh Davidson (Colorado)	8	20	0	.285
Jack Swarthout (Montana)1967-75	51	41	1	.554
Gene Carlson (Montana)1976-79	16	25	0	.390
Larry Donovan (Nebraska)	25	37	1	.403
Don Read (Sacramento State)1986-	38	20	0	.655




The 1907 Grizzly team went 4-1-1 and was coached by Albion Findlay (upper right).











-Big Sky Conference-



The Big Sky Athletic Conference is currently in its 29th season of operation with championships being conducted in 12 sports including men's and women's cross country, basketball, indoor track and field, tennis, outdoor track and field, women's volleyball and men's football. The Big Sky Conference has nine member institutions and is affiliated with NCAA Division I in all sports. In football the league competes in Division 1-AA.

The 1988-89 athletic season in the Big Sky Conference was the first in which the league sponsored championship competition in women's sports. On July 1, 1988, the Mountain West Athletic Conference, located in Cheney, Washington, merged with the Big Sky, moving and combining office staffs in Boise, Idaho. The Mountain West Conference had been in existence since 1982.

The Big Sky Conference consists of Boise State University, Boise, Idaho; Eastern Washington University, Cheney, Washington; University of Idaho, Moscow, Idaho; Idaho State University, Pocatello, Idaho; University of Montana, Missoula, Montana; Montana State University, Bozeman, Montana; University of Nevada, Reno, Nevada; Northern Arizona University, Flagstaff, Arizona; and Weber State College, Ogden, Utah. Formed in 1963, the Big Sky Conference consisted of charter members Idaho, Idaho State, Gonzaga (Spokane, Washington), Montana, Montana State and Weber State. Boise State and Northern Arizona joined the league July 1, 1970, in the Big Sky's first expansion. Nevada-Reno was admitted to the league July 1, 1979, replacing former charter member Gonzaga. On July 1, 1987, Eastern Washington became the Big Sky's ninth member. When all nine members of the Mountain West Conference and Big Sky Conference were parallel the way was paved to merge the two The Big Sky Conference has member institutions in six states and covers more than 220,000 square miles (or almost 1/12th the total square miles in the continental United States). The six states included in the Big Sky Conference (Arizona, Idaho, Montana, Nevada, Utah and Washington) span from the Canadian to Mexican borders. The Big Sky Conference is one of two major conferences located in the Rocky Mountain region.

The name BIG SKY originated in a novel authored in 1947, by A. B. (Bud) Guthrie, of Great Falls, Montana, entitled THE BIG SKY. Jack Hollowell, former Montana Advertising Director, promoted the Big Sky theme for the Treasure State. Harry Missildine, of the Spokane SPOKESMAN-REVIEW, called for the Conference to be named "The Big Sky Conference" in his column of February 20, 1963. On February 25, 1963, the Conference name was adopted by the presidents of the newly formed league during a meeting in Spokane, Washington.

Ron Stephenson is the current Conference Commissioner, taking over the post July 1, 1981, from Steve Belko, who had served since 1977. John Roning was the league's second Commissioner, serving from 1971 until 1977. Jack Friel was the Big Sky's first Commissioner, serving from 1963 to 1971.

Dr. Sharon Holmberg currently serves as Co-Commissioner of the Big Sky Conference after guiding the Mountain West Athletic Conference from its beginning in 1982 until its merger with the Big Sky in 1988.

Arnie Sgalio serves as the Big Sky's Assistant Commissioner of Information Services, and is beginning his 13th year.

Art Mendini is in his third year with the Big Sky as the league's first full-time Supervisor of Officials while Kay Johnson is in her fourth year as the Conference Administrative Assistant.



Ron Stephenson Commissioner



Arnie SgalioAsst. Commissioner,
Information Services

Past Champs, Runnersup

1963—Idaho State (3-1) 1964—Montana State (3-0)
1965—Weber State, Idaho (3-1)
1966—Montana State (4-0)
1967—Montana State (4-0)
1968—Weber, Idaho, MSU (3-1)
1969— MONTANA (4-0)
1970— MONTANA (6-0)
1971—Idaho (4-1)
1972—Montana State (5-1)
1973—Boise State (6-0)
1974—Boise State (6-0)
1975—Boise State (5-0-1)
1976—Montana State (6-0)

Montana (2-2) Idaho (3-1)
UM, WSC, UI (2-2)
Weber State (3-1)
Idaho State (4-2)
Boise State (4-2)
Idaho State (4-1)
Montana State (5-1)
Montana State (4-2)
ISU, MSU (4-2)
Idaho (5-1)

Montana State (2-1)

Idaho State (2-1)

1977—Boise State (6-0)
1978—Northern Arizona (6-1)
1979—Montana State (6-1)
1980—Boise State (6-1)
1981-Idaho State, BSU (6-1)
1982— MONTANA (5-2)
1983—Nevada-Reno (6-1)
1984—Montana State (6-1)
1985—Idaho (6-1)
1986—Reno (7-0)
1987—Idaho (7-1)
1988—Idaho (7-1)
1989—Idaho (8-0)
1990—Nevada (7-1)

Northern Arizona (5-1) **UM,** MSU (4-2) Nevada-Reno (5-2) Idaho (4-3) **Montana (5-2)** UI, MSU (5-2) Idaho State (5-2) Nevada-Reno (5-2) Nevada-Reno (6-1) NAU, Idaho (5-2) Weber State (7-1) **Montana (6-2) Montana (7-1)** Idaho, BSU (6-2)

			1	990	Big	Sky S	tandin	ıgs				
			es									
	W	L	T	Pct.	PF	PA	w	L	T	Pct.	PF	PA
Nevada+	7	1	0	.875	239	147	13	2	0	.866	497	321
Idaho!	6	2	0	.750	289	168	9	4	0	.692	477	342
Boise State!	6	2	0	.750	222	131	10	4	0	.714	382	258
Montana	4	4	0	.500	243	238	7	4	0	.636	372	275
Montana State	3	5	0	.375	223	227	4	7	0	.363	268	304
No. Arizona	3	5	0	.375	196	344	5	6	0	.454	290	417
Weber State	3	5	0	.375	233	258	5	6	0	.454	309	307
Eastern Washington	3	5	0	.375	213	257	.5	6	0	.454	300	360
Idaho State	1	7	0	.125	188	276	3	8	0	.272	265	359

⁺Indicates won Big Sky Conference Championship and automatic berth into NCAA I-AA Collegiate Football Championships. Indicates at-large recipients into NCAA Division I-AA Collegiate Football Championships.





Tean	Sky Stats———————————————————————————————————	SCORING OFFENSE Team 1 Idaho (2) 2 Montana (7) 3 Nevada (11) 4 Weber St. (22) 5 Eastern Wash. (25) 6 Northern Ariz. (29) 1 1 290 2 CORING OFFENSE G Pts. Avg. TD KXP FG SF 37.2 53 45 14 0 37.2 33.8 48 43 9 2 37 21 0 4 Weber St. (22) 5 Eastern Wash. (25) 6 Northern Ariz. (29) 11 300 27.3 36 29 15 2 6 Northern Ariz. (29) 12 290 26.4 39 35 7 0
TOTAL OFFENSE Play Game Team G Plays Yards Avg. TD* Avg.	TOTAL DEFENSE Play Team G Plays Yards Avg. TD	Game Avg. 8 Montana St. 11 290 26.4 36 30 12 2 8 Montana St. 11 268 24.4 35 25 7 1 1 268 24.4 35 25 7 1
2 Idaho (5) 11 834 5001 6.0 49 454.64 3	2 Boise St. 11 807 3543 4.4 20 3 Montana 11 875 3881 4.4 33 4 Idaho 11 818 4181 5.1 33 5 Weber St. 11 836 4388 5.2 39 6 Montana St. 11 900 4634 5.1 33 7 Eastern Wash. 11 837 4721 5.6 44 8 Idaho St. 11 855 4784 5.6 41 9 Northern Ariz. 11 848 5150 6.1 48	305.3 302.1 352.8 Team 380.1 1 Boise St. (14) 11 183 16.6 23 19 8 0 389.9 2 Nevada (15) 11 184 16.7 24 17 5 1 421.3 3 Montana 11 275 25.0 35 24 11 0 429.2 4 4 Idaho 11 275 25.4 37 32 7 0 434.9 5 Montana St. 11 304 27.6 36 26 16 3 468.2 6 Weber St. 7 Idaho St. 11 307 27.9 41 36 5 1 1 307 27.9 41 36 5 1 1 307 27.9 41 36 5 1 1 359 32.6 46 39 14 0 8 Eastern Wash. 11 350 32.7 46 38 12 2
RUSHING OFFENSE Play Game	RUSHING DEFENSE Play Pla	Game Avg. PUNT RETURNS 86.1 Team G No. Yds. TD Avg.
2 Eastern Wash. 11 449 1963 4.4 15 17.6.5 3 Boise State 11 501 1740 3.5 22 158.2 4 Weber State 11 438 1579 3.6 17 143.5 5 Nevada 11 452 1559 3.4 18 141.7 6 Montana 11 370 1378 3.7 20 125.3 7 Idaho State 11 424 1241 2.9 10 112.8 8 Montana State 11 354 1134 3.2 20 103.1 9 Northern Ariz. 11 393 1133 2.9 14 103.0	2 Boise St. (6) 11 387 1026 2.7 8 3 Nevada (11) 11 396 1298 3.3 14 4 Eastern Wash. (21) 11 411 1442 3.5 19 5 Idaho 11 427 1679 3.9 24 6 Montana St. 11 503 1699 3.4 15 7 Weber St. 11 493 1894 3.8 24 8 Northern Ariz. 11 454 1972 4.3 21 9 Idaho St. 11 471 2157 4.6 21	93.3 1 Boise St. (10) 11 41 442 0 10.8 118.0 2 Nevada (18) 11 42 413 2 9.8 131.1 37 350 0 9.5 152.6 4 Idaho (21) 11 30 283 0 9.4 154.5 5 Montana St. (25) 11 20 184 1 9.2 172.2 6 Weber St. 11 21 180 0 8.6 179.3 7 Idaho St. 11 22 179 0 8.1 196.1 8 Northern Ariz. 11 27 219 1 8.1 9 Eastern Wash. 11 17 127 0 7.5
PASSING OFFENSE Team G Att-Cmp-Int Pct. Yds. TD Avg.	PASSING DEFENSE Team Att-Cmp-Int Yds. TD	Game NET PUNTING Avg. Team Punts Avg. Ret. Ret. Avg.
1 Weber St. (1) 11 429-257-15 59.9 3764 23 342/2 2 2 Montana (3) 11 469-278-16 59.3 3482 26 316.5 3 Northern Ariz. (7) 11 447-204-28 45.6 3173 24 288.5 4 Idaho (10) 11 374-231-10 61.8 2990 26 271.8 5 Idaho St. (11) 11 417-219-21 52.5 2943 16 267.5 6 Nevada (14) 11 410-223-13 54.4 2782 20 252.9 7 Eastern Wash. (23) 11 387-192-19 49.6 2512 18 228.4 8 Montana St. (27) 11 421-195-24 46.3 2431 11 221.0 9 Boise St. 11 345-184-13 53.3 2270 13 206.4	1 Nevada (7) 387-169-20 2060 10 2 Boise St. (15) 420-198-26 2517 12 3 Idaho (30) 391-218-27 2502 9 4 Montana 452-226-19 2934 17 5 Weber St. 343-180-16 2494 15 6 Idaho St. 384-203-17 2627 20 7 Montana St. 397-220-11 2935 18 8 Eastern Wash. 426-254-15 3279 25 9 Northern Ariz. 394-228-13 3178 27	86.6 1 Boise St. (21) 76 37.2 31 113 35.7 94.5 2 Idaho (26) 54 39.6 23 263 34.8 103.3 3 Weber St. (28) 43 40.0 18 233 34.6 108.5 4 Montana St. (31) 68 37.9 28 237 34.4 118.7 6 Idaho St. 62 39.5 29 340 34.1 118.7 6 Nevada 66 36.0 27 184 33.2 126.9 7 Montana 67 36.9 31 277 32.8 136.6 8 Northern Artz. 65 39.3 34 429 32.7 141.6 9 Eastern Wash. 58 34.6 30 380 28.1
RUSHING Yds.	1990 Big Sky	SCORING Name G TD XP FG Pts. Ave.
Name G Car. Yds. Avg. TD PG 1 Devon Pearce, Idaho (2) 11 267 1393 5.2 15 126.64 2 Chris Thomas, Boise St. (29) 11 231 913 4.0 8 83.00 3 Harold Wright, E. Wash. 11 184 836 4.5 7 76.00 4 George Jackson, Weber St. 10 182 744 4.1 10 74.40 5 Tim Mitchell, E. Wash. 11 142 794 5.6 4 72.18 6 Gerald Robinson, No. Ariz. 11 129 554 4.3 6 50.36 7 Charles McKinzie, No. Ariz. 11 134 521 3.9 5 47.36 8 Marc Monestine, Montana 11 110 460 4.2 4 41.82 9 Rob Vera, Idaho St. 11 104 353 3.4 1 32.09	Individual Statistics Note—A player must play in at least 75% of his team's games and/or meet to minimum requirements of a particular category. (Parenthesis) indicate 1-AA rankit PUNT RETURNS (Min. 1.2 returns per game) 1 Winky White, Boise St. (5) 19 216 0 11.3 2 Treamelle Taylor, Nevada. (7) 3 Bill Cockhill, Montana (13) 2 Repair 11.0 3 Bill Cockhill, Montana (13) 4 Frank Robinson, Boise St. (19) 2 207 9 .8	18 4 Thayne Doyle, Idaho (14) 11 0 45 14 87 7.91 5 Darren Goodman, Idaho St. (18) 11 0 25 20 85 7.73 6 Jason Cromer, E. Wash. (26) 11 0 29 15 74 6.73 7 Hendricks Johnson, No. Az. 11 11 0 0 66 6.00 Mike Black, Boise St. 11 0 30 12 66 6.00 9 Kirk Duce, Montana 11 0 37 9 64 5.82 10 Jeff Black, Northern Ariz. 11 0 35 7 56 5.09
RECEIVING Name G CT Yds. TD CPG	5 Roman Carter, Idaho (25) 24 220 0 9.1 6 Dwight Richards, Weber St. (27) 15 136 0 9.0 7 Kurt Schulz, Eastern Wash. (31) 14 122 0 8.7 8 Scott Carlovsky, Idaho St. 14 92 0 6.5 9 Jerry Avery, Northern Ariz. 24 153 0 6.3	Name G No. Yds. TD PG
6 Treamelle Taylor, Nevada (21) 11 57 893 7 5.1 7 Ross Ortega, Nevada (28) 11 53 646 2 4.8 8 Joe Funk, Idaho St. 11 50 760 4 4.5 8 Bryan Krumwiede, Montana St. 11 50 515 3 4.5	KICKOFF RETURNS (Min. 1-2 returns per game) No. Yds. TD Avg. 1 Rob Tesch, Montana St. (4) 21 591 0 28.14	
10 Shannon Cabunoc, Montana 11 49 573 5 4.4 PASSING EFFICIENCE		No. No. Avg. G Yds.
Cmp. Cmp.	Int. Yds/ TD Rating Int. Pct. Yds. Att. TD Pct. Points 15 3.50 3700 8.64 23 5.37 143.2 16 3.99 3005 7.49 24 5.99 135.3	6 Ross Ortega, Nevada 61 35.57 11 2170
3 Scott Stuart, Eastern Wash. (21) 9 178 96 53.93 4 Fred Gatlin, Nevada (29) 11 350 190 54.29 5 John Bonds, Northern Ariz. 11 417 195 46.76 6 Mike Virden, Boise St. 11 331 178 53.78 7 Jason Whitmer, Idaho St. 11 323 167 51.70 8 Joe Volek, Montana St. 9 216 105 48.61 9 Mark Tenneson, Eastern Wash. 11 207 96 46.38 10 John Tetrault, Montana St. 10 189 83 43.92	8 4.49 1399 7.86 9 5.06 127.6 9 2.57 2364 6.75 17 4.86 121.9 24 5.76 3039 7.29 24 5.76 115.5 12 3.63 2182 6.59 13 3.93 114.9 16 4.95 2248 6.96 11 3.41 111.5 7 3.24 1255 5.81 6 2.78 100.1 10 4.83 1113 5.38 9 4.35 96.2 15 7.94 1085 5.74 5 2.65 85.0	Name G FGA FG PCt. FgPg 1 Kevin McKelvie, Nevada (2) 11 24 21 .875 1.97 2 Darren Goodman, Idaho St. (3) 11 28 20 .714 1.82 3 Jason Cromer, E. Wash. (11) 11 22 15 .682 1.36 4 Thayne Doyle, Idaho (12) 11 19 14 .737 1.27 5 Mike Black, Boise St. (21) 11 17 12 .706 1.09 6 Kirk Duce, Montana 11 14 9 .643 .82 7 Jeff Black, Northern Ariz. 11 10 7 .700 .64 Tim Klinger, Montana St. 11 16 7 .438 .64
Name G Car Gain Loss Net	Passing Total Offense	ALL-PURPOSE RUNNERS
1 Jamie Martin, Weber St. (1) 11 80 282 269 13 2 Grady Bennett, Montana (4) 11 84 415 213 20 3 John Bonds, Northern Ariz. (6) 11 74 144 275 -13 4 Fred Gatlin, Nevada (21) 11 48 89 167 -77 5 Mike Virden, Boise St. (22) 11 75 227 143 86 6 Jason Whitmer, Idaho St. (24) 11 78 195 207 -12 7 Scott Stuart, Eastern Wash. 9 21 103 53 56 8 Joe Volek, Montana St. 9 42 108 131 -22 9 John Tetrault, Montana St. 10 89 421 177 24 10 Devon Pearce, Idaho 11 267 1426 33 1393 *Touchdowns-responsible-for are players TDs scored and passed for.	3 428 3700 508 3713 7.31 25 337.55 Name 12 401 3005 485 3207 6.61 28 291.55 1 Treamer 11 417 3039 491 2908 5.92 25 264.36 2 Devon 8 350 2364 398 2286 5.74 18 207.82 3 Rob Te 4 331 2182 406 2266 5.58 16 206.00 4 Gerald 2 322 2248 401 2236 5.58 11 203.27 5 Shan 9 178 1399 199 1449 7.28 10 161.00 6 Chris T 33 216 1255 258 1232 4.78 7 136.89 7 Tim Mi 4 189 1085 278 1329 4.78 12 132.90 8 Roman 3 0 0 267 1393 5.22 15 126.64 9 Kaseyl	Rush Rec. PR KOR Yds. YdsPg.



-1990 Grizzly Statistics-



Team Statistics	3	
	UM	Opp.
First Downs	231	210
Rushing Attempts	369	423
Rushing Yards Gained	1767	1338
Rushing Yards Lost	363	391
NET RUSHING YARDAGE	1404	947
Yards Per Rush	3.8	2.2
Rushing Yards Per Game	127.6	86.1
Passes Attempted	469	452
Passes Completed	278	226
Passes Had Intercepted	16	19
Pass Completion Percentage	.593	.500
NET YARDS PASSING	3482	2901
Yards Per Pass Attempt	7.4	6.4
Yards Per Pass Completion	12.5	12.8
Passing Yards Per Game	316.6	263.7
Total Plays	838	875
Total Plays Per Game	76.2	79.6
TOTAL NET YARDS	4886	3848
Yards Gained Per Play	5.8	4.4
Yards Gained Per Game	444.2	349.8
Kickoff Returns/Kickoff Return Yards	47/910	45/947
Average Yardage Per Kickoff Return	19.4	21.2
Kickoff Returns Per Game	4.3	4.1
Punt Returns/Punt Return Yards	37/350	31/277
Average Yardage Per Punt Return	9.5	8.9
Punt Returns Per Game	3.4	2.8
Interception Returns/Interception Return Yards	19/211	16/205
Interception Returns/Interception Return Yards Average Yardage Per Interception Return	19/211 11.1	12.8
Average Yardage Per Interception Return	11.1	12.8
Average Yardage Per Interception Return Average Interceptions Per Game Punts/Total Punt Yardage Average Yards Per Punt	11.1 1.7	12.8 1.5
Average Yardage Per Interception Return	11.1 1.7 67/2502	12.8 1.5 74/3019
Average Yardage Per Interception Return Average Interceptions Per Game Punts/Total Punt Yardage Average Yards Per Punt	11.1 1.7 67/2502 37.3	12.8 1.5 74/3019 40.8
Average Yardage Per Interception Return Average Interceptions Per Game Punts/Total Punt Yardage Average Yards Per Punt Average Number of Punts Per Game	11.1 1.7 67/2502 37.3 6.1	12.8 1.5 74/3019 40.8 6.7
Average Yardage Per Interception Return Average Interceptions Per Game Punts/Total Punt Yardage Average Yards Per Punt Average Number of Punts Per Game Fumbles/Fumbles Lost	11.1 1.7 67/2502 37.3 6.1 24/14	12.8 1.5 74/3019 40.8 6.7 23/9
Average Yardage Per Interception Return Average Interceptions Per Game Punts/Total Punt Yardage Average Yards Per Punt Average Number of Punts Per Game Fumbles/Fumbles Lost Penallites/Yards Penalized	11.1 1.7 67/2502 37.3 6.1 24/14 68/674	12.8 1.5 74/3019 40.8 6.7 23/9 71/595
Average Yardage Per Interception Return Average Interceptions Per Game Punts/Total Punt Yardage Average Yards Per Punt Average Number of Punts Per Game Fumbles/Fumbles Lost Penalites/Yards Penalized Average Yards Per Penality	11.1 1.7 67/2502 37.3 6.1 24/14 68/674 9.9	12.8 1.5 74/3019 40.8 6.7 23/9 71/595 8.4
Average Yardage Per Interception Return Average Interceptions Per Game Punts/Total Punt Yardage Average Yards Per Punt Average Number of Punts Per Game Fumbles/Fumbles Lost Penalites/Yards Penalized Average Yards Per Penalty Penaltes Per Game/Penalty Penaltes Per Game/Yards Penalized Per Game 2 Point Safety/1 Point Safety	11.1 1.7 67/2502 37.3 6.1 24/14 68/674 9.9 6.2/61.3	12.8 1.5 74/3019 40.8 6.7 23/9 71/595 8.4 6.5/54.1
Average Yardage Per Interception Return Average Interceptions Per Game Punts/Total Punt Yardage Average Yards Per Punt Average Number of Punts Per Game Fumbles/Fumbles Lost Penalties/Yards Penalized Average Yards Per Penalty Penalties Per Game/Yards Penalized Per Game	11.1 1.7 67/2502 37.3 6.1 24/14 68/674 9.9 6.2/61.3 2/0	12.8 1.5 74/3019 40.8 6.7 23/9 71/595 8.4 6.5/54.1 0/0
Average Yardage Per Interception Return Average Interceptions Per Game. Punts/Total Punt Yardage Average Yards Per Punt Average Number of Punts Per Game. Fumbles/Fumbles Lost Penalties/Yards Penalized Average Yards Per Penalty Penalties Per Game/Yards Penalized Per Game. 2 Point Safety/1 Point Safety 3rd Down Conversions/Attempts/Made	11.1 1.7 67/2502 37.3 6.1 24/14 68/674 9.9 6.2/61.3 2/0 161/55	12.8 1.5 74/3019 40.8 6.7 23/9 71/595 8.4 6.5/54.1 0/0 190/62

P	ur	ıti	ng	
---	----	-----	----	--

	No.	Yds.	Avg.	Inside Opp. 20	Long
Whitney	39	1443	37.0	9	58
Duce	23	832	36.2	6	50
Montana	67	2502	37.3	16	-
Opponents	74	3019	40.8	15	_

Rushing

	G-G5	Att.	Gain	Loss	Net-Avg.	ID	Long
Monestine	11/8	110	490	30	460-4.2	4	33
Rice	7/3	64	366	8	338-5.6	3	25
Bennett	11/11	84	415	213	202-2.4	4	44
Gillie	6/0	44	180	17	163-3.7	5	23
Montana	11/11	369	1767	363	1404-3.8	20	_
Opponent	11/11	423	1338	391	947-2.2	16	-

Passing

		Cmp							Long
	G-S	Att.	Cmp.	Pct.	Int.	Yds.	TDs	Rtng	Pass
Bennett								135.3	
Lebo	6/0	68	35	.515	0	477	2	120.1	50
Montana	11/11	469	278	.593	16	3482	26	133.1	-
Opponents	11/11	452	226	.500	19	2901	17	107.9	-

Punt Returns

Montana Opponents		37 31	350 277	9.5 8.9	31.8 25.2	3.4 2.8	0	
Cabunoc	11	6	31	5.2	2.8	.6	0	10
Cockhill	10	28	298	10.6	29.8	2.8	0	33
Opponents			Yds	Yds Ret	Yds Game	Ret TDs	Ret	

All-Purpose Running Receiving Punt Ret Kickoff Ret

	Receiving	runt net	vickon ver		
	No. Yds.	No. Yds.	No. Yds.	Yards	Yds Game
Cabunoc	49-573	6-31	33-709	1313	119.4
Trevathan	71-1006	0-0	0-0	1006	100.6

(Leat	ieis Oii	iy)	Receiving			
	G/GS	Rec.	Yds.	Yds		

G/GS	Rec.	Yds.	Yds/Rec.	Yds/Game	TDs	Rec./Game
Trevathan	71	1006	14.2	100.6	7	7.1
Cabunoc	49	573	11.7	52.1	5	4.5
Whitney	40	499	12.5	45.4	1	3.6
Clark 9/8	30	399	13.3	44.3	1	3.3
Cockhill	23	309	16.9	38.9	6	2.3
Monestine	17	82	4.8	7.5	0	1.6
Turk 5/0	11	131	11.9	26.2	0	2.2
Montana11/11	277	3477	12.6	316.1	25	_
Opponents 11/11	226	2934	13.0	266.7	17	_

Field Goals

				I lelu	Cours					
	G	1-19 Yards FGA-FGM/Pct	20-29 Yards	30-39 Yards	40-49 Yards	Over 50	-Total-	RIL	FG/G	ίοnα
	U	I GA-I GM/I CL	I OA-I OM/I CI	I OA I OMIT CE	I ON I ONIT CE	1 On 1 Original	1 On 1 On 1 Ct	Dik	10/0	Long
Duce	11	0-000	4-4-1.00	3-133	5-480	2-000	14-964	1	.8	49
Montana	11	0-000	4-4-1.00	3-133	5-480	2-000	14- 964	0	.8	_
Opponents	11	0-000	4-375	6-583	7-343	1-000	18-1161	1	1.0	_

Total Offense

		-Rushing Yards-						g Yards-						
	Att.	Gain	Loss	Net	TDs	Att.	Cmp.	Yards	TDs	Plays	Yds	Yds Game	TDs	TDs Game
Bennett	84	415	213	202	4	401	243	3005	24	485	3207	6.6	28	2.6

Scoring Leaders


					30	OIIII	g Leau	CIS					
		-To	uchdow	ns-			-Extra P	oints—					
	G	Pass Rcpt	Rush	Return	Total	Kick	Pass Rcpt	Run	Total	FGs	Safety	Tot Pts	Pts Game
Duce	11	0	0	0	0	40	0	0	40	9	0	67	6.1
Cockhill	10	6	1	0	7	0	1	0	1	0	0	44	4.4
Trevathan	10	7	0	0	7	0	0	0	0	0	0	42	4.2
Montana Opponent	11	25 17	20 16	2	47 37	40 24	3 2	2	45 28	9 11	2	363 287	33.0 26.1
opponent			10	*	0,	~ 1	-	_	_0		•		_0.2


Kickoff Returns


Kickoff Returns							Interceptions
	G	Returns	Yards	Yards Ret	TDs	Long Ret	G Intcepts Yards Yds Return TDs Long
Cabunoc	11	33	709	21.5	0	46	Morris
LeProwse	11	5	72	14.4	0	20	Dorris
Montana	11	47	910	19.4	0	_	Collins 11 3 16 5.3 0 0
Opponents		45	947	21.1	0 .	_	Stringer 9 3 21 7.0 0 7
орронения							Graves
							Montana 11 19 211 11.1 1 -
							Opponents 11 16 205 12.8 2 -

Defensive Statistics CICS IIT AT TT Sacks/Yds. TL/Yds. FF

Player, Position	G/GS	UT	AT	TT	Sacks/Yds.	TL/Yds.	FF	FR	Blk	Misc-TD	PD	Int
Mike McGowan	11/11	51	42	93	6-37	10-19	1	0	0	0	4	0
Sean Dorris	10/10	38	45	83	0-0	0-0	0	0	0	0	7	3
Steve Collins	11/11	28	48	76	3-23	5-11	2	1	0	0	0	3
Bryan Tripp	11/11	27	46	73	4-16	4-11	1	1	0	0	1	1
Don Graves	8/7	29	18	47	0-0	0-0	2	0	0	0	11	2
Kevin Morris	9/9	23	20	43	0-0	1-3	1	2	0 -	1	6	3
Joe Kalafat	11/11	17	26	43	4-32	4-10	0	1	0	0	1	0
Chad Lembke	10/0	22	19	41	2-12	3-6	0	0	0	0	0	0
Paul LeProwse	11/0	18	19	37	1-5	4-8	0	0	0	0	1	0
Gary Kaiser	8/3	20	15	35	0-0	2-8	1	1	0	0	1	0
Sam Davidson	11/0	18	13	31	3-11	1-1	1	0	0	0	1	0
Kirk Murphy	10/10	12	19	31	1-5	3-4	2	0	0	0	0	0
Greg Ferguson	10/1	10	20	30	1-9	0-0	0	1	0	0	2	0
Galen Lawton	6/5	13	16	29	0-0	0-0	0	0	0	0	4	0
Nels Kludt	11/11	6	21	27	3-22	1-4	0	0	0	0	3	0
Darrin Stringer	9/2	15	11	26	0-0	1-7	0	0	0	0	11	3
Gregg Smerker	11/7	11	13	24	1-10	4-13	1	0	0	0	0	1
Wade Thoemmes	11/4	12	11	23	7-55	1-5	1	0	1	0	0	0
Todd Erickson	9/1	3	18	21	0-0	0-0	0	0	0	0	1	1
Troy Franks	5/0	9	7	16	0-0	0-0	0	0	0	0	1	0
Dethrick Slocum	8/3	3	13	16	0-0	0-0	2	0	0	0	5	0
Tony Goulet	8/1	3	11	14	0-0	0-0	0	0	0	0	1	1
Thad Huse	6/0	4	8	12	1-7	0-0	0	1	0	0	0	1
Kyle Mirich	7/0	1	9	10	0-0	1-3	0	0	0	0	1	0
Lance Allen	4/0	6	3	9	0-0	2-12	1	0	0	0	0	0
Kelly McCallum	9/.0	3	6	9	1-10	1-3	0	1	0	0	1	0
Others	11/0	30	39	69	3-14	3-8	0	5	1	0	2	0
Montana	11/11	432	536	968	41-268	51-136	16	14	2	1	65	19
Opponents	11/11	392	527	919	33-243	56-197	11	21	. 1	2	27	16











Season-by-Season Results-



3
1897 UM Opp. 0 The "Tigers" 0 0 The "Tigers" 0 0 The "Tigers" 0 4 Butte Bus. College 20 12 Meetings State 16
10 @ Butte Bus. College 26 (1-2-3)
1898 UM Opp. 5 Helena Ath. Club 6 0 Anaconda Ath. Club 18 6 @ Montana State 0 16 Montana State 0 (2-2) 0
1899 UM Opp. 12 Anaconda Ath. Club 5 0 @ Montana State 38 0 Montana State 5 (1-2)
UM
UM
UM
UM
1904 Opp.
1905 UM Opp. 0 Utah 42 0 @ Whitman College 5 6 @ Washington State 28 23 Utah State 0 88 Ft. Shaw Indians 0 (2-3)
1906 UM Opp. 32 Ft Shaw Indians 6 0 Washington State 5 11 Spokane Ath. Club 0 0 @ Utah 42 6 @ Utah State 16 0 Ex-Collegians 6 (2-4)
1907 Opp.
1908 UM
UMOpp. 33 Missoula High0

Season-
52 Ft. Shaw Indians
UM Opp. 8 Mont. Schl. Mines 0 0 @ Montana State 0 3 Utah State 5 5 @ Gonzaga 17 3 @ Mont. Schl. Mines 0 10 Montana State 0 (3-2-1)
OM
1912 UM Opp. 28 Missoula High 0 7 @ Montana State 0 0 @ Utah State 17 3 @ Utah 10 39 Montana State 3 18 @ Gonzaga 6 9 @ Willamette 30 (4-3)
1013
UM
1914 UM Opp. 87 Butte Ramblers 0 10 Washington State 0 20 @ Idaho 0 32 Utah State 0 26 Montana State 9 13 North Dakota State 0 19 @ Gonzaga 0 (6-0-1)
UM Opp. 15 Idaho 3 7 @ South Dakota 10 10 @ North Dakota 10 7 @ Washington State 27 50 Butte Centervilles 0 6 Syracuse 6 (2-2-2)
UM
1917 Opp. 6 Utah State
—no team—
UM
UM

34 Montana Wesleyan 0 0 @ Washington State31 7 @ Whitman College13 28 Montana State 0 Idaho 20
UM
1922 UM Opp. 0 @ Washington .26 37 Montana Wesleyan .0 15 Idaho Tech .12 6 @ Gonzaga .37 7 Montana State .6 0 Whitman College .13 0 Idaho .39 (3-4)
1923 UM Opp. 27 Mt. Saint Charles 0 0 @ Idaho. 40 25 Mont. Schl. Mines 0 2 Gonzaga 25 16 @ Whitman College 7 14 @ Washington 26 24 @ Montana State 13 0 @ Pacific College 6 (4-4) UM 1924 UM Opp. 40 Mt. Saint Charles 7
13 Idaho
1925 UM
1926 Opp. Oregon
1927
1928 Opp. 13 Butte Centervilles 0 13 Anaconda Anodes 0 6 Washington State 26 0 Washington . 25 20 Mont. Schl. Mines 0 6 Idaho 21 0 Montana St. (in Butte) 0 6 @ Oregon 31 0 @ Oregon State 44

34 Montana Wesleyan 0	1929
0 @ Washington State31 7 @ Whitman College13	UMOpp. 18 Anaconda Anodes 2
28 Montana State 0 7 Idaho20	19 Mt. Saint Charles 0 6 @ Washington 6
(4-3)	0 @ Idaho19
UMOpp.	45 Intermountain U 0 12 Montana St. (in Butte)14
25 Idaho Tech	18 @ California53
6 Whitman College14	0 Washington State 13 0 @ UCLA14
7 @ Idaho35 14 @ Montana State 7	(3-5-1)
7 North Dakota State 6 0 @ Gonzaga 0	UMOpp.
(3-3-1)	18 Anaconda Anodes
UMOpp.	0 @ Washington27
0 @ Washington	13 Montana St. (in Butte) 6 0 @ Washington State61
37 Montana Wesleyan 0 15 Idaho Tech	0 @ California46
6 @ Gonzaga37	27 Gonzaga 15 12 Idaho 6
7 Montana State 6 0 Whitman College13	(5-3)
0 Idaho39 (3-4)	UMOpp.
1923	0 Mt. Saint Charles 2
UMOpp. 27 Mt. Saint Charles 0	0 @ Washington25 19 @ Idaho21
0 @ Idaho40	0 Washington State
25 Mont. Schl. Mines 0 2 Gonzaga25	37 Montana St. (in Butte) 6 0 @ Oregon State19
16 @ Whitman College 7	0 @ USC69 (1-6)
14 @ Washington26 24 @ Montana State13	1932
0 @ Pacific College 6	ОМОрр.
(4-4)	25 Anaconda Anodes 0 13 @ Washington26
UMOpp.	14 Carroll College
40 Mt. Saint Charles 7 13 Idaho41	6 Idaho
7 @ Washington52	7 Montana St. (in Butte)19 0 @ Washington State31
106 @ Montana Mines 6 14 Gonzaga20	6 Oregon State35
61 Pacific University 7	13 @ Gonzaga56 (2-7)
3 @ Stanford	1933
(4-4)	UMOpp. 0 @ Oregon State20
UMOpp.	7 Washington State 13
0 Washington State 9	6 @ Idaho12 32 Montana St. (in Butte) 0
14 Gonzaga (in Butte) 14	7 @ Stanford33
57 Montana Schl. Mines 0 7 @ Oregon State27	13 @ Gonzaga 7 26 Utah State 0
20 @ Idaho14	(3-4)
7 @ USC27 28 Montana State	UMOpp.
(3-4-1)	0 @ Washington State27
UMOpp.	48 Mont. Schl. Mines 0
0 Oregon49	6 Idaho
12 Idaho	7 @ Oregon State 7
27 Montana State (in Butte) 0 6 @ Gonzaga10	4 @ Gonzaga 6 (2-5-1)
6 @ Gonzaga	1935
21 @ Sacramento St 0 0 @ USC61	UMOpp. 0 @ USC9
(3-5)	20 Montana St. (in Butte) 0
UMOpp.	7 Washington State
19 Butte Centervilles 0	7 @ Washington33
8 Mt. Saint Charles 0 0 @ Washington State 35	7 Gonzaga (in Gt. Falls) 7 0 @ Stanford
0 @ Washington32	0 Oregon State 0 (1-5-2)
6 @ Idaho42 13 @ California33	1936
6 Montana St. (in Butte) 0	ОМОрр.
0 @ Gonzaga 0 (3-4-1)	0 @ Washington State19 0 @ UCLA30
1928	45 Idaho, South Branch13 6 Gonzaga0
UMOpp. 13 Butte Centervilles0	27 Montana St. (in Butte) 0
13 Anaconda Anodes 0 6 Washington State26	7 @ Oregon State14 16 Idaho0
0 Washington25	24 San Francisco (in Butte). 7
20 Mont. Schl. Mines 0 6 Idaho21	13 North Dakota 6 (6-3)
0 Montana St. (in Butte) 0	1937
6 @ Oregon	UMOpp. 25 Whitman College0
7 @ Gonzaga 0	13 @ Texas Tech 6
(4-5-1)	36 Okla. City (in G. Falls) 6

13 San Francisco (in Butte). 7 19 Montana St. (in Butte) 0 23 Gonzaga 0 0 @ Idaho
1938 Opp.
UM
UM
UM
UM
1943-44 —no team-
UM
UM 1946 Opp. 31 Eastern Washington 7 26 Colorado State 0 0 @ Oregon 34 20 Montana St. (in Butte) 7 0 Utah State 26 19 Idaho 0 7 @ UCLA 61 0 @ Washington 21 (4-4)



-Season-by-Season Results (Cont'd)-



UMOpp.	14 @ New Mexico20	22 Idaho	Camellia Bowl (Sacramento, CA)
21 @ Eastern Washington 0 21 Portland 0	25 Montana State,21 20 Utah41	25 Weber State	3 North Dakota St30 (10-1)
7 @ Arizona40	(3-6) 1955	22 @ Idaho State	UMOpp.
12 Montana St. (in Butte)13	UMOpp. 12 @ Houston54	12 @ New Mexico41 16 @ Colorado State15	28 No. Dakota (in Billings). 7 30 @ Northern Illinois 6
13 @ Washington State12 21 @ Idaho	0 Wyoming (in Billings) 35 27 Brigham Young13	(5-5)	20 @ Northern Arizona 0 38 Weber State
14 @ California	13 Denver	UMOpp.	44 Idaho (in Pullman)26 35 @ Idaho State34
14 @ Hawaii	19 New Mexico14	16 @ British Columbia 0 0 Wyoming (in Billings)35	35 @ South Dakota 7
(7-4)	19 @ Montana State 0	13 North Dakota	35 Montana State 0
UMOpp. 7 Washington (in G. Falls) 12	0 @ Arizona29 0 @ Idaho31	13 Idaho State	24 @ South Dakota St 0 Camellia Bowl (Sacramento, CA)
7 Utah State	(3-7) 1956	6 @ New Mexico24 13 @ Weber State19	16 North Dakota St31 (10-1)
0 Washington State48	UMOpp. 12 @ Arizona27	3 @ Montana State18 12 Colorado State20	UMOpp.
14 Montana St. (in Butte) 0 0 @Idaho39	6 @ Utah26 13 @ Denver22	(1-9)	14 So. Dakota (in G. Falls). 7 27 @ North Dakota14
20 @Brigham Young 26 14 College of Pacific	13 Utah State	UMOpp. 29 British Columbia24	38 @ Cal Poly (SLO)14 12 Idaho21
7 @Stanford	20 @ Colorado State34 13 Montana State33	7 @ Pacific23	24 @ Boise State
(3-7) 1949	13 Wyoming (in Billings) 34 13 @ New Mexico 14	0 @ New Mexico20 0 Utah State41	14 Pacific
UMOpp. 33 S. Dakota (in Billings) 13	0 Idaho14 (1-9)	20 Weber State 12 7 Western Illinois 0	30 @ Montana State 0 11 @ Hawaii
7 @Washington State13 18 @Utah State13	1957	7 @ Idaho State	29 @ Portland State 36 (6-5)
12 @Colorado State27 14 @ Oregon State63	UMOpp. 13 @ Utah32	7 @ San Diego Marines43 (3-6)	1979
19 Idaho	0 Wyoming (in Billings) 20 7 @ Brigham Young 20	UMOpp.	0 @ South Dakota35
19 Eastern Washington 6 25 Brigham Young18	13 Denver	13 @ Utah	14 No. Dakota (in Billings) . 42 40 Northern Arizona17
(5-4)	21 New Mexico	16 Idaho State	6 @ Pacific24 12 Weber State7
UMOpp.	13 @ Montana State22 7 Colorado State19	21 @ Utah State	7 @ Idaho State14 4 @ Hawaii30
52 @ Eastern Washington 0 28 @ Idaho27	(2-7)	13 Pacific 7	42 Boise State
13 @ Oregon	UMOpp. 6 @ Utah20	14 @ Western Michigan17	17 @ Idaho31 7 @ Tulsa10
33 Montana St. (in Butte) 0 0 @ Oregon State20	14 Wyoming (in Billings)21 16 @ New Mexico44	33 @ Portland State 7 (4-6)	(3-8)
35 Puget Sound	0 @ Denver	UMOpp.	UMOpp. 41 Simon Fraser (in G. Falls) 14
38 Utah State	12 Brigham Young	6 No. Dakota (in Billings) .30 7 @ South Dakota21	10 @ North Dakota
(5-5)	6 Idaho	10 Portland State 0 0 Weber State	10 @ Northern Arizona 14 31 South Dakota
UMOpp. 7 @ Washington58	13 @ San Diego24 (0-10)	0 @ Pacific28 14 @ Idaho State17	19 Idaho State14
25 New Mexico	1959	8 @ Northern Arizona34 0 Montana State38	7 @ Montana State
9 Idaho	UMOpp. 19 North Dakota27	6 @ Idaho40 (1-8)	7 Idaho
6 @ Utah State19	0 Wyoming (in Billings) 58 12 @ Brigham Young 0	1967	(4-6) 1974
7 Wyoming	12 Denver	UMOpp. 19 @ North Dakota14	UMOpp. 14 @ Simon Fraser23
10 @ Washington State47 (2-7)	14 New Mexico	7 So. Dakota (in Billings) 3 13 @ Weber State12	10 @ South Dakota24 17 @ Nevada-Las Vegas20
UMOpp.	6 @ Montana State40 6 @ Idaho9	21 Pacific 7 14 Idaho 19	24 Weber State 13 27 Northern Arizona 0
0 Utah State	(1-8) 1960	20 Idaho State	35 @ Idaho
7 Brigham Young28 17 @ Denver 7	UMOpp. 21 @ North Dakota14	8 @ Montana State14 14 @ Utah State20	29 Montana State
0 @ Colorado State41 14 @ Oregon14	0 Wyoming (in Billings) 14 12 Utah State	55 @ Portland State 7 (7-3)	42 Boise State56 (3-6-1)
35 Montana State	18 Idaho	UMOpp.	UM
20 @ San Jose State39 6 @ New Mexico12	6 Brigham Young	37 No. Dakota (in Billings) . 10 0 @ South Dakota21	51 South Dakota
(2-7-1)	10 Montana State	58 Portland State	48 @ Weber State12
UMOpp. 13 @ Brigham Young27	6 @ New Mexico24 (5-5)	45 @ Idaho	7 Idaho State
7 Wyoming27	1961	24 Montana State	3 @ Montana State20 28 @ Boise State39
12 Idaho	0 Wyoming (in Billings) 29	16 Weber State	33 Portland State
32 Colorado State	6 @ Utah State	(2-7) 1 969	10 @ Simon Fraser24 (6-4)
14 @ Utah State	6 @ Brigham Young 7 12 Utah24	UMOpp. 24 @ North Dakota10	UMOpp.
(3-5) 1954	22 Colorado State	31 So. Dakota (in G. Falls).20 52 Northern Arizona 7	19 @ Nevada-Las Vegas21 49 @ Portland State50
UMOpp. 31 Fort Lewis (WA)7	14 Idaho (in Boise) 16 (2-6)	20 @ Weber State	28 Weber State
6 @ Iowa48 13 @ Denver19	UMOpp.	46 Idaho State	17 @ Boise State
20 Utah State	0 Wyoming (in Billings) 13 8 @ North Dakota 14	7 @ Montana State 6 14 Cal Poly (SLO) 0	12 Montana State21 21 Idaho State17
34 @ Colorado State37	20 @ Utah State43	58 South Dakota St 0	19 @ Idaho28

Season-by-
14 @ New Mexico 20 25 Montana State 21 20 Utah 41 (3-6)
1955 Opp. 12 @ Houston
1056
UM Opp. 12 @ Arizona 27 6 @ Utah 26 13 @ Denver 22 13 Utah State 27 21 Brigham Young 13 20 @ Colorado State 34 13 Montana State 33 13 Wyoming (in Billings) 34 13 @ New Mexico 14 0 Idaho 14
1957 UM Opp. 13 @ Utah 32 0 Wyoming (in Billings) 20 7 @ Brigham Young 20 13 Denver 26 35 @ Utah State 25 21 New Mexico 6 13 @ Idaho 31 13 @ Montana State 22 7 Colorado State 19 (2-7)
1958
6 @ Utah
UMOpp.
19 North Dakota
UMOpp.
UM Opp 21 @ North Dakota 14 0 Wyoming (in Billings) 14 12 Utah State 14 18 Idaho 14 26 @ Denver 12 6 Brigham Young 7 26 @ Colorado State 14 10 Montana State 6 6 @ Utah 16 6 @ New Mexico 24 (5-5) 24
1061
0 Wyoming (in Billings) 29 6 @ Utah State 54 40 New Mexico 8 6 @ Brigham Young 7 12 Utah 24 22 Colorado State 19 9 @ Montana State 10 14 Idaho (in Boise) 16 (2-6)
UMOpp. 0 Wyoming (in Billings) 13

22 Idaho	. 6 27 15 19
1963 UM	.35 .19 .27 .14 .62 .24 .19
1964 29 British Columbia	. 41 . 12 . 0 . 14 . 30
UM	. 15 . 0 . 14 . 54 . 35 . 7 . 24 . 17 . 7
1966 Of No. Dakota (in Billings) Of @ South Dakota Of Portland State Weber State Of @ Pacific Id @ Idaho State Monthern Arizona Of Montana State Of @ Idaho (1-8)	. 28 .28 .17 .34
UM OPPORT	. 19 . 0 . 7 .14
UM O 37 No. Dakota (in Billings) 0 @ South Dakota	. 21 . 0 . 50 . 56 . 23 . 29
UM	. 17

Camellia Bowl (Sacramento, CA) 3 North Dakota St30
(10-1)
1970 Opp. 28 No. Dakota (in Billings) . 7 30 @ Northern Illinois . 6 20 @ Northern Arizona . 0 38 Weber State 29 44 Idaho (in Pullman) 26 35 @ Idaho State 34 35 @ South Dakota 7 31 Portland State 25 35 Montana State 0 24 @ South Dakota St 0 Camellia Bowl (Sacramento, CA) 16 North Dakota St 31 (10-1)
1971
UM
UMOpp. 0 @ South Dakota35
14 No. Dakota (in Billings). 42 40 Northern Arizona
UMOpp. 41 Simon Fraser (in G. Falls) 14
41 Simon Fraser (in G. Falls) 14 10 @ North Dakota
UM Opp. 14 @ Simon Fraser23
10 @ South Dakota. 24 17 @ Nevada-Las Vegas. 20 24 Weber State. 13 27 Northern Arizona. 0 35 @ Idaho. 35 24 @ Portland State. 14 29 Montana State. 43 22 @ Idaho State. 25 42 Boise State. 56 (3-6-1)
UMOpp. 51 South Dakota17
51 South Dakota 17 21 Nevada-Las Vegas 20 48 @ Weber State 12 7 Idaho State 12 14 Idaho 3 3 @ Montana State 20 28 @ Boise State 39 33 Portland State 16 28 @ Northern Arizona 22 10 @ Simon Fraser 24 (6-4) (6-4)
1976 UMOpp. 19 @ Nevada-Las Vegas21
19 @ Nevada-Las Vegas. 21 49 @ Portland State. 50 28 Weber State. 25 21 Northern Arizona. 23 17 @ Boise State. 14 19 @ Northern Colorado. 27 12 Montana State. 21 21 Moha State. 17

45 Simon Fraser
UM 1977 Opp. 13 Nevada-Las Vegas 15 24 @ Northern Arizona 25 40 Portland State 25 23 Weber State 31 17 Boise State 43 20 Idaho 31 16 Idaho 31 17 Idaho State 15 19 @ Montana State 24 34 Northern Colorado 13 18 @ Puget Sound 17 (4-6) 17
UM 1978 12 Puget Sound 23 16 @ Portland State 27 6 Northern Arizona 21 27 @ Weber State 7 15 @ Boise State 7 30 Idaho 34 28 @ Idaho State 7 17 @ Nevada-Las Vegas 25 24 Montana State 8 31 Northern Colorado 14 7 @ San Jose State 35 (5-6)
UM
UM 1980 Opp. 60 Simon Fraser 27 0 @ Portland State 20 0 Idaho 42 10 Boise State 44 21 @ Weber State 38 0 @ Idaho State 17 42 Eastern Washington 7 7 Montana State 24 31 Northern Arizona 21 7 @ Nevada-Reno 10 (3-7)
UM Opp. 29 @ Northern Arizona 23 42 Northern Iowa 21 13 @ Boise State 27 16 @ Idaho 14 24 Idaho State 21 33 Portland State 3 27 @ Montana State 17 33 Nevada-Reno 26 6 Weber State 7 13 @ E. Wash (in Spokane) 14 (7-3)
1982 UM
UM 1983 Opp. 21 Boise State 20 35 Portland State 19 21 @ N. Arizona 17 28 Weber State 26 0 Nevada-Reno 38 24 @ Idaho 45 8 @ Montana State 28 4 Long Beach State 38 26 @ E. Wash. (in Spokane) 27 17 Idaho State 31 (4-6) (4-6) (4-6)



Season-by-Season Results (Cont'd)—



UM	Opp.
42	Abilene Christian28
17	@ Portland State16
3	@ Idaho State43
14	@ Weber State47
18	Northern Arizona24
14	Eastern Washington14
7	@ Boise State35
39	Idaho40
24	Montana State34
28	@ Nevada-Reno31
31	Army45
	(Mirage Bowl in Tokyo)
	(2-8-1)

UM	1989 Opp.
41	Eastern New Mexico15
37	@ Fresno State52
30	Portland State21
22	@ Eastern Washington 16
24	@ Idaho30
31	Weber State6
40	Nevada-Reno22
38	@ Northern Arizona14
48	Boise State13
17	@ Montana State2
35	Idaho State21
48	
	Jackson State\$7
25	Eastern Illinois\$19
15	@ Georgia Southern\$45
	(\$I-AA Playoff game)
	(11-3)

UM 31 17 16 23 35 0 18 29 3 19 32	1985 Cal-Fullerton @ Minnesota Portland State Reno Idaho State @ Idaho @ Montana State Weber State Boise State @ Eastern Washingtor @ Northern Arizona. (3-8)	30 62 38 29 38 41 57 28
UM 22 62 45	1990 @ Oregon State Thomas More McNeese State	0

32	@ Northern Arizona31 (3-8)
UM 22 62 45 35 39 48 35 27 14 42	1990 Opp @ Oregon State 15 Thomas More 0 McNeese State 22 Eastern Washington 36 @ Boise State 41 @ Weber State 37 Northern Arizona 14 Montana State 18 @ Nevada 34 Idaho 35 @ Idaho State 23 (7-4)

UM	1986 Opp.
17	@ Nevada-Reno51
28	@N. Arizona34
42	E. Washington37
0	@ Boise State31
38	Idaho State31
59	Montana State28
31	Idaho38
55	@ Weber State29
57	@ Idaho State13
35	@ Portland State14
	(6-4)

UM	1987	Орр.
3	Portland State	20
17	@No. Arizona	24
41	Nevada-Reno	29
	@No. Iowa	
	@Idaho	
	Boise State	
	Weber State	
	@Montana State	
	Idaho State	
	@Eastern Washington	
26	@Cal State-Fullerton.	43
	(6-5)	

UM	1988	Орр.
35	E. New Mexico	
41	So. Dakota State	16
34	@Idaho State	7
26	Idaho	17
3	@Nevada-Reno	27
30	Eastern Washington	6
33	No. Arizona (2 OT)	26
28	@Boise State	31
41	@Weber State	
17	Montana State	
0	@Portland State	21
19	@Idaho\$	
1	\$1-AA Playoff game	
1	(8-4)	
	(0 -)	



The 1938 Grizzly coaching staff, L-R: Jiggs Dahlberg, Doug Fessenden, Harry Adams.

-All-Opponents Record-

	w	L	T	
Abilene Christian	1	0	0	Northern Colorado
Arizona	1	3	0	Northern Illinois
Army	0	1	0	Northern Iowa
Boise State	6	20	0	Oklahoma City
Brigham Young	5	11	0	Oregon
British Columbia	2	0	0	Oregon State
California	0	1	0	Pacific University
Cal-Fullerton	1	1	0	University of the Pacific
Cal Poly (San Luis Obispo)	2	0	0	Pocatello Marines
Carroll College	1	0	0	Portland
Colorado State	6	10	0	Portland State
DePaul	1	0	0	Puget Sound
Eastern Illinois	1	0	0	Rice
Eastern New Mexico	2	0	Ö	San Diego
Eastern Washington	11	5	1	San Diego Marines
Farragut Naval Base	0	2	0	San Francisco
Fresno State	0	1	0	San Jose State
Georgia Southern	0	î	0	Simon Fraser
Gonzaga	11	9	4	South Dakota
Hawaii	1	3	0	South Dakota State
Houston	0	1	0	Southern California
Humboldt State	Ŏ	Ô	0	Stanford
Idaho	19	51	2	Syracuse
Idaho State	22	11	0	Texas Tech
Iowa	0	1	0	Thomas More
Jackson State	1	0	0	Tulsa
	0	1	0	UCLA
Long Beach State	0	0	0	Utah
McNeese State	1	0	0	Utah State
	_		0	Washington
Minnesota	0 53	1 32	_	Washington State
Montana State			5	Weber State
Montana Tech	12	4	2	Western Illinois
Nevada-Las Vegas	1	4	0	Whitman
Nevada-Reno	4	9	0	Willamette
New Mexico	4	10	0	
North Dakota	11	7	1	Wyoming
North Dakota State	2	2	0	
Northern Arizona	14	10	0	

	W	L	Т
Northern Colorado	3	1	0
Northern Illinois	1	0	0
Northern Iowa	3	0	0
Oklahoma City	1	0	0
Oregon	0	4	1
Oregon State	1	12	2
Pacific University	2	0	0
University of the Pacific	2	5	0
Pocatello Marines	1	0	0
Portland	2	0	1
Portland State	15	8	0
Puget Sound	3	1	0
Rice	0	1	0
San Diego	0	1	0
San Diego Marines	0	1	0
San Francisco	2	1	1
San Jose State	0	3	0
Simon Fraser	2	2	0
South Dakota	7	6	0
South Dakota State	3	0	0
Southern California	0	5	0
Stanford	0	4	0
Syracuse	0	0	1
Texas Tech	1	3	0
Thomas More	1	0	0
Tulsa	0	1	0
UCLA	0	7	0
Utah	0	11	0
Utah State	9	25	0
Washington	1	16	1
Washington State	2	30	0
Weber State	20	9	0
Western Illinois	1	0	0
Whitman	5	6	1
Willamette	0	1	0
Wyoming	0	12	0
	325	401	23



The Grizzly Record Book-

Individual Records—Single Season



RUSHING

Most Carries
241, Greg Iseman, 1982
Most Net Yards
1,253, Steve Caputo, 1971
Highest Average Per Carry
8.2, Dick Imer, 1953 (86-703)
Most Touchdowns Rushing
11, Steve Sullivan, 1920
10, Greg Iseman, 1982
9, Dick Imer, 1954

PASSING

Most Attempts
440, Brent Pease, 1986
Most Completed
247, Grady Bennett, 1989
Most Yards
3,091, Grady Bennett, 1989
Highest Completion Percentage
(minimum of 100 attempts)
65.8%, Scott Werbelow, 1987 (133x202)
Most Passes Had Intercepted
16, Marty Mornhinweg, 1984
16, Grady Bennett, 1990
Most Touchdown Passes
30, Brent Pease, 1986

TOTAL OFFENSE

Most Plays
531, Grady Bennett, 1989
Most Yards
3,281, Grady Bennett, 1989
(Rush—190; Pass—3,091)
PASS RECEIVING

Most Receptions
71, Mike Trevathan, 1990
Most Yards
1,046, Mike Rice, 1986
Most Touchdowns
13, Mike Rice, 1986

9, Brian Salonen, 1983
PUNTING

Most Punts
73, Jody Farmer, 1988
Most Yards
3,161, Jody Farmer, 1988
Highest Average
(minimum of 35 punts)
44.7, Mike Rice, 1985 (62-2,771)
PUNT RETURNS

Most Returns 42, Karl Stein, 1970 Most Yards 417, Karl Stein, 1970 Highest Average

20.2, Greg Anderson, 1974 (13-263)

KICKOFF RETURNS

Most Returns
33, Shannon Cabunoc, 1990
Most Yards
709, Shannon Cabunoc, 1990
Highest Average
#33.5, Greg Anderson, 1974 (10-335)
29.4, Renard Coleman, 1987 (20-588)
PASS INTERCEPTIONS

Most Interceptions
11, Karl Stein, 1969
Most Yards Returned
218, Greg Anderson, 1978
(6 interceptions)
SCORING

Most Points
84, Kirk Duce, 1988
84, Greg Iseman, 1982
80, Mike Rice, 1986
79, "Wild" Bill Kelly, 1926
Most Touchdowns
14, Greg Iseman, 1982
13, Mice Rice, 1986
12, "Wild" Bill Kelly, 1926
11, Steve Sullivan, 1920
10, Jody Farmer, 1987
Most Field Goals

Most Field Goals 18, Kirk Duce, 1988 Most Conversions 41, Eby Dobson, 1986

Individual Records—Single Game

RUSHING Most Carries

36, Monty Bullerdick vs. Idaho State, 1977

Most Net Yards
227, Les Kent vs. Portland State, 1969

Most Touchdowns Rushing
4, Arnie Blancas vs. Weber State, 1970
4, Greg Iseman vs. Weber State, 1982

Longest Touchdown Run
80, Bob Smith vs. Simon Fraser, 1973
80, Mike Mickey vs. South Dakota, 1975
80, Doug Egbert vs. Weber State, 1975

Longest Run From Scrimmage
88, "Wild" Bill Kelly vs. Mt. State Charles, 1924

PASSING
Most Attempts
62, Johnny Coppedge vs. Idaho State, 1983
Most Completed
36, Brent Pease vs. Idaho State, 1986
Most Yards
460, Brent Pease vs. Weber State, 1986
Most Touchdowns
5, Brent Pease vs. Idaho State, 1986
5, Brent Pease vs. E. Washington, 1986
Highest Completion Percentage
(minimum of 10 attempts)
.923 (12×13), Grady Bennett vs. Thomas

Most Passes Had Intercepted
5, John Vaccarelli vs. University of Pacific, 1966
Longest Touchdown Pass
87, Shanon Mornhinweg vs. Weber State, 1985

TOTAL OFFENSE Most Plays

71, Johnny Coppedge vs. Idaho State, 1983

Most Yards
476, Grady Bennett vs. Montana State, 1990
PASS RECEIVING
Most Receptions
14, Mike Trevathan vs. Idaho, 1990

12, Mike Rice vs. Idaho State, 1986
Most Yards
248, Mike Trevathan vs. Idaho, 1990
Most Touchdowns
4, Mike Rice vs. Idaho State, 1986
Longest Touchdown Reception
87, Scott Moe vs. Weber State, 1985

PUNTING

Most Punts
11, Mike Rice vs. Boise State, 1986
11, Dave Harrington vs. Rice, 1973
11, Terry Thomas vs. Nevada-Las Vegas, 1978
Most Yards
501, Jody Farmer vs. Nevada-Reno, 1988

*Highest Average #55.7, Jody Farmer vs. Nevada-Reno, 1988 (9 for 501)

PUNT RETURNS

Most Returns
7, Karl Stein vs. Portland State, 1970
Most Yards
126, Karl Stein vs Portland State, 1970
Longest Touchdown
83, Ron Baines vs. U of Pacific, 1967

*1-AA National Record #Big Sky Conference record

KICKOFF RETURNS Most Returns

8, Mike Rice vs. Weber State, 1985

Most Yards
245, Mike Rice vs. Weber State, 1985

Longest Touchdown
102, Milt Popovich vs. Oregon State College, 1936
98, Kevin Morris vs. Boise State, 1989

PASS INTERCEPTIONS

Most Interceptions
4, Ed Cerkovnik vs. Portland State, 1977
Most Yards Returned
125, Kelly Johnson vs. Portland State, 1977

SCORING

Most Points
30, Greg Iseman vs. Weber State, 1982
26, "Wild" Bill Kelly vs. Whitman College, 1926
26, Del Spear vs. Idaho, 1974
26, Mike Rice vs. Idaho State, 1986
Most Touchdowns

5, Greg Iseman vs. Weber State, 1982 4, Arnie Blancas vs. Weber State, 1970

4, Jeff Hoffmann vs. Northern Arizona, 1972

4, Del Spear vs. Idaho, 1974 4, Mike Rice vs. Idaho State, Idaho, 1986

Most Field Goals

4, Kirk Duce vs. Eastern New Mexico, 1988 4, Bruce Carlson vs. Northern Colorado, 1976

Longest Field Goal 52, Eby Dobson vs. Northern Arizona, 1985

Most Conversions

9, Russell Sweet vs. Mont. School of Mines, 1924 8, Kirk Duce vs. Thomas More, 1990

Team Records—Single Season

RUSHING

Most Carries 728, 1970 Most Net Yards 3,477, 1971

More, 1990

Highest Average Per Carry 5.6, 1954 (380-2114) Highest Per Game Average 338.4, 1970 PASSING Most Attempts 469, 1990 Most Completed 278, 1990



-Team Records—Single Season (cont.)-



Highest Completion Percentage 61.0, 1982 (195-320) Highest Average Yardage 316.6, 1990 Most Passes Had Intercepted Fewest Passes Had Intercepted Most Touchdown Passes 30, 1986 **Most Yards** 3,482, 1990

TOTAL OFFENSE

Most Plays 859, 1989 **Most Yards** 4,886, 1990 Highest Per Play Average 5.9, 1969 (772-4548) **Highest Per Game Average** 454.8, 1969

FIRST DOWNS

Most Total First Downs 231, 1982 231, 1990 Most First Downs Rushing 171, 1970 Most First Downs Passing 144, 1990 Most First Downs by Penalties 23, 1979

PUNTING

Most Punts 73, 1988 **Most Yards** 3,161, 1988

Highest Average 44.7, 1985 (62-2,771)

PUNT RETURNS

Most Returns 45, 1988 Most Yards 450, 1949 Highest Average 17.9, 1954 (12-215)

KICKOFF RETURNS

Most Returns 53, 1985, 1986 **Most Yards** 1,127, 1986 Highest Average 24.6, 1974 (43-1,059)

SCORING

Most Points 372, 1990 Most Touchdowns 48, 1986 **Most Field Goals Most Conversions** 42, 1990

RUSH DEFENSE Fewest Average Carries Allowed 34.6, 1970 Lowest Per Rush Yield 2.0, 1970 (346-699) 2.0, 1989 (392-772)

Fewest Yards Allowed

PASS DEFENSE Fewest Attempts Allowed

Fewest Completions Allowed

Lowest Completion Pct. Allowed .354, 1973 (84-237) Fewest Yards Allowed 415, 1959 **Fewest Touchdowns Allowed** 4, 1963 Most Passes Intercepted 28, 1970, 1988

TOTAL DEFENSE Fewest Average Plays Allowed 55.6, 1963 Lowest Average Per Play Yield 3.3, 1970 (648-2150) **Fewest Yards** 2,150, 1970 Lowest Yield Per Game 215.0, 1970

FIRST DOWNS Fewest Allowed 98, 1949 **Fewest Rushing** 39, 1970 **Fewest Passing** 14, 1959

Fewest By Penalties 3, 1959 and 1964

RECOVERIES Most Fumble Recoveries Most Total Recoveries 45, 1977 (Interceptions and Fumbles)

Team Records—Single Game

RUSHING

Most Carries 83, vs. S. Dakota St., 1970 Most Net Yards 471, vs. Portland St., 1968 **Most Touchdowns** 16, vs. Mt. St. Charles, 1920 8, vs. Thomas More, 1990 **Highest Average Per Carry** 8.6, vs. North Dakota, 1948

PASSING

Most Attempts 62, vs. Idaho State, 1983 Most Completions 36, vs. Idaho State, 1983 Most Yards 460, vs. Weber St., 1986 Most Touchdowns 5, vs. Idaho St., 1986 5, vs. E. Washington, 1986 Highest Completion Pct. .833, vs. Thomas More, 1990 (20x24)

Most Passes Had Intercepted 6, vs. Utah St., 1948

TOTAL OFFENSE Most Plays 99, vs. S. Dakota St., 1970 **Most Yards** 649, vs. Portland St., 1968 Highest Average Per Play 9.9, vs. N. Dakota, 1948 (46-457)

FIRST DOWNS

31, vs. Weber St., 1986 Most Rushing First Downs 25, vs. Idaho, 1974 Most Passing First Downs 20, vs. Weber State, 1990 Most First Downs by Penalties 5, five times; three times in 1968

PUNTING

Most Punts 12, vs. Boise St., 1986 Most Yards 501, vs. Nevada-Reno, 1988 #Highest Average 55.7, vs. Nevada-Reno, 1988 **PUNT RETURNS**

Most Returns
7, vs. S. Dakota St., 1969
7, vs. Portland St., 1970
7, vs. Tulsa, 1972 Most Yards

224, vs. New Mexico, 1959

SCORING

Most Points 133, vs. Mt. St. Charles, 1920 62, vs. Thomas More, 1990 60, vs. Simon Fraser, 1980 59, vs. Montana St., 1986 **Most Touchdowns**

16, vs. Mt. St. Charles, 1920 8, vs. Eastern Washington, 1950

8, vs. Portland St., 1967 8, vs. Portland St., 1968

Most Conversion Kicks 16, vs. Mt. St. Charles, 1920 7, vs. Portland St., 1967-68-69 Arizona, S. Dakota St., 1969

#Big Sky record, ties 1-AA record

RUSH DEFENSE

Fewest Carries 18, vs. British Columbia, 1963
Fewest Yards
-43, vs. Weber State, 1989
Fewest Average Yards Per Play
-1.7, vs. Weber State, 1989

PASS DEFENSE Most Interceptions
#10, vs. Boise State, 1989
7, two times in 1978
Lowest Completion Percentage .179, by Montana St., 1971 (5x28) Most Yards Interceptions Returned 234, vs. N. Colorado, 1978

TOTAL DEFENSE Fewest Plays Allowed 27, vs. British Columbia, 1963 Fewest Yards Allowed 28, vs. Utah St., 1950

Lowest Average Per Play Allowed

.63, vs. Thomas More, 1990

Individual Career Football Records

RUSHING

Most Carries 433, Monty Bullerdick, 1977-78 Most Net Yards 2,228, Rocky Klever, 1977-81

PASSING

Most Attempts 1,097, Grady Bennett, 1988-90 Most Completions 641, Grady Bennett, 1988-90

Most Yards Passing 7,778, Grady Bennett, 1988-90

Most Touchdowns 55, Grady Bennett, 1988-90

Most Passes Had Intercepted 42, Grady Bennett, 1988-90

Highest Completion Pct. 58.7, Marty Mornhinweg, 1980-84

INTERCEPTIONS **Most Interceptions** #21, Karl Stein, 1969-70

PASS RECEIVING Most Receptions 151, Brian Salonen, 1980-83

Most Yards 1,969, Mike Trevathan, 1987-90 Most Touchdown Receptions 14, Mike Rice, 1985-86 #Big Sky Conference record

SCORING

Most Points 224, Kirk Duce, 1988-90 **Most Touchdowns** 31, "Wild" Bill Kelly, 1924-26 21, Del Spear, 1973-76 **Most Field Goals** 39, Kirk Duce, 1988-90 **Most Conversion Kicks** 107, Kirk Duce, 1988-90



-Grizzly Big Sky First Teamers—




Jerry Luchau	1963
Chris Pomajevich	1963
Pete Gotay	
Paul Connelly	1964
Wayne Harrington	
Terry Bergen	
Willie Jones	1965
Warren Hill	
Bob Graham	
Lon Howard	
Larry Huggins	
Bryan Magnuson	
Mick O'Neill	
Bob Beers	
Herb White	
Tuufuli Uperesa	
Tim Gallagher	
Bill Gutman	
Les Kent	1969
Jim Nordstrom	1969
Roy Robinson	1969
John Stedham	
Larry Stranahan	

Arnie Blancas	1969-70
Larry Miller	1969-70
Karl Stein	1969-70
Steve Okoniewski	1970-71
Steve Caputo	1971
Ray Stachnick	
Kit Blue	
Barry Darrow	
Mick Dennehy	1972
Leo LaRoche	
Ron Rosenberg	1972, 1974#
Steve Taylor	
Dave Harrington	
Sly Hardy	
Greg Anderson	1974-75-76
Paul Cooley	1976
Monty Bullerdick	
Steve Fisher	1978
Allen Green	
Sam Martin	1978-79
Guy Bingham	1978-79
Greg Dunn	1978-79
Jim Hard	

	30
Raul Allegre	
Kent Clausen	1979
Pat Curry	1981
Jim Rooney	1981
Mickey Sutton	1981
Tony Fudge	1982
Ben Kiefer	
Brian Salonen	
Mike Rice	
Larry Clarkson	1986-87
Tony Breland	
Scott Camper	
Pat Foster	
Mike Rankin	
Bill Venard	
Tim Hauck	
Kirk Scrafford	
J.C. Campbell	
Jody Farmer	
Jay Fagan	
Dan Edwards	
Rick Erps	
Mike McGowan	
	1990
\$Big Sky Defensive MVP, 1988-89 #Big Sky Defensive MVP, 1974	
#DIG SKY DETERISIVE MVP, 1974	

All-Americans

Player	Year
Chris Bentz	. 1921
"Wild" Bill Kelly (East-West Shrine) 192	25-1926
Tom Davis*	. 1928
Jim Morrow	. 1929




Marty Mornhinweg

Academic All-Americans

Greg Maloney (2nd team)	978
Ed Cerkovnik (1st team)	979
Greg Iseman (3rd team)19	982
Brian Salonen (2nd team)	983
Rick Sullivan (2nd team)1986 & 19	988
John Huestis (2nd team)19	988
Brad Salonen (2nd team)19	988
Mike McGowan (1st team)1988-89	-90

All-Americans	
Player Waldo Ekegren* Bob Stansberry* Henry Blastic	Year 1930 1933
Milt Popovich. Joe DeLuca* Doug Dansinger* Stan Renning	1937 1954 1955 957-58
John Lands	1962 1965
Herb White (AP*) Tuufuli Uperesa (AP, 2nd team; Kodak*) Les Kent (AP, 2nd team)	1968
Larry Miller (AP, 3rd team) Ray Brum (AP*) Ray Stein (AP and Kodak*) Larry Miller (AP, 3rd team) Ray Brum (Kodak, 1st team) Arnie Blancas (AP*)	1970
Steve Okoniewski (AP*) Steve Okoniewski (AP, 3rd team; Kodak, 2nd team) Steve Caputo (AP*) Barry Darrow (AP*)	1971
Barry Darrow (Universal Sports, 2nd team)	1972 1974
1st team)	1976 1977 1979
Tony Fudge (AP)* Marty Mornhinweg (AP)* Brian Salonen (AP, Kodak, Coaches,	1002
East-West Shrine Game, 2nd team) Marty Mornhinweg (AP*)	1983 1984 1985
team)	1986 1986 1986
Game)	1987
team)	1987 1987 1987

Player	Year
Mike Rankin (AP*)1987-	-88-89
Bill Venard (AP*)	1987
Tim Hauck (AP, 1st team,	
Football News 1st team)	1988



Rick Erps

mick Lips	
Jody Farmer (AP, 2nd team)1988-8	39
Mike Rankin (AP, 3rd team)1988-8	39
Quinton Richardson (AP*) 198	38
Kirk Scrafford (AP*)	38
J.C. Campbell (AP*)	38
Tim Hauck (AP, Kodak, Football News,198	39
Finalist for Payton Award, The	
Sports Network, 1st team, USA Today,	
Japan Bowl)	
Kirk Scrafford (AP, 1st Team,198	39
Martin Luther King Bowl)	
Jay Fagan (AP, 3rd team)198	
Rick Erps199	90
(AP, 2nd Team)	
Mike Trevathan199	
(Sports Network, Football Gazette, 1st Tear	n)
Grady Bennett199	90
(Football Gazette, 3rd Team)	
*Denotes honorable mention	



-All-Time Leaders–




Career Leaders (since 1948)

	RUSHING	(since	1948)	SCORING
1.	Rocky Klever (1977-81)2,228	yards	1.	Kirk Duce (1988-90)224 points
2.	Steve Caputo (1969-71)2,033	yards		Bruce Carlson (1974-77)196 points
3.	Monty Bullerdick (1978-79)1,813	yards	3.	Dan Worrell (1968-70)
4.	Jody Farmer (1986-89)1,719	yards	4.	Jody Farmer (1986-89)
5.	Dick Imer (1953-54)	yards	5.	Eby Dobson (1983-86)
6.	Terry Dillon (1960-62)	yards	6.	Del Spear (1973-76)
	Arnie Blancas (1969-70)		/.	Bob Turnquist (1972-73)
8.	Les Kent (1969-70)1,554	yards	8.	Rocky Klever (1977-81)
	Del Spear (1973-76)1,429			Dick Imer (1953-54)
10.	Paul Connelly (1964-65)	yards	10.	Mike Rice (1985-86)
11.	Jeff Hoffman (1970-71)	yards	11.	Dean Rominger (1980-83)99 points
12.	Bob Byrne (1949-51)	yards	13	Greg Iseman (1981-82)96 points
13.	Renard Coleman (1985-88)1,311	yards	10.	Terry Dillon (1960-62)96 points
14.	Casey Reilly (1969-71)	vards		Casey Reilly (1969-71)96 points
				Casey Remy (1909-71)b0 points
	RECEIVING			
	RECEIVING Mike Trevathan (1987-90)1,969		1.	PASSING
1.	RECEIVING Mike Trevathan (1987-90) 1,969 Brian Salonen (1980-83) 1,882	yards		PASSING Grady Bennett (1988-90)7,778 yards
1. 2.	Mike Trevathan (1987-90)1,969	yards yards	2.	PASSING Grady Bennett (1988-90)
1. 2. 3.	Mike Trevathan (1987-90)	yards yards yards	2. 3.	PASSING Grady Bennett (1988-90) 7,778 yards Marty Mornhinweg (1980-84) 6,083 yards Brent Pease (1985-86) 3,655 yards
1. 2. 3. 4. 5.	Mike Trevathan (1987-90) 1,969 Brian Salonen (1980-83) 1,882 Matt Clark (1987-90) 1,639 Bob McCauley (1981-84) 1,466 Mike Rice (1985-86) 1,434	yards yards yards yards yards	2. 3. 4.	PASSING Grady Bennett (1988-90)
1. 2. 3. 4. 5.	Mike Trevathan (1987-90) 1,969 Brian Salonen (1980-83) 1,882 Matt Clark (1987-90) 1,639 Bob McCauley (1981-84) 1,466 Mike Rice (1985-86) 1,434 Ray Bauer (1948-50) 1,250	yards yards yards yards yards yards	2. 3. 4. 5.	PASSING Grady Bennett (1988-90) 7,778 yards Marty Mornhinweg (1980-84) 6,083 yards Brent Pease (1985-86) 3,655 yards Tom Kingsford (1948-50) 2,296 yards
1. 2. 3. 4. 5. 6. 7.	Mike Trevathan (1987-90) 1,969 Brian Salonen (1980-83) 1,882 Matt Clark (1987-90) 1,639 Bob McCauley (1981-84) 1,466 Mike Rice (1985-86) 1,434 Ray Bauer (1948-50) 1,250 Vern Kelly (1978-79) 1,103	yards yards yards yards yards yards yards	2. 3. 4. 5. 6. 7.	PASSING Grady Bennett (1988-90) 7,778 yards Marty Mornhinweg (1980-84) 6,083 yards Brent Pease (1985-86) 3,655 yards Tom Kingsford (1948-50) 2,296 yards Bob Boyes (1978-79) 2,178 yards Scott Werbelow (1986-87) 2,099 yards Ray Brum (1969-70) 2,068 yards
1. 2. 3. 4. 5. 6. 7.	Mike Trevathan (1987-90) 1,969 Brian Salonen (1980-83) 1,882 Matt Clark (1987-90) 1,639 Bob McCauley (1981-84) 1,466 Mike Rice (1985-86) 1,434 Ray Bauer (1948-50) 1,250 Vern Kelly (1978-79) 1,103 Brad Salonen (1984-88) 980	yards yards yards yards yards yards yards yards yards	2. 3. 4. 5. 6. 7. 8.	PASSING Grady Bennett (1988-90) 7,778 yards Marty Mornhinweg (1980-84) 6,083 yards Brent Pease (1985-86) 3,655 yards Tom Kingsford (1948-50) 2,296 yards Bob Boyes (1978-79) 2,178 yards Scott Werbelow (1986-87) 2,099 yards Ray Brum (1969-70) 2,068 yards Tim Kerr (1976-78) 1,745 yards
1. 2. 3. 4. 5. 6. 7. 8. 9.	Mike Trevathan (1987-90) 1,969 Brian Salonen (1980-83) 1,882 Matt Clark (1987-90) 1,639 Bob McCauley (1981-84) 1,466 Mike Rice (1985-86) 1,434 Ray Bauer (1948-50) 1,250 Vern Kelly (1978-79) 1,103 Brad Salonen (1984-88) 980 Jim Hard (1978-79) 960	yards	2. 3. 4. 5. 6. 7. 8. 9.	PASSING Grady Bennett (1988-90) 7,778 yards Marty Mornhinweg (1980-84) 6,083 yards Brent Pease (1985-86) 3,655 yards Tom Kingsford (1948-50) 2,296 yards Bob Boyes (1978-79) 2,178 yards Scott Werbelow (1986-87) 2,099 yards Ray Brum (1969-70) 2,068 yards Tim Kerr (1976-78) 1,745 yards Van Troxel (1972-75) 1,447 yards
1. 2. 3. 4. 5. 6. 7. 8. 9.	Mike Trevathan (1987-90) 1,969 Brian Salonen (1980-83) 1,882 Matt Clark (1987-90) 1,639 Bob McCauley (1981-84) 1,466 Mike Rice (1985-86) 1,434 Ray Bauer (1948-50) 1,250 Vern Kelly (1978-79) 1,103 Brad Salonen (1984-88) 980 Jim Hard (1978-79) 960 Paul Cooley (1975-76) 941	yards	2. 3. 4. 5. 6. 7. 8. 9.	PASSING Grady Bennett (1988-90) 7,778 yards Marty Mornhinweg (1980-84) 6,083 yards Brent Pease (1985-86) 3,655 yards Tom Kingsford (1948-50) 2,296 yards Bob Boyes (1978-79) 2,178 yards Scott Werbelow (1986-87) 2,099 yards Ray Brum (1969-70) 2,068 yards Tim Kerr (1976-78) 1,745 yards Van Troxel (1972-75) 1,447 yards Rock Svennungsen (1971-74) 1,446 yards
1. 2. 3. 4. 5. 6. 7. 8. 9. 10.	Mike Trevathan (1987-90) 1,969 Brian Salonen (1980-83) 1,882 Matt Clark (1987-90) 1,639 Bob McCauley (1981-84) 1,466 Mike Rice (1985-86) 1,434 Ray Bauer (1948-50) 1,250 Vern Kelly (1978-79) 1,103 Brad Salonen (1984-88) 980 Jim Hard (1978-79) 960 Paul Cooley (1975-76) 941 Tony Lambert (1986-87) 915	yards	2. 3. 4. 5. 6. 7. 8. 9. 10.	PASSING Grady Bennett (1988-90) 7,778 yards Marty Mornhinweg (1980-84) 6,083 yards Brent Pease (1985-86) 3,655 yards Tom Kingsford (1948-50) 2,296 yards Bob Boyes (1978-79) 2,178 yards Scott Werbelow (1986-87) 2,099 yards Ray Brum (1969-70) 2,068 yards Tim Kerr (1976-78) 1,745 yards Van Troxel (1972-75) 1,447 yards Rock Svennungsen (1971-74) 1,446 yards Dick Heath (1952-54) 1,231 yards
1. 2. 3. 4. 5. 6. 7. 8. 9. 10. 11.	Mike Trevathan (1987-90) 1,969 Brian Salonen (1980-83) 1,882 Matt Clark (1987-90) 1,639 Bob McCauley (1981-84) 1,466 Mike Rice (1985-86) 1,434 Ray Bauer (1948-50) 1,250 Vern Kelly (1978-79) 1,103 Brad Salonen (1984-88) 980 Jim Hard (1978-79) 960 Paul Cooley (1975-76) 941 Tony Lambert (1986-87) 915 Paul Lamb (1984-87) 874	yards	2. 3. 4. 5. 6. 7. 8. 9. 10. 11.	PASSING Grady Bennett (1988-90) 7,778 yards Marty Mornhinweg (1980-84) 6,083 yards Brent Pease (1985-86) 3,655 yards Tom Kingsford (1948-50) 2,296 yards Bob Boyes (1978-79) 2,178 yards Scott Werbelow (1986-87) 2,099 yards Ray Brum (1969-70) 2,068 yards Tim Kerr (1976-78) 1,745 yards Van Troxel (1972-75) 1,447 yards Rock Svennungsen (1971-74) 1,446 yards Dick Heath (1952-54) 1,231 yards Kelly Richardson (1980-84) 1,191 yards
1. 2. 3. 4. 5. 6. 7. 8. 9. 10. 11. 12.	Mike Trevathan (1987-90) 1,969 Brian Salonen (1980-83) 1,882 Matt Clark (1987-90) 1,639 Bob McCauley (1981-84) 1,466 Mike Rice (1985-86) 1,434 Ray Bauer (1948-50) 1,250 Vern Kelly (1978-79) 1,103 Brad Salonen (1984-88) 980 Jim Hard (1978-79) 960 Paul Cooley (1975-76) 941 Tony Lambert (1986-87) 915	yards	2. 3. 4. 5. 6. 7. 8. 9. 10. 11.	PASSING Grady Bennett (1988-90) 7,778 yards Marty Mornhinweg (1980-84) 6,083 yards Brent Pease (1985-86) 3,655 yards Tom Kingsford (1948-50) 2,296 yards Bob Boyes (1978-79) 2,178 yards Scott Werbelow (1986-87) 2,099 yards Ray Brum (1969-70) 2,068 yards Tim Kerr (1976-78) 1,745 yards Van Troxel (1972-75) 1,447 yards Rock Svennungsen (1971-74) 1,446 yards Dick Heath (1952-54) 1,231 yards



Dick Heath



Casey Reilly



Brad Salonen

Single Season (since 1948)

	RUSHING			(Receiving)				(Scoring)		
		Yds.	Yr.		Yds.	Yr.			Pts.	Yr.
1.	Steve Caputo	1,253	1971	11. Tony Lambert	569	1986		Jody Farmer	60	1987
2.	Greg Iseman	1,075	1982	12. Vern Kelly	564	1978		Jody Farmer	60	1989
3.	Monty Bullerdick	1,022	1977	13. Ray Bauer	563	1950	13.	Bob McCauley	56	1984
4.	Les Kent	972	1969	14. Vern Kelly	539	1977	14.	Bruce Carlson	55	1976
5.	Terry Dillon	892	1962	15. Lorenzo Glenn	511	1989		Dean Rominger	55	1981
6.	Dick Imer	889	1954	16. Craig Whitney	499	1990		PASSING		
7.	Arnie Blancas	855	1970	17. Doug Bain	473	1969		1 ASSING	Yds.	Yr.
8.	Bryan Magnuson	818	1967	18. Brian Salonen	452	1982	1	Grady Bennett	3,091	1989
9.	Monty Bullerdick	791	1978	19. Matt Clark	441	1987		Brent Pease	3.056	1986
10.	Rocky Klever	783	1981	20. Curt McGinness	438	1984		Grady Bennett	3,005	1990
	RECEIVIN	IC		SCORING						
	RECEIVIN		Vr	SCORING	Dte	Vr	4.	Marty Mornhinweg	2,453	1984
1		Yds.	Yr.		Pts.	Yr.	4. 5.	Marty Mornhinweg Scott Werbelow	2,453 1,883	1984 1987
1.	Mike Rice	Yds. 1,046	1986	1. Kirk Duce	84	1988	4. 5. 6.	Marty Mornhinweg Scott Werbelow Grady Bennett	2,453 1,883 1,682	1984 1987 1988
2.	Mike Rice Mike Trevathan	Yds. 1,046 1,006	1986 1990	1. Kirk Duce Greg Iseman	84 84	1988 1982	4. 5. 6. 7.	Marty Mornhinweg Scott Werbelow Grady Bennett Bob Boyes	2,453 1,883 1,682 1,668	1984 1987 1988 1979
1. 2. 3.	Mike Rice Mike Trevathan Bob McCauley	Yds. 1,046 1,006 933	1986 1990 1984	Kirk Duce Greg Iseman Mike Rice	84 84 80	1988 1982 1986	4. 5. 6. 7. 8.	Marty Mornhinweg Scott Werbelow Grady Bennett Bob Boyes Marty Mornhinweg	2,453 1,883 1,682 1,668 1,569	1984 1987 1988 1979 1982
2. 3. 4.	Mike Rice Mike Trevathan Bob McCauley Brian Salonen	Yds. 1,046 1,006 933 832	1986 1990 1984 1983	Kirk Duce Greg Iseman Mike Rice Kirk Duce	84 84 80 73	1988 1982 1986 1989	4. 5. 6. 7. 8. 9.	Marty Mornhinweg Scott Werbelow Grady Bennett Bob Boyes Marty Mornhinweg Tom Kingsford	2,453 1,883 1,682 1,668 1,569 1,361	1984 1987 1988 1979 1982 1950
2. 3. 4. 5.	Mike Rice	Yds. 1,046 1,006 933 832 722	1986 1990 1984 1983 1979	Kirk Duce Greg Iseman Mike Rice Kirk Duce Eby Dobson	84 84 80 73 68	1988 1982 1986 1989 1986	4. 5. 6. 7. 8. 9.	Marty Mornhinweg Scott Werbelow Grady Bennett Bob Boyes Marty Mornhinweg Tom Kingsford Marty Mornhinweg	2,453 1,883 1,682 1,668 1,569 1,361 1,187	1984 1987 1988 1979 1982 1950 1981
2. 3. 4. 5. 6.	Mike Rice	Yds. 1,046 1,006 933 832 722 710	1986 1990 1984 1983 1979 1989	1. Kirk Duce	84 84 80 73 68 67	1988 1982 1986 1989 1986 1969	4. 5. 6. 7. 8. 9. 10.	Marty Mornhinweg	2,453 1,883 1,682 1,668 1,569 1,361 1,187 1,097	1984 1987 1988 1979 1982 1950 1981 1977
2. 3. 4. 5. 6.	Mike Rice	Yds. 1,046 1,006 933 832 722 710 614	1986 1990 1984 1983 1979 1989	1. Kirk Duce	84 84 80 73 68 67	1988 1982 1986 1989 1986 1969 1990	4. 5. 6. 7. 8. 9. 10. 11.	Marty Mornhinweg	2,453 1,883 1,682 1,668 1,569 1,361 1,187 1,097 969	1984 1987 1988 1979 1982 1950 1981 1977 1969
2. 3. 4. 5. 6.	Mike Rice	Yds. 1,046 1,006 933 832 722 710 614 607	1986 1990 1984 1983 1979 1989 1985	Kirk Duce	84 84 80 73 68 67 67	1988 1982 1986 1989 1986 1969 1990	4. 5. 6. 7. 8. 9. 10. 11. 12.	Marty Mornhinweg	2,453 1,883 1,682 1,668 1,569 1,361 1,187 1,097 969 906	1984 1987 1988 1979 1982 1950 1981 1977 1969 1983
2. 3. 4. 5. 6.	Mike Rice Mike Trevathan Bob McCauley Brian Salonen Jim Hard Mike Trevathan Paul Lamb Paul Cooley Matt Clark	Yds. 1,046 1,006 933 832 722 710 614	1986 1990 1984 1983 1979 1989	1. Kirk Duce	84 84 80 73 68 67	1988 1982 1986 1989 1986 1969 1990	4. 5. 6. 7. 8. 9. 10. 11. 12. 13.	Marty Mornhinweg	2,453 1,883 1,682 1,668 1,569 1,361 1,187 1,097 969	1984 1987 1988 1979 1982 1950 1981 1977 1969



-Grizzly Awards-



Each year seven outstanding University of Montana football players are recipients of awards.

The Terry Dillon Award, honoring the outstanding back or receiver, was established in 1964 following the accidental death of former Grizzly Terry Dillon. Dillon played defensive and offensive halfback for UM from 1960 to 1962. He started at defensive halfback for the National Football League Minnesota Vikings. The Paul Weskamp Award was established in memory of Paul Weskamp, a tackle on Ed Chinske's 1954 Grizzlies. The award honors UM's outstanding lineman

The Golden Helmet Award honors the hardest hitter on the team. It was set up on a nationwide basis by the Coca-Cola Company in 1967.

The Larry Miller Award is given in memory of the great Grizzly lineman and wrestler who competed for UM in 1969 and 1970. Miller died in an automobile accident in 1974. The award honors the teams' outstanding defensive lineman.

The Steve Carlson award is given to the teams' most valuable player in memory of the former Grizzly football player who died in 1977. Pat Norwood was a four-year starter at offensive tackle for the Grizzlies 1978-82 from Billings, who died of cancer in 1983. This award is given to the Most

Inspirational Player, who often times had to overcome an injury.

The Tony Barbour award is given in memory of a Loyal Grizzly Fan. It is presented annually to a UM player, "who best exemplifies outstanding practice habits and makes an unselfish contribution to the betterment of the Grizzly Football Team. Enthusiasm, dedication and commitment are the key factors sought in the person receiving this award."

The Outstanding Linebacker award was inaugurated in 1990, and is given by an anonymous donor.



J.C. Campbell

Dillon

1965-Paul Connelly

1966—Jim Neilsen

1968—Mike Buzzard

1970—Arnie Blancas

1971—Steve Caputo

1972—Jeff Hoffman

1974—Rock Svennungsen

1977—Monty Bullerdick

1973 - Bob Smith

1975—Del Spear

1976—Paul Fisness

1978—Rocky Klever

1979-Rocky Klever

1980—Wayne Harper

1981—Rocky Klever

1982—Greg Iseman

1983—Joey Charles

1984—Scott Murray

1985—LeRoy Foster

1986—Kraig Paulson

1988—Jody Farmer

1989-Jody Farmer

1976-Doug Betters

1977—Steve Fisher

1978—Steve Fisher

1979—Sam Martin

1980-Arnie Rigoni

1981-Pat Curry

1982 - Joe Nuu

1990-Mike Trevathan

1987—Renard Coleman

LeRoy Foster

Scott Werbelow

1969—Karl Stein

1964—Wayne Harrington

1967—Bryan Magnuson

Carlson (MVP)

1977—Ron Lebsock

1978-Tim Kerr

1979-Jim Hard

1980-Kent Clausen

1981-Rocky Klever

1982—Greg Iseman

Marty Mornhinweg

1983—Brian Salonen

1984—Marty Mornhinweg

1985-Mike Rice

1986-Mike Rice

Brent Pease 1987—Pat Foster

Bill Venard

1988-Tim Hauck

1989-Tim Hauck

1990-Grady Bennett

Mike McGowan

Golden Helmet

1967-Bob Beers 1968—Herb White

1970—Jim Nordstrom

1971—Casey Reilly

1972-Mick Dennehv 1973—Sly Hardy

1979—Greg Dunn

1980—Brian McHugh 1981-Jim Rooney **1981**—Scott Gratton

1982-Greg Amundsen 1982-Scott Gratton

1983—Bob Cordier

Weskamp

1967—Larry Huggins

1968—Tuufuli Uperesa

1969—Tuufuli Uperesa

1971—Steve Okoniewski

1970—Larry Miller

1973—Jim Leid

1975—Walt Brett

1976—Dan Sullivan

1977—Terry Falcon

1978—Guy Bingham

1979—Guy Bingham

1972-Ron Richards

1974—Larry Farnam

1984-Rick Linderholm

1985—Eric Dawald

1986—Larry Clarkson Shawn Poole

1987—Larry Clarkson

1988—Jay Fagan

1989-Kirk Scrafford

1990-Rick Erps

Barbour

1987-Nate Odden 1988-Clay Clausen

1989-Grady Bennett

1990—Kevin Morris

Galen Lawton

Miller

1983-Cliff Lewis

1984—Dave Seaman

1985—Pat Foster

1985—Pat Foster

1987—Pat Foster

Scott Camper

1969—Jim Nordstrom

1974—Ron Rosenberg

1975—Steve Dionas

1976—Greg Anderson

1977—Kelly Johnson

1978-Kent Clausen

1980-Jay Becker

Curt McElrov

1983-Brent Oakland

1984—Jake Trammell

1985—Terry Shillam

1986—Pat Hardiman

Demidric Cooks 1987-Tim Hauck

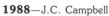
1988-Tim Hauck

1989—Tim Hauck

Mike Rankin

1990 Steve Collins

Don Graves




Rick Sullivan

-Dan Edwards

Joe Kalafat

1990--Joe Kalafat Wade Thoemmes



Tim Hauck

Norwood

1982—Brian Salonen

1983—Dave Dummett

1984—Kelly Richardson

1985—Tim Monterossi

1986-Rob Kunka

Rick Sullivan

1987—David Reeves

Jason Ray


Jason Ray

1989-Don Graves

Jay Fagan

1990-Matt Clark

Outstanding Linebacker 1990—Bryan Tripp




Kent Clausen



Current/Former Montana Pros-



Steve Sullivan1922	Evansville
Ed Illman1926	Wilson's Wildcats
"Wild" Bill Kelly1927	Brooklyn Professional
Len Noyes1937	Brooklyn Dodgers
Milton Popovich1937	Chicago Cardinals
Paul Szakash1937	Detroit Lions
Aldo Forte1938	Detroit Lions
Bill Lazetich	Cleveland Rams
John Dolan1941	Buffalo Indians
Stan Renning1959	Edmonton
John Lands1960	Indianapolis Warriors



The "B.C. Connection" from left: Mike Trevathan, Grady Bennett, Matt Clark.


Gary Schwertfeger1961	Vancouver's B.C. Lions
Bob O'Billovich1962	Ottawa Rough Riders
Terry Dillon1963	Minnesota Vikings
Mike Tilleman1964	Chicago Bears
Bryan Magnuson1967	Washington Redskins
Tuufuli Uperesa1969	Philadelphia
Dave Urie1969	Houston Oilers
Roy Robinson1972	Saskatchewan
Willie Postler1972	Vancouver's B.C. Lions
Steve Okoniewski1972	Atlanta
Barry Darrow1974	Cleveland Browns
Jim Hann1974	Portland
Ron Rosenberg1975	Cincinnati Bengals
Greg Harris1976	New York Jets

Note: Year listed is first as a professional. Team listed is team player was originally drafted, or signed with.

*Still Active at Press Time

†Free Agent

Walt Brett	1976	Atlanta Falcons
Doug Betters	1977	Miami Dolphins
Terry Falcon	1977	New England Patriots
Greg Anderson	1979	Montreal
†Tim Hook	1979	Saskatchewan
Carm Carteri	1979	Ottawa
*Guy Bingham	1980	New York Jets (10th round)
Rocky Klever	1982	New York Jets (9th round)
Rich Burtness	1982	Dallas Cowboys (12th round)
†Mike Hagen	1982	Seattle Seahawks
*†Mickey Sutton	1983	Pittsburgh Maulers
Brian Salonen	1984	Dallas Cowboys (10th round)
†Joey Charles	1984	Dallas Cowboys
†Tony Fudge	1984	Dallas Cowboys
†Rick Linderholm	1985	Denver Broncos
†Tom Rutt	1985	Denver Broncos
†Ted Ray	1986	Washington Redskins
†Scott Poole	1986	New England Patriots
*Mike Rice	1987	New York Jets (8th round)
*Brent Pease	1987	Minnesota Vikings (11th
		round)
*Larry Clarkson	1988	San Francisco 49ers (8th
		round)
Pat Foster	1988	Los Angeles Rams (9th
		round)
†Scott Camper	1988	Phoenix Cardinals
†J.C. Campbell	1989	Toronto
* † Tim Hauck	1989	New England Patriots
*†Kirk Scrafford	1989	Cincinnati Bengals
†Jay Fagan	1989	Washington Redskins
*Grady Bennett	1990	British Columbia
*Matt Clark	1990	British Columbia
*Mike Trevathan	1990	British Columbia



Guy Bingham



–1990 Season Review–



MÔNTANA 22, @OREGON STATE 15 (Parker Stadium, Corvallis, OR)

Oregon State...... 0 8 Montana......8 7 7 0-22 A-25,201 73. Mostly Sunny

TEAM-QUARTER-TIME-PLAY

UM-1st-8:17-Trevathan, 39 pass from Bennett (Pass: Duce to See), 8-0 UM

UM-2nd-0:41-See, 3 pass from Bennett (Duce kick). 14-0 UM

UM-3rd-11:28-Bennett, 5 run (Duce kick), 22-0

OSU-3rd-0:16-Pitchford 2 run (Jones run), 22-8 UM

OSU-4th-10:46-Wilson, 9 pass from Booher (J. Burke kick), 22-15 UM

	TEAM STATS	
UM		OSU
17	First Downs	20
30	Rush Attempts	48
76	Net Rush Yards	112
246	Net Pass Yards	164
62-322	Plays-Total Yards	89-276
32	Pass Attempts	41
17	Pass Completions	18
2	Had Intercepted	1
1-0	Fumbles-Lost	2-1

INDIVIDUAL LEADERS Rushing

UM-Monestime: 19-68-0. OSU: Pitchford: 13-80/1 TD.

Passing

UM-Bennett: $17 \times 32 - 2 = 246/2$ TDs. OSU-Booher: $18 \times 41-1 = 164/1$ TD. Receiving

UM-Cabunoc: 6-95-0; Trevathan: 4-68/1

OSU-Breland: 5-48-0; Wilson: 5-45/1 TD.

GAME NOTES: Senior quarterback Grady Bennett threw two first-half touchdown passes, and rushed for a TD, as the Grizzlies took a 22-0 lead, and went on to win for the first time in 15 meetings with the Beavers. It was the Grizzlies' first win over a Pac-10/Pac-8 foe since Montana defeated Washington State, 13-12, in 1947. Bennett also had a crucial 66-yard quick kick, downed at the OSU one-inch line. He was named the I-AA Offensive National Player of the Week. Shannon Cabunoc had career-highs of 6 catches for 95 yards and a TD, while seniors Mike Trevathan and Craig Whitney each had 4 grabs. The Grizzly defense held OSU to 276 total yards. Montana had 7 quarterback sacks, including two each by OLB Mike McGowan and tackle Joe Kalafat. Defensive end Gregg Smerker had UM's only interception.

Sept. 15 MÔNTANA 62, THOMAS MORE 0 (Washington-Grizzly Stadium)

Thomas More 0 0 Montana.....21 24 17 0-62 A-10.461 82, Broken Clouds

TEAM-QUARTER-TIME-PLAY

UM-1st-10:23-Monestime, 5 run (Duce kick), 7-0

UM-1st-4:15-Goulet, 2 pass from Bennett (Duce kick), 14-0 UM

UM-1st-0:55-Cabunoc, 31 pass from Bennett (Duce kick), 21-0 UM

UM-2nd-10:08-Gillie, 21 run (Duce kick), 28-0 UM UM-2nd-5:55-Duce, 25 Field Goal, 31-0 UM UM-2nd-3:24-Wilson, 50 pass from Lebo (Duce kick), 38-0 UM

UM-2nd-0:00-Gillie, 23 run (Duce kick), 45-0 UM UM-3rd-7:03-Duce, 49 Field Goal, 48-0 UM UM-3rd-5:24-Barrett, 20 run (Duce kick), 55-0 UM UM-3rd-5:06-Huse, 23 Fumble Return (Duce kick), 62-0 UM

	TEAM STATS	
UM		TM
17	First Downs	4
43	Rush Attempts	31
165	Net Rush Yards	-41
272	Net Pass Yards	76
67-437	Plays-Total Yards	56-35
24	Pass Attempts	25
20	Pass Completions	12
0	Had Intercepted	1
1-1	Fumbles-Lost	4-1

INDIVIDUAL LEADERS

RushingUM-Gillie: 11-85/2 TDs; Monestime: 9-40/1

TM-McClendon: 12-4-0.

Passing

UM-Bennett: $12 \times 13-0 = 140/2$ TDs; Lebo:

 $8 \times 11 - 0 = 132/1$ TD.

TM-Case: $12 \times 25 - 1 = 76/0$ TD.

Receiving

UM-Roberts: 4-50-0; Cabunoc: 3-45/1 TD;

Clark: 3-33-0; Turk: 3-29-0. TM-Shepherd: 5-26-0.

GAME NOTES: The Grizzlies scored on all seven of their first-half possessions to take a commanding 45-0 lead over the out-manned Rebels. The Grizzlies narrowly missed a school record, holding the Rebels to -41 rushing yards, and 35 total yards. Montana quarterbacks Bennett and sophomore Brad Lebo completed a school record 83.3% of their passes, and Bennett set a single-game percentage mark, and was taken out of the game mid-way through the second quarter. He completed 12 of 13 passes for 92.3%. Eight different players scored, and halfback Rick Gillie rushed for a career-high 83 vards and 2 TDs. Montana went into the game with a week off, having had a bye after the seasonopening win at Oregon State.

Sept. 22 **MÔNTANA 45, McNEESE STATE 22** (Washington-Grizzly Stadium)

McNeese State10 6 0 Montana..... 7 24 7 A-11,087 77, Clear

TEAM-OUARTER-TIME-PLAY

MSU-1st-12:10-Roberts, 41 Field Goal, 3-0

UM-1st-8:34-Trevathan, 19 pass from Bennett (Duce kick), 7-3 UM

MSU-1st-3:03-M. LeBlanc, 2 run (Roberts kick), 10-7 MSU

UM-2nd-13:11-Cockhill, 48 pass from Bennett (Duce kick), 14-10 UM

UM-2nd-10:56-Trevathan, 12 pass from Bennett (Duce kick), 21-10 UM

MSU-2nd-7:50-Roberts, 35 Field Goal, 21-13 UM

UM-2nd-3:14-Duce, 36 Field Goal, 24-13 UM MSU-2nd-0:45-Roberts, 39 Field Goal, 24-16 UM

UM-2nd-0:01-Trevathan, 33 pass from Bennett (Duce kick), 31-6 UM

UM-3rd-3:10-Whitney, 50 run (Duce kick), 38-16 UM

MSU-4th-12:38-LeBlanc, 1 run (pass failed), 38-22 UM

UM-4th-7:48-Barrett, 3 run (Duce kick), 45-22

	TEAM STATS	
UM		MSU
26	First Downs	15
38	Rush Attempts	32
246	Net Rush Yards	59
351	Net Pass Yards	282
82-597	Plays-Total Yards	69-341
44	Pass Attempts	37
28	Pass Completions	13
2	Had Intercepted	3
1-0	Fumbles-Lost	2-0

INDIVIDUAL LEADERS Rushing

UM-Monestine: 9-55-0; Whitney: 1-50/1

TD

MSU-Foster: 13-37-0.

Passing

UM-Bennett: $21 \times 33 - 2 = 261/4$ TDs;

Lebo: $7 \times 17 - 0 = 90 - 0$.

MSU—Watts: $13 \times 37 - 3 = 282/0$ TDs.

Receiving

UM-Trevathan: 9-144/3 TDs; Clark: 3-23-0; Cockhill: 2-61/1 TD.

MSU-Delhomme: 5-125-0; Ferdinand:

3-102-0.

GAME NOTES: The Grizzlies entered the game with their highest ranking ever-No. 3. UM's 24 second-quarter points proved to be too much to overcome. Trevathan had career-highs of 9 catches for 144 yards and 3 TDs. Thirteen different receivers caught passes for UM. Bennett passed for a careerhigh 4 TDs, all of them coming in the first half. Montana racked up 597 total yards. In the game Bennett broke Montana's career TD passing record with 39, breaking Marty Mornhinweg's mark of 38, set from 1980-84. Senior receiver Jeff Delhomme accounted for more than one-third of his teams' offense with 125 receiving yards, and also had 183return yards.

Sept. 29 E. WASHINGTON 36, MONTANA 35 (Washington-Grizzly Stadium)

E. Washington..... 0 17 0 19 - 36Montana14 A-15, 147 (Stadium Record, Old rec: 15,142 vs. Montana State, 1988) 75, Clear



-1990 Season Review-

GRIZZLIES

TEAM-QUARTER-TIME-PLAY

UM-1st-8:06-Bennett, 5 run (Duce kick), 7-0 UM

UM-1st-2:19-Trevathan, 65 pass from Bennett (Duce kick), 14-0 UM

EWU-2nd-13:58-Mitchell, 2 run (Cromer kick), 14-7 UM

EWU—2nd-6:55, Brooks, 14 pass from Tenneson (Cromer kick), 14-14 EWU-2nd-2:40-Cromer, 22 Field Goal, 17-14

EWU-2nd-2:40-Cromer, 22 Field Goal, 17-14 EWU

UM-2nd-1:49-Rice, 1 run (Duce kick), 21-17 UM

UM-3rd-7:09-Goulet, 5 pass from Bennett (Duce kick), 28-17 UM

UM-4th-11:03-Gillie, 1 run (Duce kick), 35-17 UM

EWU—4th-7:06-Owens, 10 pass from Stuart (pass failed), 35-23 UM

EWU-4th-4:02-Owens, 10 pass from Stuart (Cromer kick), 35-30 UM

EWU—4th-0:18-Owens, 23 pass from Stuart (pass failed), 36-35 EWU

	TEAM STATS	
UM		EWU
27	First Downs	23
44	Rush Attempts	35
215	Net Rush Yards	122
310	Net Pass Yards	407
87-525	Plays-Total Yards	89-529
34	Pass Attempts	54
23	Pass Completions	27
1	Had Intercepted	1
1-1	Fumbles-Lost	0-0

INDIVIDUAL LEADERS Rushing

UM-Monestime: 12-78-0; Bennett: 9-66/1 TD; Rice: 7-50/1 TD.

EWU-Mitchell: 11-63/1 TD; Wright: 13-44-0.

Passing

UM-Bennett: $23 \times 34-1/2$ TDs. EWU-Tenneson: $15 \times 30-0 = 190/1$ TD;

Stuart: $12 \times 24 - 1 = 217/3$ TDs.

Receiving

UM-Trevathan: 7-114/1 TD; Cockhill: 6-50-0; Cabunoc: 4-41-0.

EWU-Owens: 12-177/3 TDs; Brooks:

6-97/1 TD.

GAME NOTES: The Eagles scored three touchdowns in the final quarter to spoil the Grizzlies' Homecoming, as a record crowd watched. All three of the Eagles' TDs were Scott Stuart to Tom Owens combinations, the game-winner coming with 18 seconds remaining. On its final scoring drive EWU got the ball with 51 seconds to go in the game, and had to go 80 yards to score. Montana entered its Big Sky Conference opener ranked (a school record) second in the nation, and was 3-0. Brooks had 12 catches for 177 yards and the 3 TDs. The teams combined for 1,054 total yards. Grizzly corerback Don Graves had 10 tackles and forced two fumbles. Eagle linebacker Brendan Rogers had 18 tackles and 3 sacks.

Oct. 6
@BOISE STATE 41, MONTANA 3
(Bronco Stadium, Boise, ID)

TEAM-QUARTER-TIME-PLAY

BSU-1st-9:48-Black, 23 Field Goal, 3-0 BSU BSU-1st-7:22-Black, 45 Field Goal, 6-0 BSU BSU-1st-3:01-Hull, 6 run (pass failed), 12-0 BSU

UM-1st-0:48-Duce, 27 Field Goal, 12-3 BSU BSU-2nd-11:41-Tingstad, 1 run (Black kick), 19-3 BSU

 $BSU-2nd\text{-}10\text{:}07\text{-}Thomas,\ 10\ run\ (White\ run),} \\ 27\text{-}3\ BSU$

BSU-2nd-4:38-Hull, 1 run (Black kick) 34-3 BSU

BSU-3rd-9:50-Heffner, 22 pass from Virden (Black kick), 41-3 BSU

	TEAM STATS	
UM		BSU
12	First Downs	21
21	Rush Attempts	53
-9	Net Rush Yards	160
196	Net Pass Yards	246
74-187	Plays-Total Yards	86-406
53	Pass Attempts	33
21	Pass Completions	19
3	Had Intercepted	2
3-3	Fumbles-Lost	4-2

INDIVIDUAL LEADERS
Rushing

UM-DeBourg: 2-14-0; Whitney: 1-11-0. BSU-Hull: 12-67/2 TDs; Thomas:

16-63/1 TD.

Passing UM-Bennett: 12 × 29-3 = 93; Lebo:

 $9 \times 24 - 0 = 103$.

BSU-Virden: $15 \times 24 - 1 = 176/1$ TD; Halliday: $3 \times 8 - 1 = 36$; White: $1 \times 1 - 0 = 34$.

Receiving

UM-Turk: 4-36-0; Cabunoc: 4-23-0; three

with 3 catches.

BSU-Thomas: 4-46-0; Heffner: 3-73/1

TD.

GAME NOTES: The Grizzlies buried themselves in a first half in which they had six turnovers (3 interceptions and 3 fumbles), and that added up to a 34-3 Bronco lead at intermission. Montana seemed to still be recovering from the previous week's last-second loss to Eastern Washington, and with the loss to BSU, fell to 0-2 in conference play. Montana entered the game ranked 8th in I-AA, and would drop out of the rankings after this loss. The Griz were held to 187 total yards and had -9 rushing, while BSU had 406 total yards. Bennett threw all of UM's 3 interceptions, while he and (QB Brad) Lebo were sacked 6 times. Safety Sean Dorris was Montana's bright spot, with a game-high 12 tackles, 9 of which were unassisted, and he also had an interception.

Oct. 13 MONTANA 39, @WEBER STATE 37 (Wildcat Stadium, Ogden, UT)

TEAM-QUARTER-TIME-PLAY

WSU-1st-10:43-Jackson, 4 run (run failed), 6-0 WSU

WSU-1st-4:01-Jackson, 1 run (Pass: Martin to Shaw), 14-0 WSU

WSU-2nd-10:54-Hall, 73 pass from Martin (Chuhaniuk kick), 21-0 WSU

UM-2nd-9:03-Whitney, 56 pass from Bennett (Duce kick), 21-7 WSU UM-2nd-5:53-Goulet, 5 pass from Bennett

(Pass: Duce to DeBourg), 21-15 WSU WSU-3rd-9:14-Justice, 4 pass from Martin (Pass Failed), 27-15 WSU

UM-3rd-5:34-Bennett, 1 run (Duce kick), 27-22

UM-4th-12:58-Cockhill, 25 pass from Bennett (Pass: Bennett to Cockhill), 30-27 UM WSU-4th-9:00-Chuhaniuk, 22 Field Goal,

30-30 UM-4th-7:55-Cabunoc, 59 pass from Bennett (Duce kick), 37-30 UM

UM-4th-7:44-Safety, WSC fumble in end zone, 39-30 UM

WSU—4th-3:35-Shaw, 8 pass from Martin (Chuhaniuk kick), 39-37 UM

	TEAM STATS	
UM		WSU
26	First Downs	22
34	Rush Attempts	35
81	Net Rush Yards	47
435	Net Pass Yards	504
86-516	Plays-Total Yards	80-551
52	Pass Attempts	45
32	Pass Completions	30
2	Had Intercepted	1
2-1	Fumbles-Lost	1-0

INDIVIDUAL LEADERS Rushing

UM-Monestime: 18-80-0. WSU-Jackson: 21-61/2 TDs.

Passing

UM-Bennett: $32 \times 52 - 2 = 435/4$ TDs. WSU-Martin: $30 \times 45 - 1 = 504/3$ TDs.

Receiving

UM-Trevathan: 10-107-0; Whitney: 8-113/1 TD; Cockhill: 4-100/1 TD. WSU-Justice: 12-133/1 TD; Shaw: 6-122/1 TD; Hall: 6-142/1 TD; Maxwell: 4.98.0

GAME NOTES: The Grizzlies overcame an early, 21-0 deficit to hold off QB Jamie Martin and the Wildcats' passing attack. Montana did not take the lead until the fourth quarter, and it took a blocked field goal by Wade Thoemmes to preserve the Grizzly win. Bennett became Montana's all-time passing yardage leader in the game, and threw for a career-high 435 yards, and tied a career-high with 4 TD passes. He also had his team's only rushing TD. Martin passed for a career-high 504 yards for the 18th ranked Wildcats. UM had three players with 100 receiving yards or more, as did WSU. Cat linebacker Troy Juergens had a game-high 19 tackles and a sack. The teams combined for 1,067 total yards.



-1990 Season Review-



MONTANA 48, N. ARIZONA 14 (Washington-Grizzly Stadium)

N. Arizona..... 0 Montana.....14 14 10 10-48 A-10,064 40, Cloudy

TEAM-QUARTER-TIME-PLAY

UM-1st-12:17-Cockhill, 3 run (Duce kick), 7-0

UM-1st-3:41-Monestime, 1 run (Duce kick), 14-0 UM

UM-2nd-14:13-Goulet, 5 pass from Bennett (Duce kick), 21-0 UM

NAU-2nd-10:13-H. Johnson, 3 pass from Bonds (Black kick), 21-7 UM

UM-2nd-1:04-Gillie, 1 run (Duce kick), 28-7

UM-3rd-12:34-Duce, 44 Field Goal, 31-7 UM UM-3rd-7:35-Gillie, 5 run (Duce kick), 38-7 UM

UM-4th-14:19-Duce, 27 Field Goal, 41-7 UM NAU-4th-11:58-Shedrick, 8 pass from Bonds (Black kick), 41-14 UM

UM-4th-10:14-Cockhill, 19 pass from Lebo (Duce kick), 48-14 UM

	TEAM STATS	
UM		NAU
16	First Downs	20
37	Rush Attempts	34
113	Net Rush Yards	112
293	Net Pass Yards	192
84-406	Plays-Total Yards	88-304
47	Pass Attempts	54
31	Pass Completions	16
0	Had Intercepted	5
3-1	Fumbles-Lost	2-2

INDIVIDUAL LEADERS Rushing

UM-Barrett: 5-55-0; Gillie: 9-24/2 TDs.

NAU-Robinson: 13-56-0.

Passing

UM-Bennett: $26 \times 35-0 = 236/1$ TD; Lebo:

 $5 \times 12 - 0 = 57/1$ TD.

NAU-Bonds: $14 \times 43-4 = 164/2$ TDs;

Scott: $1 \times 10 - 1 = 33$.

Receiving

UM-Trevathan: 9-106-0; Whitney: 7-52-0;

Cabunoc: 5-42-0.

NAU-Johnson: 7-101/1 TD; Shedrick:

4-42/1 TD.

GAME NOTES: The Grizzlies capitalized on 7 Lumberjack turnovers and cruised to 38-7 lead going into the fourth quarter. UM scored on three of its first five possessions, with two of the scores set up by NAU fumbles. Montana entered the game ranked 17th. Kicker Kirk Duce became Montana's all-time scorer (205 points), breaking Bruce Carlson's mark of 196 points, set from 1974-77. Duce also broke the school field goal record with 36, breaking Carlson's standard of 35. UM held NAU to 304 total yards, and had no interceptions, compared to the Jacks' five. Bennett completed 74% (26 × 35) of his passes, while 10 different UM players had receptions. Trevathan had 9 grabs for 106 yards—his fourth 100-yard receiving game of the season so far. The win improved Montana's record to 5-2 overall, and evened its Big Sky mark to 2-2.

Oct. 27 MONTANA 35, MONTANA STATE 18 (Washington-Grizzly Stadium)

Montana St..... 3 0 - 187 - 35Montana15 7 A-15,345 54, Clear

TEAM-QUARTER-TIME-PLAY

UM-1st-12:19-Cabunoc, 35 pass from Bennett (Whitney run), 8-0 UM

UM-1st-7:17-Monestime, 33 run (Duce kick),

MSU-1st-1:49-Klinger, 43 Field Goal, 15-3 UM MSU-2nd-7:58-Ryan, 1 run (Klinger kick), 15-10 UM

UM-2nd-5:20-Duce, 29 Field Goal, 18-10 UM MSU-2nd-0:19-Krumwiede, 5 pass from

Tetrault (Pass: Tetrault to Krumwiede), 18-18 UM-2nd-0:00-Duce, 40 Field Goal, 21-18 UM UM-3rd-7:28-Trevathan, 20 pass from Bennett (Duce kick), 28-18 UM

UM-4th-9:34-Morris, 44 interception return (Duce kick), 35-18 UM

	TEAM STATS	
UM		MSU
28	First Downs	16
35	Rush Attempts	32
179	Net Rush Yards	59
398	Net Pass Yards	229
71-577	Plays-Total Yards	70-288
36	Pass Attempts	38
27	Pass Completions	20
1	Had Intercepted	2
5-2	Fumbles-Lost	1-0

INDIVIDUAL LEADERS Rushing

UM-Bennett: 11-78-0; Rice: 13-67-0;

Monestime: 10-60/1 TD. MSU-Tetrault: 11-20-0.

Passing

UM-Bennett: $27 \times 36 - 1 = 398/2$ TDs. MSU-Volek: $8 \times 16-0 = 61-0$ TDs; Tetrault: $12 \times 21 - 2 = 168/2$ TDs.

Receiving

UM-Cabunoc: 7-99/1 TD; Trevathan: 7-98/1 TD; Clark: 6-96-0; Whitney:

4-78-0.

MSU-Tesch: 6-100-0; Krumwiede: 6-60/1

TD.

GAME NOTES: Montana set a Washington-Grizzly Stadium attendance record for the second time in 1990, and the Grizzlies registered their fifth straight win over the intrastate rival Bobcats. There were 15,345 fans to watch the 90th Griz-Cat meeting, breaking the old mark of 15,147 set at the E. Washington game played a month earlier. Montana scored on its first two possessions to take a 15-0 lead, however, MSU tied the game 18-all in the second quarter. Two Bennett to Clark passes covered 40 yards, to set up a 40-yard field goal by Duce at half, giving UM the lead for good. The Griz held the Cats scoreless in the final half, outscoring them 14-0, winning their third straight game. Bennett had a great all-around game, setting a school record with 476 total yards (passing for 398), breaking Brent Pease's mark of 469 yards against Weber State in 1986. Cabunoc, Trevathan and Clark had 99, 98 and 96 yards receiving. Senior CB Kevin Morris put the game out of reach with a 44-yard

interception for a TD. The next week UM traveled to play 3rd-ranked Nevada, while the Griz were rated 14th for the second straight week.

Nov. 3 @NEVADA 34, MONTANA 27 (Mackay Stadium, Reno, NV)

Montana..... 0 10 0 17-27 Nevada...... 3 21 10 0 - 34A-19.530 50, Clear

TEAM-QUARTER-TIME-PLAY

NV-1st-9:48-McKelvie, 35 Field Goal, 3-0 NV NV-2nd-14:55-Whalen, 5 run (McKelvie kick), 10-0 NV

NV-2nd-10:27-Whalen, 2 run (McKelvie kick), 17-0 NV

UM-2nd-Bennett, 40 run (Duce kick), 17-7 NV NV-2nd-2:14-Ortega, 5 pass from Gatlin (McKelvie kick), 24-7 NV

UM-2nd-0:03-Duce, 43 Field Goal, 24-10 NV NV-3rd-4:45-Smith, 1 run (McKelvie kick), 31-10 NV

NV-3rd-1:04-McKelvie, 35 Field Goal, 34-10 NV

UM-4th-11:28-Cockhill, 2 pass from Bennett (Bennett run), 34-18 NV

UM-4th-11:28-Safety, Taylor Downed Ball in end zone, 34-20 NV

UM-4th-6:21-Cabunoc, 18 pass from Bennett (Duce kick), 34-27 NV

	TEAM STATS	
UM		NV
16	First Downs	23
18	Rush Attempts	51
61	Net Rush Yards	157
269	Net Pass Yards	293
76-330	Plays-Total Yards	92-450
58	Pass Attempts	41
28	Pass Completions	21
1	Had Intercepted	1
0-0	Fumbles-Lost	1-1

INDIVIDUAL LEADERS Rushing

UM-Bennett: 9-38/1 TD; Rice: 4-26-0.

NV-Whalen: 23-91/2 TDs.

Passing

UM-Bennett: $28 \times 58-1 = 269/2$ TDs. NV-Gatlin: $20 \times 50-1 = 260/1$ TD; Ortega: $1 \times 1 - 0 = 33$.

Receiving

MT-Cabunoc: 9-86/1 TD; Trevathan:

5-74-0; Whitney: 4-44-0.

NV-Ortega: 9-125/1 TD; Taylor: 5-73-0;

King: 4-41-0.

GAME NOTES: A record crowd (19,530) saw Nevada jump to a 17-0 lead, and lead 34-10 late in the third period. Montana battled back as UNR completed 2 of 10 passes for 38 yards in the second half, and had just 104 total yards. In the closing minutes Montana advanced the ball to the Nevada 40-yard line, but the drive stalled there. On one pass in that final series, Bennett just missed connecting with Cabunoc in the end zone, as defensive back Forey Duckett tipped the ball at the last second. Cabunoc had 254 all-purpose yards, with 166 on returns and 86 receiving. Pack receiver Ross Ortega had 9 catches for 125 yards and a score,



-1990 Season Review-



while Treamelle Taylor added 187 all-purpose yards and workhorse Ray Whalen had 2 TDs and 91 yards on 23 carries.

Nov. 10 IDAHO 35, MONTANA 14 (Washington-Grizzly Stadium)

TEAM-QUARTER-TIME-PLAY

UM-1st-0:47-Trevathan, 23 pass from Bennett (Duce kick), 7-0 UM

UI-2nd-7:15-Dahlquist, 6 pass from Nolan (Dovle kick). 7-7

UI-2nd-0:45-Sims 30 run, after lateral from Robinson after int. (Doyle kick), 14-7 UI

UI-3rd-3:23-Dunn, 45 pass from Nolan (Doyle kick), 21-7 UI

UI-4th-14:44-Dahlquist, 15 pass from Nolan (Doyle kick), 28-7 UI

UM-4th-9:30-Cabunoc, 12 pass from Bennett (Duce kick), 28-14 UI

UI-4th-4:21-Pearce, 2 run (Doyle kick), 35-14

	TEAM STATS	
UM		UI
23	First Downs	18
37	Rush Attempts	30
15	Net Rush Yards	119
440	Net Pass Yards	170
88-455	Plays-Total Yards	65-289
58	Pass Attempts	28
37	Pass Completions	15
3	Had Intercepted	0
4-2	Fumbles-Lost	1-0

INDIVIDUAL LEADERS Rushing

UM-Rice: 7-21-0; DeBourg; 2-18-0.

UI-Pearce: 31-112/1 TD.

Passing

UM-Bennett: $32 \times 49 - 3 = 359/2$ TDs;

Lebo: $5 \times 9 - 0 = 81$.

UI-Nolan: $15 \times 28 - 0 = 170/3$ TDs.

Receiving

UM-Trevathan: 14-248/1 TD; Clark: 7-45-0; Cabunoc: 5-41/1 TD; Whitney:

4-45-0.

UI-Dunn: 4-65/1 TD; Pearce: 4-54-0;

Dahlquist: 3-27/2 TDs.

GAME NOTES: The Grizzlies out-gained their nemesis 455 to 289 total yards, and had 440 yards passing, but Bennett threw 3 interceptions and UM lost two fumbles, while the Vandals had no turnovers. Montana entered the game 19th, and would fall out of the NCAA Division 1-AA top 20 for the second time in 1990. Trevathan became Montana's all-time career receiving yardage leader. He set single-game school records with 14 catches for 248 yards—also the best totals in Division 1-AA.

His 14 receptions gave him 68 for his career, tying Brian Salonen for the UM career record. A big momentum change in the game came with 58 seconds to go in the half. With the Grizzlies on the Vandal 15, a Bennett pass was picked off by end Jeff Robinson, who ran to the UM 30 and pitched to fellow lineman Billy Sims, who scored. UI then scored two unanswered TDs, taking a 28-7 lead into the 4th quarter. Idaho halfback Devon Pearce rushed for 112 yards and a TD, while UM had 15 net rushing yards. The Vandals had 8 sacks, 3 by Robinson.

Nov. 17 MONTANA 42 @IDAHO STATE 23 (Holt Arena, Pocatello, ID)

Montana14	14	0	14-42
Idaho State10	7	0	6-23
A-5,216			
Indoors			

TEAM-QUARTER-TIME-PLAY

ISU-1st-12:12-Goodman, 33 Field Goal, 3-0 ISU

ISU-1st-11:25-Echohawk, 26 Interception Return (Goodman kick), 10-0 ISU

UM-1st-4:59-Monestime, 1 run (Duce kick), 10-7 UM

UM-1st-0:59-Clark, 39 pass from Bennett (Duce kick), 14-10 UM

UM-2nd-12:52-Rice, 3 run (Duce kick), 21-10 UM

ISU-2nd-10:55-Jones, 7 pass from Whitmer (Goodman kick), 21-17 UM

UM-2nd-7:34-Rice, 3 run (Duce kick), 29-17 UM

UM-4th-12:39-Cockhill, 49 pass from Bennett (Duce kick), 35-17 UM

ISU-4th-7:18-Vera, 1 run (pass failed), 35-23 IJM

UM-4th-3:37-Cockhill, 21 pass from Bennett (Duce kick), 42-23 UM

TEAM STATS				
UM		ISU		
22	First Downs	28		
40	Rush Attempts	35		
236	Net Rush Yards	41		
272	Net Pass Yards	371		
71-508	Plays-Total Yards	91-412		
31	Pass Attempts	56		
14	Pass Completions	35		
1	Had Intercepted	2		
3-3	Fumbles-Lost	3-2		

INDIVIDUAL LEADERS Rushing

UM-Rice: 19-112/2 TDs; Monestime:

10-52/1 TD.

ISU-Vera: 16-40/1 TD.

Passing

UM-Bennett: $13 \times 30 - 1 = 258/3$ TDs;

Lebo: $1 \times 1 - 0 = 14$.

ISU-Whitmer: $21 \times 36-2 = 209/1$ TD;

Cavanaugh: $14 \times 20 - 0 = 162$. **Receiving**

UM-Clark: 4-102/1 TD; Cockhill: 3-109/2

TDs.

ISU: Jones: 10-121/1 TD; Allen: 8-92-0.

GAME NOTES: Once again Montana bounced back from a deficit, outscoring ISU 21-0, after the Bengals had taken an early 10-0 lead. Sophomore Tony Rice rushed for a career-high 112 yards on 19 carries, and scored twice. Bennett passed for 3 TDs, two of which went to freshman Bill Cockhill. The Grizzlies ended their season on a winning note, going 7-4, which gave Don Read his fifth winning season in-a-row, in as many seasons as the head coach at UM. Seventeen seniors were playing in their last game, as Montana received no at-large 1-AA playoff berth, and received no votes for the NCAA's top 20. Graduated among those seniors were Bennett and Trevathan, Montana's all-time passer and receiver, as well as Matt Clark, UM's No. 3 career receiver. The 1990 Montana Grizzlies broke or tied 23 individual and team records, and established 9 new individual career marks by Bennett, Trevathan and Duce.



The Grizzly defense has been among the national leaders in rush defense the past two seasons. Last year UM was fourth, allowing 86.1 yards a game. In 1989 the Grizzlies led the nation, giving up 70.2 rushing yards a game.



-Grizzly Football Hall of Fame-



(Inaugural.	Industed	1009
umauourai.	manciea	17021

(11)	(Inaugurai, Inducted 1982)					
Name Pos. Years Played Hometown						
Ray Bauer	E	1947-48-49	Great Falls, MT			
Bob Beers	LB	1967-68	Beaverton, OR			
Chris Bentz	OT	1914-15-16-17	Aberdeen, SD			
Harry Dahlberg	LT	1916-17-19-20	Butte, MT			
Tom Davis	FB	1926-27-28	Butte,MT			
Terry Dillon	DB	1960-61-62	Hopkins, MN			
Paul Dornblaser	LT	1910-11-12-13	Chicago, IL			
Ted "Chief" Illman	FB	1923-24-25	Missoula, MT			
Bill Kelly	QB	1924-25-26	Missoula, MT			
Larry Miller	DT .	1969-70	Martinez, CA			
Bob O'Billovich	QB	1959-60-61	Butte, MT			
Steve Okoniewski	OT	1970-71	Silverdale, WA			
Milt Popovich	HB	1935-36-37	Butte, MT			
Stan Renning	MLB	1956-57-58	Great Falls, MT			
Naseby Rhinehart	Е	1933-34-35	Milwaukee, WI			
Roy Robinson	HB	1967-68-69	Glasgow, MT			
Bob Stansberry	HB	1932-33	Norfolk, NE			
Russ Sweet	HB	1924-25	Miles City, MT			
Tuufuli Uperesa	OT	1968-69	Ajea, HI			
Earl "Click" Clark	Е	1914-15-16	Everett, WA			
Leonard "Belgian" Daems	G	1914-15	Harlowton, MT			
Barry Darrow	G	1970-71-72	Dillon, MT			
Waldo Ekegren	HB	1928-29-30	Butte, MT			
Aldo Forte	T	1936-37-38	Chicago, IL			
Dick Imer	HB	1953-54	Highland, IN			
Tom Kingsford	QB	1948-49-50	Missoula, MT			
Bill Lazetich	HB	1936-37-38	Anaconda, MT			
Eso Naranche	НВ	1939-40-41	Butte, MT			

Name	Pos.	Years Played	Hometown
Al "Ribs" Robertson	QB	1914-15	Minnesota
Ron Rosenberg	LB	1971-72-73-74	Whitefish, MT
Karl Stein	DB	1969-70	San Anselma, CA
Steve Sullivan	HB	1919-20-21	Butte, MT
Paul Szakash	FB	1935-36-37	Chicago, IL

(Inducted 1983)

Name	Pos.	Years Played	Hometown
Greg Anderson	DB/KOR	1974-75-76	Chicago, IL
Arnie Blancas	HB	1969-70	Sumner, WA
Steve Caputo	HB	1969-70-71	Seattle, WA
Ed Chinske	QB	1926-27-28	Michigan City, IN

(Inducted 1984)


Name	Pos.	Years Played	Hometown
Bob "Lefty" Byrne	HB	1949-50-51	Billings, MT
Jim Morrow	QB	1927-28-29	Moore, MT

(Inducted 1985)

Name	Pos.	Years Played	Hometown
Henry Blastic	RB	1933-34-35	Chicago, IL
Joe DeLuca	OG	1952-53-54	Weed, CA
Jim Nordstrom	DE	1969-70	Auburn, WA

(Inducted 1986)

Name	Pos.	Years Played	Hometown
Ken Campbell	OC/LB	1949-50	Great Falls
Doug Dasinger	OG	1953-54-55	Wolf Point





MEWCDADEDC

Voice of the Grizzlies

Grizzly" Bill Schwanke returns as the voice of the Grizzlies for his 19th year as the play-by-play announcer for University of Montana sports. It will be KYLT Radio's 21st year of broadcasting Grizzly athletics and serving as UM's official station. He was recently named the interim Director of Corporate Marketing and Media Relations. Some of his responsibilities include securing corporate sponsors, TV and radio marketing, and tournament director of the Holiday Classic basketball tournament. He had been the assistant director of the Grizzly Athletic Association the past three years. He is a former sports editor of The Missoulian newspaper and a former sports information director at UM. He is a 1967 graduate of UM. He has been the Montana Sportscaster of the Year six times. Formerly Grizzly assistant football coach Joe Yeager is in his fifth season as color commentator for Montana football. He coached at UM from 1982-84.

Grizzly Football Network

The 1991 Grizzly Football Network features 14 cities, including the originating station, KYLT-AM Radio of Missoula. The network: Billings—KBLG-AM; Butte—KXTL-AM; Glasgow—KLTZ-AM; Glendive—KXGN-AM; Great Falls—KMON-AM; Hamilton-KBMG-FM; Havre—KJOB-AM; Helena—KBLL-FM; Kalispell—KOFI-AM; Libby—KLCB-AM: Livingston—KPRK-AM; Miles City—KMTA-AM; Shelby—KSEN-FM.

University of Montana Media Outlets (All Area Codes 406)

NEWSPAPERS	(IIII III Cu C	oues 100)	
Name	Contact	Address	Phone
Missoulian	Vince Devlin	500 S. Higgins Ave	523-5240
0 . 5 !! 5 !!	Kim Briggeman	Missoula, MT 59807	1
Great Falls Tribune	George Geise	205 S. River Dr., Great Falls, MT 59403	761-6666
Billings Gazette	Warren Rogers	401 North Broadway, Billings, MT 59107	657-1200
Montana Standard	Hud Willse	25 West Granite, Butte, MT 59701	782-8301
Daily Interlake	Gene Speelman	727 East Idaho, Kalispell, MT 59901	755-7000
Independent Record	Roy Pace	317 Cruse St., Helena, MT 59604	442-7190
Ravalli Republic	Drake Kiewit	232 Main, Hamilton, MT 59840	363-3300
Montana Kaimin	Sports Editor	University of Montana, Missoula, MT 59812	243-6541
TELEVISION STATIC			
KECI-TV	Larry Frost	P.O. Box 5268, Missoula, MT 59806	721-2063
KPAX-TV	Dave Tester	P.O. Box 4827, Missoula, MT 59806	543-7106
KCFW-TV	Eric Goodman	401 E. 1st Ave., Kalispell, MT 59901	257-1643
KFBB-TV	Lou Antoine	P.O. Box 1139, Great Falls, MT 59403	453-4377
KRTV-TV	Steve Palmisano	P.O. Box 2989, Great Falls, MT 59403	453-2433
KULR-TV	Chris Byers	2045 Overland, Billings, MT 59102	656-8558
KXLF-TV	Joe Wren	1003 S. Montana, Butte, MT 59701	782-0444
KTGF-TV	Ron Bruschi	118 6th St. South, Great Falls, MT 59405	761-8816
KTVH-TV	Kevin Devine	2433 N. Montana, Helena, MT 59604	443-5050
KTVM-TV	Brent Kline	P.O. Box 3118, Butte, MT 59701	494-7603
KTVQ-TV	Gordon Treadway	P.O. Box 2557, Billings, MT 59103	252-5611
RADIO STATIONS			
KYLT-AM	Allen Kessler	Fairway Center, Missoula, MT 59801	728-5000
KGVO-AM	Mick Holien	P.O. Box 5023, Missoula, MT 59806	721-1290
KLCY-AM/KYSS-FM	Rod Harsell	400 Ryman, Missoula, MT 59802	728-9300
KGRZ-AM	Sports Director	P.O. Box 4106, Missoula, MT 59806	728-1450
KUFM-FM	Sports Director	University of Montana, Missoula, MT 59812	243-4931
KDXT-FM	Sports Director	P.O. Box 4106, Missoula, MT 59806	728-9399
KMSO	Bob Borino	725 Strand, Missoula, MT 59801	542-1025
WIRE SERVICES			
AP	Warren Wintrode	1300 Cedar St., Helena, MT 59601	442-7440



Dave Guffey

Sports Information Director

Dave is in his 14th season as sports information director. His responsibilities include publications, press releases and promotions, game and cumulative statistics and research. He has won 17 district and national awards for his football and basketball media guides and programs. His 1989 UM football yearbook cover was selected the best in the nation. He served as media coordinator for the Montana Special Olympics in 1979 and 1980, and the United States Association for Blind Athletes 7th Annual National Championships in 1983. He is a member of the College Sports Information Directors of America (CoSIDA). He is a 1975 graduate of Fresno State and received a B.A. in Journalism. Dave and his wife, Mea Andrews, have a nine-year-old son, Patrick, and a six-year-old son, Matthew.

