University of Montana

ScholarWorks at University of Montana

UM Graduate Student Research Conference (GradCon)

2020 LGBTQ+ Specific Substance Use Services Survey: A Study on the Availability and Perceived Helpfulness of Treatment Programs

Chonghui (Gabriella) Ji cj140300@umconnect.umt.edu

Follow this and additional works at: https://scholarworks.umt.edu/gsrc Let us know how access to this document benefits you.

Ji, Chonghui (Gabriella), "2020 LGBTQ+ Specific Substance Use Services Survey: A Study on the Availability and Perceived Helpfulness of Treatment Programs" (2021). UM Graduate Student Research Conference (GradCon). 28.

https://scholarworks.umt.edu/gsrc/2021/sshum_oral/28

This Oral Presentation is brought to you for free and open access by ScholarWorks at University of Montana. It has been accepted for inclusion in UM Graduate Student Research Conference (GradCon) by an authorized administrator of ScholarWorks at University of Montana. For more information, please contact scholarworks@mso.umt.edu.



The State of LGBTQ+ Specific Substance Use Services in 2020

Gabriella (Chonghui) Ji Advisor: Bryan Cochran, Ph.D

Department of Psychology





Mental Illness

Huge Health Disparity

Serious Mental Illness

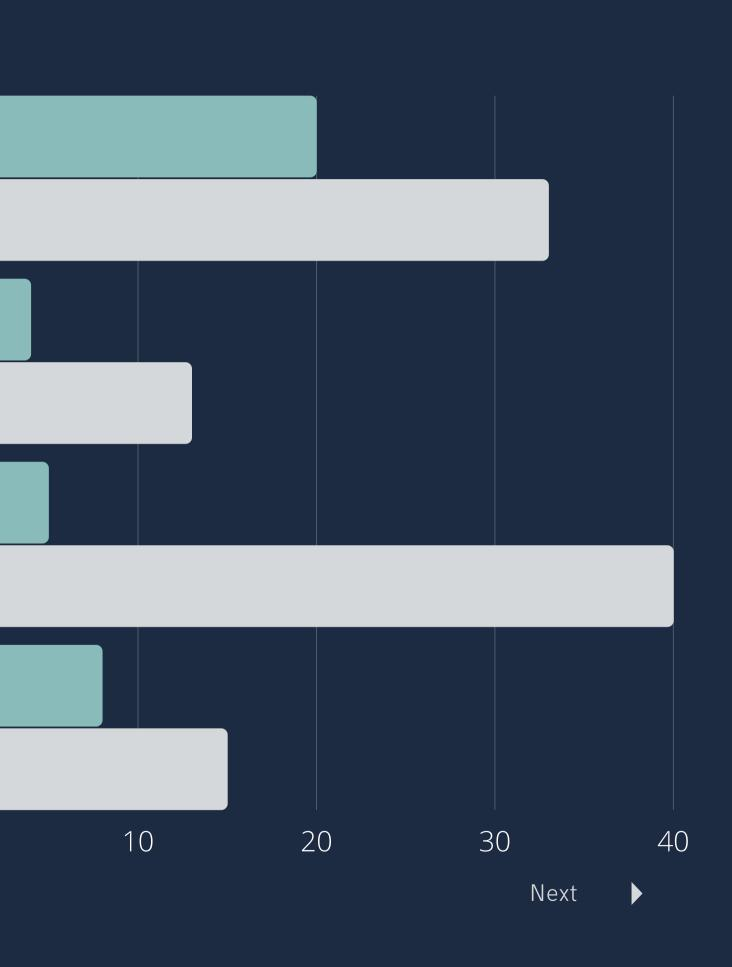
Suicide Attempt

Contrast between GSM and non-GSM population

SUD

0

Back





| 31 | Offered specific groups for gay/lesbians/both |
|----|--|
| 13 | Exclusively served members of the LGBT community. |
| 12 | Had a counselor trained specifically in LGBT issues |
| 7 | Had both groups for gay or lesbian individuals and individual counseling with specifically trained staff |
| | |



2007 Study Results

Cochran, Peavy, Robohm, 2007

Out of 854 agencies, 7.3% (N=62) had specific service for LGBTQ+ community





What has changed in the last 15 years regarding specialized treatment for the GSM community?

A comparison between 2007 and 2020 data

04/10





Identify

2,353 Substance Treatment Agencies were identified via SAMHSA treatment locator tool in March, 2020

Train

A team of 7 RAs was trained to collect data using scripted phone interview

Call

RAs contacted all 2,353 agencies as treatment seeking clients from June, 2020 to January, 2021.

01

02

03

STUDY DESIGN

Rate

After each call, RAs conducted objective and subjective evaluations of their initial-contact experience with the agency

04





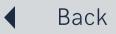


2020 Study Results



How Many GSM Services Reported to SAMSHA?

911 (11.8%) in 2007 vs. 2,353 (16.7%) in 2020



06/10



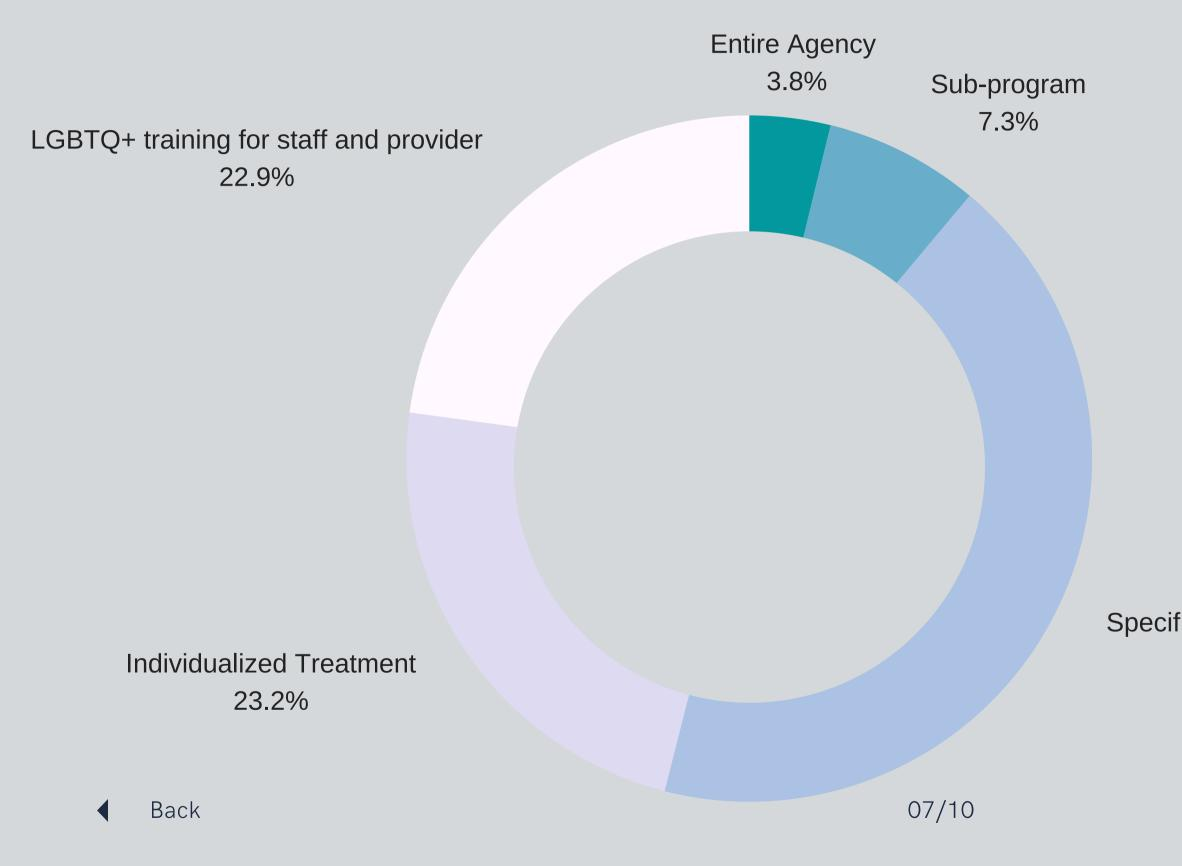
How Many GSM Services Actually Provided?

62 (7.3%) in 2007 vs. 315 (17.4%) in 2020









LGBTQ+ SPECIFIC SERVICE (N=315)

Specific GSM service 42.9%

Next






Offered In The Past or Plan To In The Future

6 agencies (1.3%) indicated that they have offered LGBTQ+ specific service in the past, or is planning to offer in the near future.

Do Not Discrminate

80 agencies (17.2%) responded to our inquiry that they do not discriminate against LGBTQ+ community.





Have/Had LGBTQ+ Clients

64 agencies (13.8%) shared that their providers have/had LGBTQ+ clients currently or in the past.





Takeaways

Increase in Availability


GSM-specific substance treatment programs are offered by more treatment agencies in 2020, than they were in 2007.

More Variety and More Tailored

Compare to 2007, there are more various services tailored for GSM populations. Notably, a new category of spcific service emgered: indiividualized treatment plan.

Still Huge Gap between Report and Reality

The majority (74.3%) of agency correspondent were either unable to describe any LGBTQ+ specific service, or indicated that they do not have such services.



09/10









Gabriella.ji@umontana.edu

Thank you!



10/10